

GOVERNOR

BRIAN SCHWEITZER

STATE OF MONTANA

Budget Highlights

Fiscal Years 2010-2011

Governor's Office of Budget and Program Planning



Financial Security and Montana Spending Ceilings

To provide Montanans with stability of government services during this time of national economic turbulence, Governor Schweitzer will *vigorously pursue* with the 2009 Legislature the following financial security proposal with two spending ceilings:

Financial Security

The Governor proposes the highest reserve in the state's history:

- \$250 million FY 2011 ending general fund balance plus
- Approximately \$30 million in contingency for fires

Montana Spending Ceilings

- **1. Spending Ceiling.** Limiting general fund spending to \$1.9 billion in FY 2011, which must cover:
 - Existing programs
 - Very limited new programs, unless fully compensated with new revenues
 - Tax reductions or new tax credits, unless fully offset with additional revenue measures or cuts in existing tax credits, deductions, or loopholes (The Governor separately addresses property tax mitigation consistent with his position of no statewide increase)
 - Any additional debt services requiring general fund support
- **2. One-Time-Only Spending.** "One-time-only" expenditures do not become part of the base in future budgets and do not imply permanent support. The Governor will apply the following principles regarding one-time-only general fund expenditures:
 - One-time-only funds, combined with ongoing general fund expenditures, must leave an unrestricted ending general fund balance of at least \$250 million on June 30, 2011; approximately \$30 million in additional monies will be set aside for fires.
 - Proposals for one-time-only money for the state's core mission of public health, public safety and education are clearly identified as one-time-only expenditures.
 - One-time-only appropriations for the state's core mission will not be used to increase operating budgets or directly expand services.

OFFICE OF THE GOVERNOR

STATE OF MONTANA

BRIAN SCHWEITZER GOVERNOR



PO Box 200801 Helena, Montana 59620-0801

January 1, 2009

To the People of Montana and The Honorable Members of the Sixty-first Legislature:

Montana state government plays a vital role in providing public services for safety, education and health to our nearly one million citizens. Montana is not immune to the economic challenges the nation is going through. We must be careful in our decisions going forward. My proposed budget provides a structurally balanced budget with essential services expected by Montanans and sets aside \$250 million in cash reserves in the bank readily available during these uncertain times.

We have so much to be thankful for. A state of grand beauty. A state unmatched for its outdoors, hunting, and fishing. And a state as perfect a place to raise a family and grow a business as any on earth.

My pledge to you remains to keep state government focused on service to citizens and taxpayers; make sure it lives within its means; work steadfastly to bring good-paying jobs to Montana; and develop our energy resources responsibly to lessen our dependence on foreign supplies; all while continuing to protect our air, water and land for future generations.

I look forward to working with the Sixty-first Legislature for the benefit of all Montanans.

Sincerely,

BRIAN SCHWEITZER

Governor

TELEPHONE: (406) 444-3111 FAX: (406) 444-4151

Table of Contents

Executive Summary	1
Governor's Fiscal Measures During a National Recession	1
Employment Security	1
Governor's Commitment to Economic Growth and Job Creation	1
Federal Stimulus and Montana's Readiness	2
Montana's Safety Net in Addition to Employment Security	2
Certain State Agency-wide Issues Pay Plan Vacancy Savings	3 3 3
Governor's Efforts with the Tribal Government in Montana	3
Comments on Recurring Budget Bills (HB 1 – 14)	4
Certain Mission Priorities by Department Section A Section B Section C Section D Section E	6 9 12 16 18
Fiscal Challenges Ahead for the 2011 Legislative Session	21
Revenue Overview	22
Balance Sheet	25
One-Time-Only Recommendations	26
HB 2 Detailed Agency Budgets	following page 26

This document can be accessed on the Internet at: www.mt.gov/budget/2011_budget/2011_budget.asp

Detailed recommendations for all of the 2011 Schweitzer Executive Budget can be accessed on the Internet at: www.mt.gov/budget/budgets/2011_budget/2011_budget.asp

Executive Summary

Governor's Fiscal Measures During a National Recession

Montana is not immune from the nation's severe recession. To lessen the likelihood that crucial services would be reduced during a special session, Governor Schweitzer proposes the following measures:

- A minimum ending fund balance for June 30 2011 of \$250 million The Balance Sheet on page 25 shows the OBPP projected ending fund balance of \$295 million.
- A Cap on Ongoing Spending and
- A Cap on One-Time Only Spending such that for both caps, preserve the \$250 million ending fund balance

The Governor has submitted a budget that is structurally balanced based on current revenue estimates from his Office of Budget and Program Planning (OBPP). Future revenue estimates may *either decrease* or *increase* projected available revenues in the 2010/2011 biennium. In either circumstance, the Schweitzer Administration will insist on maintaining an ending fund balance on June 30, 2011 of at least \$250 million.

Governor's Continued Commitment to Economic Growth and Job Creation

Notwithstanding the year-long national recession and the affect it is having on the Montana economy and anticipated state tax income, Montana continues to outperform most other states economically. Governor Schweitzer, working with and through the Governor's Office of Economic Development and the various state departments, continues to work tirelessly for a diversified economy and job creation.

The Governor's international efforts are producing results. The Governor's recent trip to Ireland cumulated with Irish-based Gaeliectric LLC announcing in December 2008 that it has opened an office in Great Falls to develop wind energy and storage. Other international companies recently announcing plans to do energy-related business in Montana include NatruEner of Spain, and Waigandshain of Germany.

Employment Security Efforts

Although Montana's current unemployment levels are less than the national average, the reality is that the national economic recession is impacting all sectors of the Montana economy. The Montana Department of Labor and Industry (DLI) assists the needs of unemployed and underemployed Montanans and, working with other state service agencies, has designed a one-stop rapid response to aid unemployed workers. The Department has refocused efforts of the 24 local Job Service Offices in the following ways:

 Assisting with temporary benefits, such as filing unemployment insurance claims and following up on benefit inquiries

- Coordinating Job Fairs at employers' request
- Providing unemployed workers temporary subsistence through federal grants
- Aiding workers in simple job searches as well as more focused case management for unemployed individuals to alleviate barriers to successful employment
- Assisting Job Service clients in preparing resumes and job applications, providing resources and testing services
- Managing training dollars for incumbent workers who need skills upgrades
- Coordinating information on eligibility for other programs
- Facilitating training and education with apprenticeship, tribal and community colleges, and colleges of technology, local Human Resource Development Councils, the Workforce Innovation in Regional Economic Development (WIRED) grant and community based organizations

Federal Stimulus and Montana's Readiness

Passage of a significant federal funding package to lessen the country's current economic downturn is expected. The Schweitzer Administration is prepared to take full advantage of any monies allocated by submitting ready-to-go projects for roads, bridges, water, sewer, restoration, and other infrastructure needs. State and local human resource development councils have identified over 14,000 low-income homes that could benefit from weatherization. The Governor's 20x10 state energy conservation proposal is also being implemented and federal monies here could free up state dollars to go elsewhere. Long-standing programs such as the state's Treasure State Endowment Programs already have project lists for consideration.

Bolstering domestic output would likely be a main goal of proposed federal action. The Schweitzer Administration is prepared to take full advantage in such areas as:

- Highway infrastructure
- Governor Schweitzer's '20 by 10' energy initiative
- Sewer, water, restoration, and other local infrastructure
- CHIP expansion
- Jobless benefit extensions and other employment buffering efforts

Montana's Safety Net in Addition to Employment Security

Montana has several programs that provide low-income families with assistance. These programs take on a special urgency during this national economic downswing. The following are short descriptions of these crucial programs:

Medicaid. The largest health care program in the nation, covering almost 60 million people, is also Montana's most significant public health program. The state receives over \$2 from federal sources for every state-dollar contributed. Services range from prenatal care to mental health services statewide.

CHIP. The Children's Health Insurance Program CHIP provides health care coverage for low to moderate income children and currently has over 14,000 enrolled. Citizen Initiative 155 passed by the voters in November significantly expands the state's program. Federal monies fund approximately 80% of the CHIP program and the incoming-Obama Administration has indicated that significant additional CHIP funding is a priority.

Energy Assistance. "Warm Hearts in Warm Homes" – the Governor's weatherization effort using state and federal monies weatherizes the house of low income families. To date over 1,500 homes have been weatherized in 125 communities. Over 14,000 houses have been identified for weatherization if the federal stimulus package authorizes such use.

Certain State Agency-wide Issues

Pay Plan. The budget includes funding for an increase in the state's contribution for employees toward the health insurance (state share). The state share is proposed to increase 8 ½ % (\$53 per month) in FY 2010 and 8% (\$54 per month) in FY 2011. State share increases are effective Jan 1, 2010 and January 1, 2011 for the state system and July 1, 2009 and July 1, 2010 for the university system. The budget also includes \$5.25 million from all funds for the biennium for a one-time only lump-sum payment of \$450 to employees earning \$45,000 or less. Part-time employees working at least 20 hours per week and earning \$21.635 per hour or less will receive a one-time-only \$225 lump sum payment. The budget does not include funding for any across-the-board increases in state employee base pay.

Vacancy Savings. The December 15th amendments to the executive budget increased the applied vacancy savings rate from 4% to 7%. There is 4% vacancy savings built into agency adjusted base budgets. This decision package includes the additional 3% vacancy savings and was applied globally but with some exceptions. Vacancy savings were not applied to agencies with less than 20.00 FTE, elected officials, university system faculty, or the Legislative Branch. The Montana Highway Patrol and Game Wardens in the Department of Fish, Wildlife and Parks are statutorily exempted from vacancy savings. In addition, direct care in the Department of Corrections and institutions in the Department of Public Health and Human Services were not assessed the additional 3% vacancy savings. The Judicial Branch has been assessed 2% vacancy savings.

Governor's Efforts with Tribal Governments in Montana

The Schweitzer Administration works with tribes in Montana on a government-to-government basis. The Governor's American Indian Nations Council (GAIN) Council, established in 2005, strives to assure productive and stable relationships between the state and tribal governments by (1) guiding and facilitating the Governor's policies with regard to state-tribal relations, and (2) directly overseeing state-tribal revenue sharing agreements and gaming negotiations. Governor Schweitzer's policy is to foster constructive, long-term, government-to-government partnerships, through which all the citizens of Montana are effectively served. This Governor has directed his Administration to work with tribes using the following general principles:

- Cooperation and collaboration
- Mutual understanding and respect
- Regular and early communication
- Accountability in addressing issues of mutual concern
- Preservation of the state-tribal relationship [i.e., government-to-government]

Comments on Recurring Budget Bills (HB 1 – 14)

Feed Bill (HB 1)

The feed bill provides funding for the Legislative Branch for the 2009 Legislative Session. Estimated funding required for the feed bill is \$8.1 million general fund. The 2011 Legislative Session funding is \$9 million general fund.

General Appropriations Act (HB 2)

HB 2 is the primary bill to enact the budget for Montana state government for the 2011 biennium.

Supplemental Bill (HB 3)

HB 3 contains appropriations for 5 agencies.

- 1. \$3 million to pay for the remainder of costs incurred for the FY 2008 fire season from the fire suppression state special revenue fund.
- 2. \$15,000 for the domestic violence program operated through the Montana Board of Crime Control, state special revenue.
- 3. \$20 million (split 87% to federal special revenue and 13% to state special revenue) for contractor payments and capital outlay in the Construction Program of the Montana Department of Transportation.
- 4. \$2.4 million general fund for brucellosis testing and vaccinations. The Department of Livestock would incur approximately \$2.4 million in costs to pay for personal services, equipment, operating and testing costs associated with regaining Class Free brucellosis status for the State of Montana and to sustain enhanced brucellosis surveillance and risk mitigation in the Greater Yellowstone Area. Also proposed is the authorization to roll forward the unexpended portion into FY 2010. The Brucellosis Herd Plan includes brucellosis blood testing of all eligible cattle located in the Greater Yellowstone Area with additional testing of cattle prior to movement from a high risk area to a low risk area or a change of ownership. In addition, the plan provides adult brucellosis vaccination of livestock in the high risk area surrounding Yellowstone National Park. In order for Montana to regain its brucellosis Class Free status, this additional testing of livestock and mitigation of the risk of transmission of brucellosis from wildlife must be implemented.
- 5. \$272,400 general fund for the Department of Justice Montana Highway Patrol to cover fuel cost overruns in FY 2009.

Budget Amendments (HB 4)

In accordance with 17-7-401, MCA, HB 4 presents appropriations normally approved by budget amendment for approval by the legislature.

Long Range Building Program (HB 5)

Requests for energy projects, deferred maintenance, and new space acquisition will be listed in Volume 3 of the budget book series and summarized in Section F of Volume 1. Projects for the 2011 biennium rely on \$22 million in transfers from the general fund. \$13 million of the \$22 million transfer will enable agencies to complete projects to meet the Governor's 20 x 10 initiative to reduce energy consumption of state government. For more details on 20 x 10 see Department of Environmental Quality pages 12-13.

Renewable Resource Grants (HB 6)

Grants that provide funding for projects that conserve, manage, develop or preserve renewable resources in Montana. Proposed projects for the 2011 biennium total \$8,521,578. More detail is in Volume 6 of the Executive Budget and summarized in Section F of Volume 1.

Reclamation and Development Grants (HB 7)

Projects that address the effects from mineral development on public resources and other crucial environmental state needs are reviewed. State special revenue needs for this program are \$5,812,865. The program and projects can be found in Volume 5 of the budget books.

Renewable Resource Loans (HB 8)

Loans are made only to private applicants who are credit worthy and able and willing to enter into a contract for a loan repayment.

Cultural and Aesthetic Grants Program (HB 9)

Projects that contribute to or improve the cultural development of a site, building or service request are included in HB 9. Recommended projects can be seen in detail in volume 7 of the budget books.

Long Range Information Technology (HB 10)

The items included in HB 10 are significant information technology (IT) projects for the state. There are eight systems and equipment proposals submitted for the 2011 biennium involving a transfer of \$6,866,178 in general fund plus \$94,251,745 in appropriations authority from other funds. Project descriptions can be found in section IT of Volume 1 of the budget books. Note that the general fund transfer is contingent on a general fund June 30, 2011 ending fund balance of \$300 million or greater.

Treasure State Endowment (HB 11)

Demand for improving drinking waters systems and wastewater and sewer system facilities is growing due both to federal mandates and population growth. Planning grants are proposed to increase to \$900,000 in the 2011 biennium to help the increasing list of communities needing assistance. A total of 65 applicants are on the list requesting funding. The complete list of projects can be found in Volume 4 of the budget books and a summary is shown in Section F of Volume 1.

HB 12

HB 12 is normally reserved for the State Building Energy Conservation program, but for the 2011 biennium, this program is included in HB 5.

Pay Plan (HB 13)

See description on page 3.

Bonding Bill (HB 14)

A \$21 million bond issue is recommended to purchase additional School Trust land. The bond payments are assumed to be \$0.4 million in FY 2010 and \$0.9 million in FY 2011 paid from the general fund. The additional land will allow for a long term increase in state trust land revenues for public schools.

Certain Mission Priorities by Department

The following items are brief summaries of certain issues or priorities. They are listed following the section A-E format found in the Governor's Executive Budget: General Government, Public Health, Natural Resources/Transportation, Law Enforcement/Corrections, and Education. Detailed agency budgets begin following page 26 and Volume 1 of the executive budget.

Section A. General Government

Department of Administration

Data Centers (Enterprise Systems Service Centers). The design process was completed in September of 2008. General contractor bids were received in late October and contracts were awarded by November 10, 2008. Construction completion is expected on approximately December 1, 2009 after which installation of IT equipment will begin. Occupancy of the Miles City ESSC (data center) is anticipated shortly thereafter.

Public Safety Radio (Interoperability Montana). Over \$30 million dollars in state, federal, and local funding is currently invested in the project. Funding from the 2007 Legislative Session (\$5 million dollars) was used in four categories: Infrastructure Improvement, Computerized Radio System Management, Microwave Equipment, and Subscriber Units. The executive budget includes a \$2 million one-time-only general fund appropriation to continue this investment.

Workers' Compensation Management Bureau. In response to experiencing premiums for worker compensation insurance rise from \$6.6 M in FY 2002 to \$17.4 M in FY 2007, the Schweitzer Administration recommended and the 2007 Legislature approved the Workers' Compensation Management Program (WCMP). The program is achieving success. Wage loss claims have been reduced by 6% in FY 2007 and 42% in FY 2008 for a total of 48% during the first two years. The program is also managing financial aspects of workers' compensation within state government. To date the program has saved \$12.4 million through reducing costs and negotiating financial arrangements. Premiums for FY 2009 are \$18.0 million (an average annual increase of 1.7% since the start of WCMP).

Old Fund Liability. Beginning in 2010, the Old Fund is projected to experience a negative cash flow. The executive budget provides for general fund statutory transfers to meet these liabilities.

Eliminate Consensus Council. On February 22, 2008, the Montana Consensus Council (MCC) voted to terminate the MCC's operations effective June 30, 2008. The executive budget zeroes out the budget for the MCC as is proposed in SB 24.

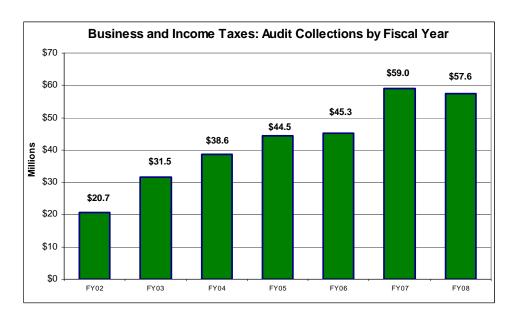
Workplace Accommodations for Disabled Employees – OTO. Title I of the Americans with Disabilities Act of 1990 (ADA) requires employers to provide reasonable accommodations to qualified individuals with disabilities who are employees or applicants for employment, unless doing so would cause undue hardship. This request provides \$50,000 one-time-only general fund for the biennium to assist state agencies in funding requests for reasonable accommodations.

Department of Commerce/Agriculture: Continue Economic Development Programs

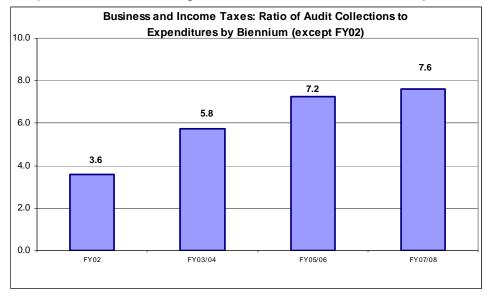
The executive recommends extending the statutory sunset on various Economic Development Programs in 15-38-108, MCA, however the amount supported is reduced by \$3 million and reallocated to the general fund. Such a measure is necessary to balance the state's budget. The programs will sunset on July 1, 2010. The programs are Growth through Agriculture, Cooperative Development Center, Research and Commercialization, Small Business Development Centers, Technology Innovation Partnership (formerly SBIR), Certified Regional Development Corporations, Montana Manufacturing Extension Center, and Export Trade.

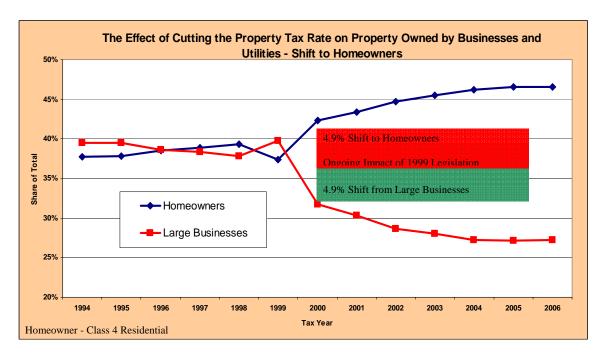
Department of Revenue

The Department of Revenue, in its continued effort to maximize fairness within the tax system, has achieved **significant** results in the area of equitable tax compliance. The first chart illustrates audit collections per fiscal year from FY 2002 through FY 2008. Over this time frame, audit collections have nearly tripled due to improvements using technology and staffing.



The second chart illustrates the overall rate of return in compliance as a result of appropriations from the 2005 and 2007 legislative session. For every \$1.00 spent on compliance activities in fiscal years 2007 and 2008, the department collected \$7.60 in tax revenues owed to the state. In fact, for every dollar the department spent in FY2008 above monies spent in FY 2002, the general fund account increased by \$18.37.





Property Reappraisal Mitigation. Assuring that property revaluations as required by the Montana Constitution do not disproportionately affect homeowners, small businesses, and farmers and ranchers, the Administration is committed to mitigating the impacts of the current property reappraisal cycle so **there is no increase in property taxes due to reappraisal measured on a statewide basis**. The Administration will pay keen attention to the share of property taxes paid by homeowners. As the line graph above illustrates, legislative policy decisions in 1999 shifted 4.9% of property taxes to homeowners. The

1999 policy shift has cost Montana homeowners an average of \$173 each year in higher property taxes. In fiscal year 2007 the actual shift was \$207 of additional property tax per homeowner. The Administration is dedicated to protecting Montana homeowners as a priority in any property tax legislation in 2009.

Department of Military Affairs

Expanding and Enhancing Statewide Veterans Services. The Schweitzer Administration recommends 3.00 FTE and operating funds totaling nearly \$122,000 to provide better service to treat post traumatic stress disorder (PTSD) and traumatic brain injury. PTSD has become the 'signature' wound of the War on Terror.

Helping at-risk Youth. The Montana National Guard Youth ChalleNGe Program helps at risk youth ages 16-18 who have dropped out of school to re-connect with education. In volunteering to attend Youth ChalleNGe, at risk youth have an opportunity to enhance their life skills and increase their educational levels and employment potential.

Department of Labor and Industry

Workers' Compensation/Workplace Safety. The Department of Labor and Industry is proposing various efforts to improve workplace safety, which will improve the workplace environment and bring down the cost of workers' compensation insurance. DLI has already seen success in this area by action that has resulted in a \$20 million reduction in workers' compensation rates per year. The goal is to reduce rates by as much as \$150 million per year by increasing workplace safety.

21st-Century Workforce Preparedness. Montana needs a workforce ready for the 21st Century workforce. Emerging technology, new job skills, and the demands of a changing economy, require Montana to quickly adapt its workforce to the needs of business and industry. Long standing ways to deliver training education are no longer enough. For example, citizens are demanding more access to distance learning to economize wherever they can. The Administration's budget proposal reflects a new, seamless approach adopted by the Department of Labor and Industry to identify gaps and more quickly respond to workforce demands by helping workers receive necessary services, training and education in a variety of circumstances.

Section B. Public Health and Human Services

Family Economic Security

Governor Schweitzer has identified family economic security as a major goal for his Administration and has created the Family Economic Security Council. This Council coordinates public and private efforts to increase economic security and well-being for low-income Montana families. Their efforts have included increasing access to financial literacy training, strategies to grow personal assets and training for higher wage jobs. Federal TANF money is currently being used to promote such security.

TANF. Montana operates its TANF (Temporary Assistance for Needy Families) program with the philosophy that low-income families can escape poverty through employment, quality child care and community support. DPHHS has strived to be flexible with this program. In addition to providing a modest benefit increase to families, funds will also be available for continued innovation. This includes support for safe "second chance homes" for at-risk teen mothers, a post-employment benefit to help with job retention, and support for the Family Economic Security initiative. Montana has carefully managed its TANF block grant and the program should be able to support the additional demands on it in these recessionary times.

Healthy Montana Kids. The voters of Montana overwhelming passed I-155, the Healthy Montana Kids Initiative. The purpose of the initiative is to provide all children in Montana under 250 % of the federal poverty rate with access to health care. The Governor's budget includes the state funding required should the federal matching funding in Medicaid and Children Health Insurance Program become available. When implemented, the historic approach mandated to create active partners within the provider community could help ensure no child goes without the health care they need.

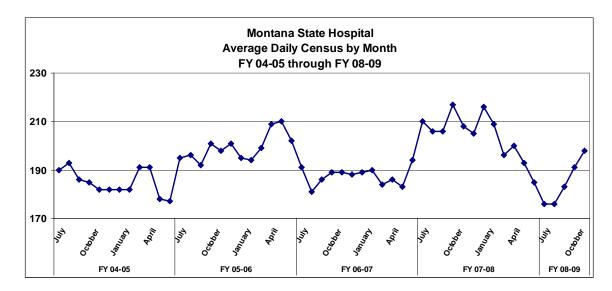
I-149 Related Programs. Big Sky RX is a state program designed to compliment the Medicare Part D prescription drug benefit. Big Sky RX helps pay the premium for Montanans at or below 200% of the federal poverty level. Enrollment in the Big Sky RX program rose by 2868 people over the biennium. (4206 people enrolled in June 2007. 7074 people enrolled in December of 2008.) People in the Big Sky RX program received up to \$33.11/month toward the cost of their premium. Enrollees were mostly senior citizens with income in excess of the Medicaid standards.

Mental Health Services. The Schweitzer Administration has focused on developing community based mental health services in order to support individuals with mental illness to remain in their home communities. This is based on the work of the President's New Freedom Commission which outlines the importance of consumer and family driven mental health care in the community.

- 72-hour presumptive eligibility for crisis services: This initiative provides payment for up to 72 hours of crisis stabilization services for uninsured adults in either hospital or community settings as well as statewide psychiatric consultation and support. Services have been offered to 1,000 people experiencing a
- Mental Health Drop-in Centers: This initiative provides funding for five drop-in centers in the state.
- Community Liaison Officers (CLOs): This initiative has put in place 5 half-time staff
 positions who have primary responsibility for providing re-integration support
 services to individuals who have been discharged from the Montana State Hospital,
 and to people who have received crisis stabilization services.
- Suicide Prevention Office. The office has completed the revision of the Montana Strategic Suicide Prevention Plan and established a statewide suicide hotline (1-800-273-TALK). The Prevention coordinator has placed SOS (Signs of Suicide) Kits in 99 middle and high schools across the state to provide tools for faculty, administrators, and students to identify and intervene with students who are at risk of self-harm.

Home and Community Based Services (HCBS) waiver: This waiver is another tool
used to support individuals in their home communities. This initiative provides funds
to add 20 slots to the 105 slots previously authorized. There have been a total of 90
individuals enrolled in the waiver; the current census is 78. This initiative provides
funds to add 20 slots to the 105 slots previously authorized.

Montana State Hospital and Goal 189. The Montana State Hospital provides in-patient psychiatric treatment for patients with severe mental health issues including the forensic population. Overcrowding has been a significant problem and DPHHS has put into place 'Goal 189' to decrease the number of patients. This initiative has resulted in 22 new group home beds in Helena, Great Falls, and Missoula to allow for discharged patients to transition into to the community. Additionally, AMDD has developed individual service agreements to enable 25 patients to be discharged. Service agreements include housing, medication costs, and/or living expenses.



Chemical Dependency Initiatives. Residential services for methamphetamine and other chemical dependency: This initiative resulted in the development of 7 residential settings across the state to provide 9-18 months of residential and other support services for persons with chemical addictions. All seven programs (Billings, Boulder, Great Falls, Miles City, Rocky Boy, Bozeman and Kalispell) are currently in operation and accepting residents. The most recent treatment home opened in Kalispell in early September 2008.

Children's Mental Health Services. The Schweitzer administration is strongly focused on maintaining children with serious emotional disturbances (SED) in their homes and limiting out of state placements. Currently the Children's Mental Health Bureau administers a SAMSHA grant that is focused on helping participating communities to develop local networks of children's mental health care that are consumer and family driven. This effort is geared toward mobilizing existing resources to assist children and families to access services locally whenever possible. This effort also partners with the Crow Nation and an independent parallel effort by the Blackfeet Nation to develop culturally competent models of children's care.

Disability Services. The Schweitzer Administration has achieved several accomplishments regarding disability services. A key goal is to enable individuals to keep connected to their communities within the context of family and community. Autism is a growing problem and the Department has made strides here as well. Focus continues on early intervention with children who experience developmental delays in order to support appropriate growth and development. Some of the achievements and plans in this area are presented below:

- Autism Group Home- Bozeman- In June 2008 a new group home was started to serve four individuals with autism. The home follows evidenced based Applied Behavior Analysis (ABA) treatment and is staffed by trained personnel who provide individualized services to the four individuals who reside there.
- 2) Early Intervention Autism Services- In January 2009 DPHHS expects to begin an early intervention waiver for 2-8 year old children with autism. Services will be provided in the child's home, by trained personnel, using the principles of Applied Behavioral Analysis (ABA). The program will last for 3 years and provide on average 20-25 hours of service per week. Evidence suggests that children with autism who receive intensive services improve greatly in areas of communication and social skills.
- 3) Early Intervention Part C funding- \$600,000 of additional funding was provided to increase funding for early intervention, Part C services. This is an entitled service for children ages 0-3 years and provides various therapies for children with speech, motor and other delays.

C. Natural Resources and Transportation

Department of Fish, Wildlife and Parks

Public Access. Public access is an important part of Montana's outdoor heritage for hunting, fishing, family camping, boating and quality of life. We have all seen the challenge faced by sportsmen and families who are seeing access being lost to wealthy out of state buyers who close off property to longstanding public use. This Administration has taken that challenge to heart and is committed to building a legacy of public access for Montanan's before opportunities are lost forever. With \$10 million appropriated last session to the Access Montana program, the department of Fish Wildlife and Parks has spent \$5.6 million on new fishing access sites and state parks to date. These funds were also leveraged to help expand opportunities for wildlife habitat and hunting. Other properties are under consideration.

An additional \$2 million has been identified in the Governor's budget this session as part of making sure Montana's resources are both protected and available for our children's generation before the opportunity to buy key acreage is lost.

Department of Environmental Quality

20x10 Initiative -- Improving Energy Efficiency. In November of 2007, Governor Schweitzer directed all state agencies to lead by example to reduce state government's use of electricity, natural gas and propane The goal adopted by state government is to

reduce facility-related energy use by 20 percent by the end of 2010. The initiative is good for the state budget, good for the environment, and good for national security.

Energy data is being collected to establish baseline facility energy use; building operations are being adjusted to conserve energy; agencies are making purchasing decisions that prioritize energy efficiency; and energy audits are being conducted on state-owned buildings. In addition to these efforts, investments are needed to upgrade existing facilities.

Governor Schweitzer proposes an OTO allocation of \$14.9 million to improve the energy efficiency of state facilities. These funds will be invested in buildings and then repaid through energy savings. The repaid funds will be re-invested for the upgrade of additional buildings into the future.

\$1.5 million of the general fund OTO will transfer in to a state special account for the State Buildings Energy Conservation Program. From this account, a HB 2 appropriation will be used to: contract with engineering firms to analyze the energy efficiency of state facilities; determine which projects are feasible; and track results of the projects. This HB 2 decision package is contingent on passage of sections of HB 5 that establish a revolving fund account used as a long-term funding mechanism for the state buildings energy conservation program.

Safe Drinking Water. In August Governor Schweitzer took significant steps to help ensure a clean, healthy drinking water supply for all citizens and visitors to the state, correcting a problem that has been growing for more than a decade. Last summer EPA issued a second assessment of Montana's drinking water program, which warned of the potential risks to public health and safety if DEQ failed to add resources to the program. The executive approved the addition of 6.00 modified FTE and those positions have been filled. The executive recommends making permanent the 6.00 FTE, and \$570,000 in FY 2010 and \$580,000 in FY 2011 in general funds to support them.

Department of Transportation

During the Schweitzer Administration contractors payments have set new records in 2006, 2007, and 2008 totaling over \$800 million in contractor payments made directly to contractors.

State Motor Pool. MDT following the direction from Governor Schweitzer and SB 449 has been replacing motor pool cars with more fuel efficient and safe vehicles to meet the needs of the agencies requesting cars. DOT is now very close to meeting the Governor's goal of having the state's entire vehicle fleet, with some exceptions for specialized vehicles, meet his 30 mpg standard.

Highway Safety. MDT's aggressive campaign over the last biennium to reduce highway fatalities is bearing results. Through December 15th of this year traffic fatalities are down 45 compared to this same time one year ago. Native American fatalities alone represent 18 of the 45 lives saved. Recently passed legislation on open containers of alcoholic beverages, graduated drivers license requirements, and stepped up law enforcement is playing a significant role in reducing traffic fatalities on Montana's roads. MDT recently

developed a Comprehensive Safety Plan that has received national awards and is being used by other states as a model.

Department of Livestock

Brucellosis Action Plan. Montana lost its Class Free status for brucellosis on September 3, 2008. If no additional cases of brucellosis in livestock are found, the state will be eligible to apply for Class Free status in May of 2009. To do so, the state must prove to USDA that no additional cases of brucellosis in cattle exist in the state. Montana's Brucellosis Action Plan will increase testing for the disease in the area where brucellosis in wildlife is known or suspected to exist. The plan and documentation of additional testing will serve as the foundation for application to regain the state's Class Free status.

The plan designates two areas in the state based on presence of brucellosis-positive wild elk, county boundaries, and other features such as roads and wildlife corridors. Interviews with wildlife biologists also helped guide area designations, particularly regarding the designation of Carbon County as belonging in Area 1 in the east, and the western boundary in Beaverhead County. Area 1 encloses the geography where brucellosis positive elk have been harvested, as well as an area where no brucellosis is known to exist, but more testing must be done to demonstrate this low risk. Area 2 is comprised of greater Montana outside of the higher-risk Area 1.

The Department of Livestock will incur \$2,375,784 in costs to pay for personal services, equipment, operating and testing costs associated with regaining Class Free brucellosis status for the State of Montana and to sustain enhanced brucellosis surveillance and risk mitigation in the Greater Yellowstone Area. A general fund appropriation is requested with the ability to roll forward the unexpended portion into FY 2010.

Department of Natural Resources and Conservation

Working Forests Initiative. A significant amount of Montana's timbered landscape is threatened by development in what has historically been a region valuable for the production of timber products and public access for hunting, recreational access, and fish and wildlife habitat. Governor Schweitzer proposes a joint effort of non-profit, federal, and state entities for acquiring acreage for sale by Plum Creek Timber Company.

The State would acquire and manage up to 110,000 acres, and through a combination of land banking, settlement, and bonding funds, to preserve significant acreage for timber industry sustainability and recreational opportunities for Montanans in perpetuity. Additionally, wildland fire liability for State and local jurisdictions would be reduced.

One part of the funding package requires legislative approval: HB 14 would authorize the Board of Examiners, at the request of the Board of Land Commissioners, to issue general obligation bonds in an amount not to exceed \$21 million for the acquisition of state sovereign lands. The bond payments are assumed to be \$423,000 in FY 2010 and \$853,000 in FY 2011, paid from the general fund. These lands would be managed to provide revenue for public school maintenance and infrastructure improvements, and also improve public access and recreational opportunities on state lands, harvest forest

products, improve forest health and terrestrially sequester carbon resources. Lands would be managed under existing statutory authorities described in Title 77.

Forest Fires. HB 3, passed in the September 2007 Special Session, created fire suppression state special revenue account. The fund received an initial one-time transfer of \$40 million from the general fund. The fund is scheduled to sunset June 30, 2008, and the balance in the fund scheduled to revert to the general fund. The Executive Budget will include proposed legislation to remove the sunset on the fire suppression fund and reappropriate the unexpended balance in the fund, which is estimated to be approximately \$30 million.

Water Rights. As part of its cost-share for the Ft. Belknap-Montana Water Compact, the State of Montana has agreed to provide the funds to construct a storage reservoir on Peoples Creek, which flows onto the reservation. This allows the upstream water users to continue to utilize their water rights while providing continued water delivery to the Tribes. The estimated cost is \$5 million. An initial appropriation of \$1 million general fund in the 2011 biennium would be deposited into the People's Creek minimum flow account created in 85-20-1007, MCA. As part of its cost-share for the Montana-Blackfeet Water Compact, to be brought before the 2009 Legislature for ratification, the State of Montana has agreed to provide a total of \$20 million towards the construction of an \$87 million repair and enlargement project at Four Horns Reservoir on the reservation. This project will provide a reliable supply of water for the existing Blackfeet Irrigation Project, while also delivering additional water to water users on Birch Creek to the south, thus protecting the 80,000 acre irrigation project managed by the Pondera Canal and Reservoir Company. \$4 million general fund is requested in the 2011 biennium to be deposited in the Blackfeet Tribe water rights compact infrastructure account created in 85-20-1505, MCA.

Department of Agriculture

State Grain Lab. The Montana State Grain Laboratory is the only licensed USDA Federal Grain Inspection Service (FGIS) grain laboratory in the state. The lab's function is to satisfy provisions of state and federal law that entitle all buyers and sellers of grain to an objective and accurate official grade, protein analysis and other qualitative testing of grain delivered to a warehouse or grain merchandiser. The department is requesting \$125,000 each year of the biennium from the general fund to ensure the viability of the lab into the future. A 2008 Legislative Performance Audit (#07P-10) of the State Grain Lab determined that it has limited ability to control its primary revenue stream from samples inspected, and that it is an important asset to Montana. The audit recommended that the department seek additional or alternative funding sources to maintain the grain lab's viability.

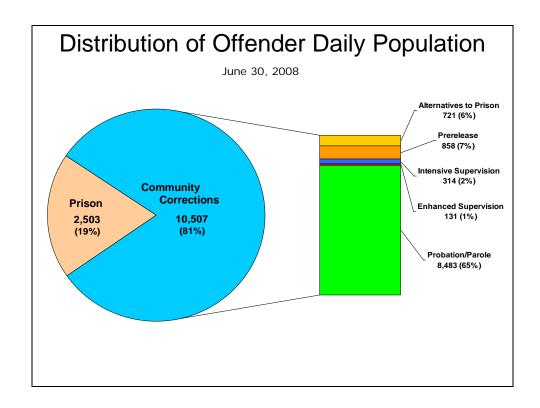
Invasive species. Knapweed and leafy spurge invasions of past years have inflicted untold costs on Montana, and the state now faces new threats of harmful aquatic nuisance species from other regions. Eurasian water milfoil was recently discovered in Noxon Reservoir, and zebra and quagga mussels have now moved to western US waters. Introduction into Flathead, Fort Peck, Canyon Ferry, or any other Montana water body could prove catastrophic. Transported on un-cleaned vessels and vehicles, these organisms multiply rapidly, clog irrigation and intake pipes, and render them unusable. Once introduced, invasive species are nearly impossible to eradicate or effectively control, and resulting ecosystem and environmental degradation negatively affect agriculture,

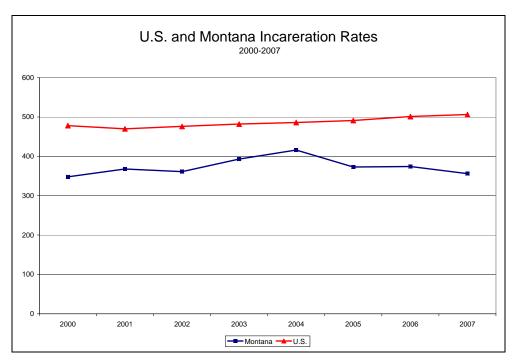
recreation, tourism, water resource infrastructures, natural resources, aquatic and terrestrial wildlife and organisms. Legislation will be introduced to create a comprehensive Invasive Species Act which coordinates local, state, tribal and federal invasive species efforts through an invasive species strategic plan. This plan will identify and prioritize threats and determine appropriate plans of actions for public awareness, education, prevention, detection, emergency response, management and control, and restoration.

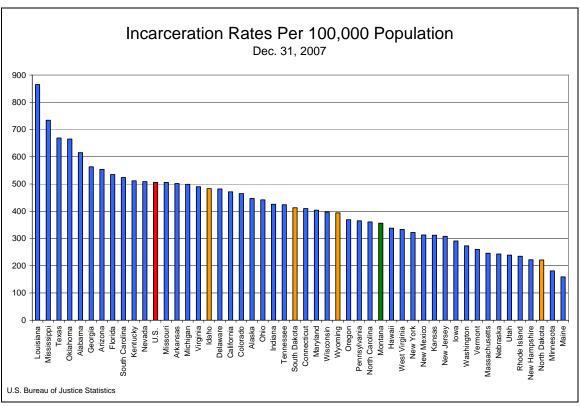
Section D. Judicial Branch, Law Enforcement, and Corrections

Department of Corrections

The Department of Corrections believes that using programs which are least costly to Montana taxpayers and most effective in preparing offenders for returning to law-abiding, productive lives is the most beneficial for all of society. Therefore, the department is committed to continue its practice of maintaining 80 percent of all offenders in community-based programs instead of prisons, while ensuring public safety is protected by using prison for offenders who pose the greatest risk.







Section E. Education

The Governor believes that education is for life. Beginning with a strong foundation in the early years through adulthood, the state's public education system is essential to creating a strong citizenry and building a ready workforce. The Schweitzer Administration has a kindergarten-college-and beyond philosophy to link K-12, Higher Education, labor, and economic development. The goal is to provide a seamless education system in Montana so that students are ready for college and work. Examples for the past two years have resulted in the adoption of dual enrollment policies that help Montana students attend college classes while in high school; coordinating data systems in K-12 and Montana University System; and encouraging more distance learning classes provided by the MT Green Campus, a virtual gateway to the MUS.

K-12 Education

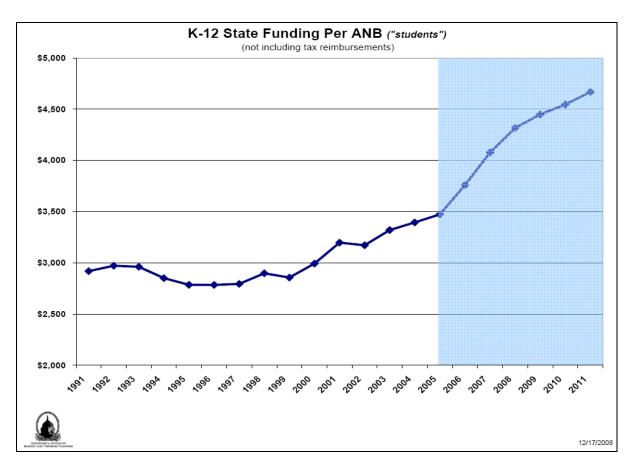
A strong public education is an ongoing priority. In November, Judge Sherlock recognized that for the past four years the State of Montana has deliberately prioritized school funding and rectified problems identified by the courts. The court acknowledged the separate roles played by the three branches of government in fulfilling its constitutional mandate of quality education for all Montana students.

To continue the state's investment in our K-12 students, the Governor's proposed budget provides resources as defined by the educationally relevant factors:

- Increases the basic and per-ANB entitlements by 3% each year
- Increases special education funds by 3% each year
- Fully funds the quality educator loan forgiveness program passed in the 2007 session to target hard-to-recruit positions due to geographic or subject area. With 100 new teachers in the pipeline each year, by the end of the 2011 biennium 400 teachers will be receiving assistance
- Fully fund state guaranteed tax base aid for school bond costs

New Quality School Facility Program. To help schools address facility deficiencies and improve technology access in support of the Legislature's quality education definition, the Schweitzer administration proposes a new school facility modeled after the successful Treasure State Endowment Programs. This new program builds upon the work of the 2005 Special Session's Facility Inventory Study and the School Facility Improvement Account set-aside established in the 2007 session. Funding sources would be a variety of state lands resources and be administered by the Department of Commerce with priorities for awarding grants to be based on facility conditions, education relevancy and ability to pay.

Healthy Children are Better Students. Studies have shown a relationship between uninsured children and poor performance in the classroom. The referendum passed by the people of Montana to support more children receiving CHIP benefits can be expected to have a direct impact on their health and well-being and student learning outcomes.



Higher Education

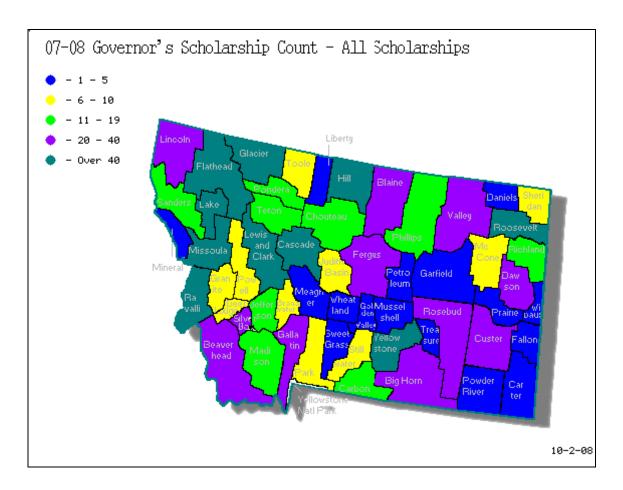
There is a need to continue development of a coordinated education system in Montana. In the 2007 legislative session, the Governor's budget substantially increased the Montana University System (MUS) with \$50 million in base funding, and significant additional funding to community colleges and tribal colleges. While recommended funding increases for the 2009 Legislature are much more modest due to budget constraints, nevertheless, the Administration believes that a more coordinated approach with K-12, higher education and the business community and smart use of technology can help more Montanans to go to college. Meeting the demands of a 21st-century student means flexible schedules and greater access to courses that reach students across Montana with distance learning.

The Administration looks to the MUS to continue to maximize the use of state resources to increase the efficiency and effectiveness of finance and academic systems, such as transferability of credits, distance learning and aligning resources system-wide.

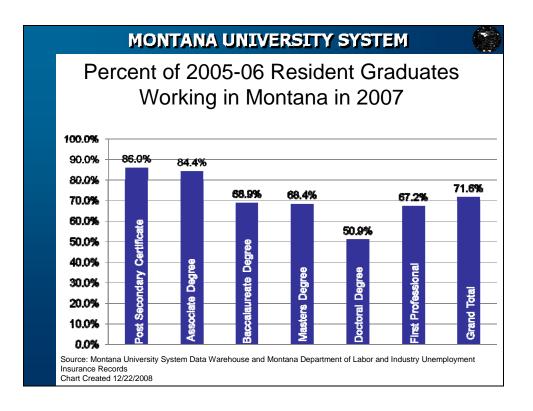
Distance Learning and Transferability of Credits- Successes.

- Nearly 500 courses and more than 50 on-line degree and certificate programs are offered on-line
- 6,609 students enrolled in at least one distance learning course, representing a 14% increase over Fall 2007
- Twelve of the most commonly transferred disciplines have been "common course numbered" so that 1705 "courses names" were reduced to 1109 common courses for ease of transfer

Governor's "Best and Brightest" Scholarship Program. Established in 2005, the program provides financial aid to recent high school graduates and to non-traditional students seeking a first-degree to attend a two-year college for high demand/high wage field of study. The chart below shows the distribution of these scholarships.



Montana Graduates Working in Montana. The chart on page 21 shows that a significant majority of graduates of the Montana University System remain employed in Montana, especially those receiving certificates or degrees from two-year community or technical colleges.



Montana State Library. Improving public access to the states collection of more than 52,000 items is a priority of the Montana State Library (MSL) by entering into the 21st century by moving to digitize the entire legacy print collection of state agency publications dating back to the 1870's. In addition to preserving the collection forever and eliminating the risk of theft or damage, the digitization project will significantly increase public access to this one-of-a-kind collection by making it available via the Internet anytime and from anywhere.

Fiscal Challenges Ahead for the 2011 Legislative Session

The following list, while not exhaustive, are issues that may put significant pressure on the State's fiscal situation in the 2011 legislative session.

Public Retirement Funds
Old Fund Liability
Libby-Asbestos Law Suit
Wildfire and Red Tree
Cigarette Tax-Dependent Programs
Rising Health Care Costs
Water issues

Revenue Overview

Current Forecast levels Revenue

Although Montana is anticipated to be impacted less by the recession than in most other states, Montana's state revenues are expected to decline from FY 2008 levels over the next 12-24 months. FY 2008 revenue levels were \$1.954 billion. Revenues are anticipated to bottom in FY 2010 at \$1.816 billion and partially recover in FY 2011 to \$1.895 billion. These revised estimates are lower than the estimates contained in the November 15th budget by \$114 million over the three year period.

From November 15 to the present, more negative economic indicators have appeared in the economic data. Unemployment has risen in the national economy and to lesser a degree, in Montana. In addition, oil and other commodity prices continue to fall. These economic indicators have led the Governor to reduce his executive budget request from the November 15 submission.

The differences between the Governor's November 15th revenue estimates and the HJR2 revenues were minor. In order to provide the least confusion for the public and the Legislature, this revised budget uses HJR 2 revenue estimates as the starting point for the changes proposed.

In this revised budget, as provided in 17-7-112 (8), MCA, revenues from three general fund sources of revenue have been reduced: Individual Income Tax, Oil and Natural Gas Tax, and U.S. Mineral Royalties. Other major tax sources, especially Corporation Tax, were reviewed for possible revision downward, but a material change was not found in these sources. A summary of these changes is provided below:

Revenue Estimates (\$ millions)								
	2009	2010	2011					
November 15 OBPP	\$1,917.46	\$1,862.06	\$1,952.09					
November 17 HJR2 Change to HJR2	1,915.65 (\$1.81)	1,873.59 \$11.53	1,941.53 (\$10.56)					
December 15 Changes	(ψ1.01)	ψ11.00	(ψ10.30)					
Individual Income	(\$3.35)	(\$37.53)	(\$53.73)					
Oil & Natural Gas	(\$8.82)	(\$14.65)	\$8.33					
U.S. Mineral Royalties	\$2.14	(\$4.95)	(\$1.21)					
Total Change	(\$11.83)	(\$45.61)	(\$57.18)					
December 15 OBPP	\$1,905.62	\$1,816.45	\$1,894.91					

In total, the Governor's recommended three year revenue estimates are lowered by \$114 million from HJR2.

Revenue Adjustments

Individual Income Tax

Revenue estimates for Individual Income Tax were revised downward based on the Global Insight (GI) December national forecast. While growth rates for nearly all income streams were negatively impacted, of particular importance were the changes to wages and salaries and capital gains.

The wages and salaries model depends on wage disbursements figures from the Global Insight Montana quarterly forecast; since the next Montana forecast is not due until the end of January, this update used Montana October data, adjusted by the rate of change in national disbursements over the October to December time period. Using the revised data, growth in wages and salaries dropped by 1.75%, 1.26%, and 0.60% in calendar years 2009, 2010 and 2011, respectively.

The new Global Insight forecast indicated reductions in revenues from capital gains by a small amount. However, communications with revenue forecasters from other states revealed that many states are not relying on the Global Insight data, but are using the growth rates of the 2000 recession. A similar choice was made here, but with a caveat: Montana capital gains in 2001-2002 were strongly impacted by state-specific circumstances; it is assumed that half of the decrease in capital gains corresponded to the national economic downturn. With this assumption, capital gains growth declined by 9.46% and 12.89% in calendar years 2009 and 2010.

Oil & Natural Gas Taxes

The general fund revenue for the 2011 biennium has been revised based on changes in Global Insight's projections of oil and natural gas prices. The total revenue to the general fund for FY 2010 and FY 2011 was \$220.34 million, and this estimate has been revised to \$198.91 million, a difference of \$21.43 million. This downward revision was caused by changes in the estimates for the price of oil and gas. The table below shows the original and revised estimates for oil and natural gas received by producers in Montana for FY 2009 through FY 2011.

Oil and Natural Gas Price Assumptions FY 2009 Through FY 2011									
	Oil (\$ per BBL) Natural Gas (\$ per MCF)								
Fiscal Year	Original	Revised	Difference	Original	Revised	Difference			
F 2009 F 2010 F 2011	\$65.70 \$49.96 \$66.05	\$59.77 \$43.35 \$61.29	\$5.93 \$6.61 \$4.76	\$5.98 \$6.37 \$6.99	\$5.47 \$5.50 \$6.52	\$0.51 \$0.87 \$0.47			

U.S. Mineral Royalties Tax

Similar to oil and gas revenue, revenue to the general fund from U.S. mineral royalties has also been revised downward due mainly to changes in prices. The original estimated revenue from U.S. mineral royalty to the general fund for FY 2010 and FY 2011 was \$60.02 million. The revised estimate is \$56.83 million for FY 2010 and FY 2011, a decrease of \$3.19 million over the two year period.

2011 Biennium General Fund Balance Governor's Budget - Yellow Book								
	Actual FY 2008	Projected FY 2009	Projected FY 2010	Projected FY 2011				
Balance	\$545.863	\$437.678	\$366.840	\$300.694				
Adjustments	3.595	(4.240)	-	-				
Adjusted Balance	\$549.458	\$433.437	\$366.840	\$300.694				
Revenue								
HJR 2 Revenue - OBPP adjusted 12/15	\$1,953.519	\$1,915.650	\$1,873.585	\$1,941.532				
OBPP recommended reduction to HJR2		(10.027)	(57.140)	(46.621)				
Recommended revenue bills								
Property Tax Mitigation estimate included in HJR	2							
Department of Revenue HB 10			(0.540)	3.500				
Department of Administration 911 bill		(22.045)	(0.540)	(0.540)				
Remove Sunset on Fire Suppression Account HB 5 revenue impact		(32.915)	- 0.562	0.562				
Prior year revenue	\$3.609		0.502	0.302				
Revenue Total	•	\$1,872.708	\$1,816.467	\$1,898.433				
Available Funds	\$2,506.586		\$2,183.307	\$2,199.127				
Disbursements								
Ongoing Appropriations								
General Appropriations Act	\$1,508.966	\$1,640.445	\$1,649.967	\$1,690.804				
Statutory Appropriations* includes new bonding bill	168.448	163.655	179.769	182.042				
Non-budgeted Transfers	15.458	8.452	8.679	9.468				
Other House or Senate Bill	0.148	0.151	-	-				
Language Appropriations	0.314	0.700	-	-				
Feed Bill Appropriations	1.262	6.932	1.215	7.515				
HB 13 - Pay Plan - includes tentative agreement	-	_	3.234	8.349				
Anticipated Reversions	- (0.00.1)	(42.360)	(4.750)	(5.000)				
Prior Year	(0.224)	- - 64 777 07F	- #4 020 444	- - \$4,000,477				
Subtotal Ongoing	\$1,694.373	\$1,777.975	\$1,838.114	\$1,893.177				
One-time appropriations General Appropriations Act	\$44.739	\$45.858	\$11.358	\$3.936				
Statutory Appropriations	95.783	ψ43.636 -	ψ11.556 -	0.215				
Non-budgeted Transfers	152.364	97.973	_	-				
Other House or Senate Bill	51.228	11.836	5.000	-				
Carryfoward	0.455	0.596	-	-				
Language	29.966	0.034	-	-				
Recommended expenditure bills								
Supplemental		2.648	-	-				
HB 5 - Long Range Building and 20 x 10		-	15.000	7.057				
HB 11 - TSEP Regional Water		-	-	-				
HB 13 - Pay Plan - includes tentative agreement		2.386	7.140	-				
HB 10 - Information Technology Infrastructure Subtotal OTO	\$374.535	<u>-</u> \$161.331	6.000 \$44.498	\$11.208				
Disbursement Total (OTO and ongoing)	\$2,068.908	\$1,939.305	\$1,882.613	\$1,904.386				
Ending Fund Balance	\$437.678	\$366.840	\$300.694	\$294.742				
Projected Structual Balance - HJR2 Revenue estimate	\$262.755	\$94.733	(\$21.647)	\$5.256				
Annual growth in ongoing expenditures from \$1.8 bill	on budgeted i	or FY 2009	2.1%	3.0%				

BILL	Agency for Summary	Description	Biennium
HB0005	Long Range Building	Governor's 20 x 10 Initiative	13,360,00
HB0005	Long Range Building	Long Range Building	5,200,00
HB0013	Governor's Office	Pay Plan Contingency and Training	4,075,00
Other Hous	se Dept. of Natural Resources/Conservation	Blackfeet Water Rights Compact	4,000,00
HB0002	Department of Commerce	NP5190 BRD New Worker Training	3,753,25
HB0010	Department of Administration	ESSC Moving Expenses and Equipment	3,500,00
HB0013	Governor's Office	Governor's Pay Plan	2,942,01
HB0002	Department of Corrections	PL402 License Plate Renewal	2,886,30
HB0002	Department of Administration	NP6109 High Performance Computing Operations	2,000,00
HB0005	Fish, Wildlife, and Parks	Access Montana - Park Acquisition	2,000,00
HB0010	Department of Administration	Inter-Operability State Match	2,000,00
HB0002	Department of Commerce	NP5191 BRD Tribal Economic Development	1,596,99
Other Hous	se Dept. of Natural Resources/Conservation	Fort Belknap Water Rights Compact	1,000,00
HB0002	Public Health and Human Services	NP90600 Health Information Technology	750,00
HB0002	Department of Agriculture	NP3005 Invasive Species Advisory Council	667,00
HB0002	Department of Commerce	NP5192 EPDD Energy Division	660,00
HB0002	Department of Justice	NP1814 Continue Meth Watch Program	500,00
HB0010	Public Health and Human Services	Medicaid IT System and Planning for Child Support	500,00
HB0002	Department of Justice	PL1208 License Plate Reissue	321,25
HB0002	Department of Commerce	NP6103 Montana Main Steet Program	250,00
Statutory	Department of Administration	PL109 Debt Service Costs - Arbitrage	215,00
HB0002	Department of Commerce	NP6104 Made in Montana Program	200,00
	All	Various less than \$200,000	1,709,38
Grand To	otal		54,086,18

Section Agency Program OTO DP Name Fund Type FY 2010 A - General Government 268,182,149 Commissioner of Political Practices 533,198 ADMINISTRATION 533,198 Ongoing 471,198 Adjusted Base General Fund 446,367 NP5 - IT Application Maintenance and Enhancement General Fund 20,000 NP6 - Fixed Cost Workers Comp Management Pgm Allocation 151 General Fund 151 PL1 - Increases in Web/IT, Telephone, and Travel 4,680 OTO 62,000	FY 2011 263,129,552 523,027 523,027 464,027 439,216 439,216 20,000 20,000
A - General Government 268,182,149	523,027 523,027 464,027 439,216 439,216 20,000 20,000
Commissioner of Political Practices 533,198 ADMINISTRATION 533,198 Ongoing 471,198 Adjusted Base 446,367 NP5 - IT Application Maintenance and Enhancement 20,000 General Fund 20,000 NP6 - Fixed Cost Workers Comp Management Pgm Allocation 151 General Fund 151 PL1 - Increases in Web/IT, Telephone, and Travel 4,680 General Fund 4,680	523,027 523,027 464,027 439,216 439,216 20,000 20,000
ADMINISTRATION 533,198	523,027 464,027 439,216 439,216 20,000 20,000
Ongoing 471,198 Adjusted Base 446,367 General Fund 446,367 NP5 - IT Application Maintenance and Enhancement 20,000 General Fund 20,000 NP6 - Fixed Cost Workers Comp Management Pgm Allocation 151 General Fund 151 PL1 - Increases in Web/IT, Telephone, and Travel 4,680 General Fund 4,680	464,027 439,216 439,216 20,000 20,000
Adjusted Base 446,367 General Fund 446,367 NP5 - IT Application Maintenance and Enhancement 20,000 General Fund 20,000 NP6 - Fixed Cost Workers Comp Management Pgm Allocation 151 General Fund 151 PL1 - Increases in Web/IT, Telephone, and Travel 4,680 General Fund 4,680	439,216 439,216 20,000 20,000 131
NP5 - IT Application Maintenance and Enhancement Ceneral Fund Q,000 General Fund 20,000 NP6 - Fixed Cost Workers Comp Management Pgm Allocation General Fund 151 PL1 - Increases in Web/IT, Telephone, and Travel General Fund 4,680 General Fund 4,680	439,216 20,000 20,000 131
NP5 - IT Application Maintenance and Enhancement General Fund 20,000 NP6 - Fixed Cost Workers Comp Management Pgm Allocation General Fund 151 PL1 - Increases in Web/IT, Telephone, and Travel General Fund General Fund 4,680	20,000 20,000 131
NP5 - IT Application Maintenance and Enhancement General Fund 20,000 NP6 - Fixed Cost Workers Comp Management Pgm Allocation General Fund 151 PL1 - Increases in Web/IT, Telephone, and Travel General Fund General Fund 4,680	20,000 20,000 131
NP6 - Fixed Cost Workers Comp Management Pgm Allocation 151	20,000
NP6 - Fixed Cost Workers Comp Management Pgm Allocation 151	20,000
NP6 - Fixed Cost Workers Comp Management Pgm Allocation General Fund 151 PL1 - Increases in Web/IT, Telephone, and Travel General Fund 4,680 General Fund 4,680	131
General Fund 151 PL1 - Increases in Web/IT, Telephone, and Travel 4,680 General Fund 4,680	
General Fund 151 PL1 - Increases in Web/IT, Telephone, and Travel 4,680 General Fund 4,680	
PL1 - Increases in Web/IT, Telephone, and Travel 4,680 General Fund 4,680	131
PL1 - Increases in Web/IT, Telephone, and Travel 4,680 General Fund 4,680	101
General Fund 4,680	
General Fund 4,680	4.000
<u> </u>	4,680
OTO 62.000	4,680
OTO 62.000	
	59,000
NP2 - Additional Legal Costs Funding - OTO 59,000	59,000
General Fund 59,000	59,000
NP4 - Building Security Update- OTO 3,000	0
General Fund 3,000	0
G. 1.0.1 a. 1.	· ·
Consumer Course	1.762.560
Consumer Counsel 1,751,585	1,762,560
ADMINISTRATION PROGRAM 1,751,585	1,762,560
Ongoing 1,751,585	1,762,560
Adjusted Base 1,463,616	1,464,550
State Special Fund 1,463,616	1,464,550
NP6101 - Fixed Cost Workers Comp Management Program 165	143
State Special Fund 165	143
	-
PL1 - Present Law Base Adjustment 287,804	297,867
State Special Fund 287,804	297,867
Department of Administration 24,152,067	21,987,155
ARCHITECTURE & ENGINEERING DIVISION 1,946,054	1,954,747
	1,954,747
Adjusted Base 1,988,910	1,997,314
State Special Fund 1,988,910	1,997,314
NP6101 - Fixed Cost Work Comp Mgmt Pgm Allocation 529	458
State Special Fund 529	458
State Special Fullu 529	430
NP8101 - Increasing 4% Vacancy Savings to 7% (39,579)	(39,698)
State Special Fund (39,579)	(39,698)
	· , , ,
PL106 - Allocate department indirect/admin costs (3,550)	(3,033)
State Special Fund (3,550)	(3,033)
PL7101 - Fuel Inflation Reduction (256)	(294)
	(294)
State Special Fund (256)	(234)
State Special Fund (256)	0.400.477
	3,429,177
BANKING AND FINANCIAL DIVISION 3,452,649	
	3,429,177
BANKING AND FINANCIAL DIVISION 3,452,649	3,429,177 3,481,660
BANKING AND FINANCIAL DIVISION 3,452,649 Ongoing 3,452,649 Adjusted Base 3,476,076	3,481,660
BANKING AND FINANCIAL DIVISION 3,452,649 Ongoing 3,452,649	-, -,
BANKING AND FINANCIAL DIVISION 3,452,649 Ongoing 3,452,649 Adjusted Base 3,476,076 State Special Fund 3,476,076	3,481,660 3,481,660
BANKING AND FINANCIAL DIVISION 3,452,649 Ongoing 3,452,649 Adjusted Base 3,476,076 State Special Fund 3,476,076 NP6101 - Fixed Cost Work Comp Mgmt Pgm Allocation 1,182	3,481,660 3,481,660 1,050
BANKING AND FINANCIAL DIVISION 3,452,649 Ongoing 3,452,649 Adjusted Base 3,476,076 State Special Fund 3,476,076	3,481,660 3,481,660
BANKING AND FINANCIAL DIVISION 3,452,649 Ongoing 3,452,649 Adjusted Base 3,476,076 State Special Fund 3,476,076 NP6101 - Fixed Cost Work Comp Mgmt Pgm Allocation 1,182	3,481,660 3,481,660 1,050
BANKING AND FINANCIAL DIVISION 3,452,649 Ongoing 3,452,649 Adjusted Base 3,476,076 State Special Fund 3,476,076 NP6101 - Fixed Cost Work Comp Mgmt Pgm Allocation 1,182 State Special Fund 1,182	3,481,660 3,481,660 1,050 1,050
BANKING AND FINANCIAL DIVISION 3,452,649 Ongoing 3,452,649 Adjusted Base 3,476,076 State Special Fund 3,476,076 NP6101 - Fixed Cost Work Comp Mgmt Pgm Allocation 1,182 State Special Fund 1,182 NP8101 - Increasing 4% Vacancy Savings to 7% (85,679)	3,481,660 3,481,660 1,050 1,050 (85,944)
BANKING AND FINANCIAL DIVISION 3,452,649 Ongoing 3,452,649 Adjusted Base 3,476,076 State Special Fund 3,476,076 NP6101 - Fixed Cost Work Comp Mgmt Pgm Allocation 1,182 State Special Fund 1,182	3,481,660 3,481,660 1,050 1,050
BANKING AND FINANCIAL DIVISION 3,452,649 Ongoing 3,452,649 Adjusted Base State Special Fund 3,476,076 NP6101 - Fixed Cost Work Comp Mgmt Pgm Allocation 1,182 State Special Fund 1,182 NP8101 - Increasing 4% Vacancy Savings to 7% (85,679) State Special Fund (85,679)	3,481,660 3,481,660 1,050 1,050 (85,944) (85,944)
BANKING AND FINANCIAL DIVISION 3,452,649 Ongoing 3,476,076 Adjusted Base State Special Fund 3,476,076 NP6101 - Fixed Cost Work Comp Mgmt Pgm Allocation 1,182 State Special Fund 1,182 NP8101 - Increasing 4% Vacancy Savings to 7% (85,679)	3,481,660 3,481,660 1,050 1,050 (85,944)
BANKING AND FINANCIAL DIVISION 3,452,649 Ongoing 3,452,649 Adjusted Base State Special Fund 3,476,076 NP6101 - Fixed Cost Work Comp Mgmt Pgm Allocation 1,182 State Special Fund 1,182 NP8101 - Increasing 4% Vacancy Savings to 7% (85,679) State Special Fund (85,679)	3,481,660 3,481,660 1,050 1,050 (85,944) (85,944)
BANKING AND FINANCIAL DIVISION 3,452,649 Ongoing 3,452,649 Adjusted Base State Special Fund 3,476,076 NP6101 - Fixed Cost Work Comp Mgmt Pgm Allocation 1,182 State Special Fund 1,182 NP8101 - Increasing 4% Vacancy Savings to 7% (85,679) State Special Fund (85,679) PL106 - Allocate department indirect/admin costs 24,947	3,481,660 3,481,660 1,050 1,050 (85,944) (85,944)
NP8101 - Increasing 4% Vacancy Savings to 7% State Special Fund St	3,481,660 3,481,660 1,050 1,050 (85,944) (85,944) 26,614 26,614
NP6101 - Fixed Cost Work Comp Mgmt Pgm Allocation State Special Fund State Special Fund 1,182	3,481,660 3,481,660 1,050 1,050 (85,944) (85,944) 26,614 26,614 6,000
NP6101 - Fixed Cost Work Comp Mgmt Pgm Allocation State Special Fund State Special Fund	3,481,660 3,481,660 1,050 1,050 (85,944) (85,944) 26,614 26,614
NP6101 - Fixed Cost Work Comp Mgmt Pgm Allocation State Special Fund State Special Fund 1,182	3,481,660 3,481,660 1,050 1,050 (85,944) (85,944) 26,614 26,614 6,000
NP6101 - Fixed Cost Work Comp Mgmt Pgm Allocation State Special Fund State Special Fund State Special Fund 1,182	3,481,660 3,481,660 1,050 1,050 (85,944) (85,944) 26,614 6,000 6,000
NP6101 - Fixed Cost Work Comp Mgmt Pgm Allocation State Special Fund State Special Fund State Special Fund 1,182	3,481,660 3,481,660 1,050 1,050 (85,944) (85,944) 26,614 6,000 6,000 (203)
NP6101 - Fixed Cost Work Comp Mgmt Pgm Allocation State Special Fund State Special Fund State Special Fund 1,182	3,481,660 3,481,660 1,050 1,050 (85,944) (85,944) 26,614 6,000 6,000
State Special Fund State S	3,481,660 3,481,660 1,050 1,050 (85,944) (85,944) 26,614 26,614 6,000 6,000 (203) (203)
BANKING AND FINANCIAL DIVISION 3,452,649	3,481,660 3,481,660 1,050 1,050 (85,944) (85,944) 26,614 6,000 6,000 (203)
State Special Fund State S	3,481,660 3,481,660 1,050 1,050 (85,944) (85,944) 26,614 26,614 6,000 6,000 (203) (203)
BANKING AND FINANCIAL DIVISION 3,452,649 Ongoing 3,476,076 Adjusted Base State Special Fund 3,476,076 NP6101 - Fixed Cost Work Comp Mgmt Pgm Allocation 1,182 NP8101 - Increasing 4% Vacancy Savings to 7% (85,679) State Special Fund (85,679) PL106 - Allocate department indirect/admin costs 24,947 PL1402 - Banking Replacement of Desktop & Laptop Computers 36,300 PL7101 - Fuel Inflation Reduction (177) DIRECTOR'S OFFICE 184,498 Ongoing 184,498	3,481,660 3,481,660 1,050 1,050 (85,944) (85,944) 26,614 26,614 6,000 6,000 (203) (203) 127,311
BANKING AND FINANCIAL DIVISION 3,452,649 Ongoing 3,452,649 Adjusted Base 3,476,076 State Special Fund 3,476,076 State Special Fund 5,476,076 State Special Fund 5,476,076 State Special Fund 5,476,076 State Special Fund 5,479 State Special Fund 6,479 State Special Fund 6,479 State Special Fund 6,4947 State Special Fund 6,4948 State Special	3,481,660 3,481,660 1,050 1,050 (85,944) (85,944) 26,614 26,614 6,000 6,000 (203) (203) 127,311 127,311 105,182
BANKING AND FINANCIAL DIVISION 3,452,649 Ongoing 3,452,649 Adjusted Base 3,476,076 State Special Fund 3,476,076 State Special Fund 1,182 State Special Fund 1,182 NP6101 - Fixed Cost Work Comp Mgmt Pgm Allocation 1,182 NP8101 - Increasing 4% Vacancy Savings to 7% (85,679) State Special Fund (85,679) PL106 - Allocate department indirect/admin costs 24,947 PL1402 - Banking Replacement of Desktop & Laptop Computers 36,300 State Special Fund (1777) State Special Fund (1777) State Special Fund (1777) DIRECTOR'S OFFICE 184,498 Ongoing 184,498 Adjusted Base Federal Fund (22,133) Fede	3,481,660 3,481,660 1,050 1,050 (85,944) (85,944) 26,614 26,614 6,000 6,000 (203) (203) 127,311 105,182 22,133
BANKING AND FINANCIAL DIVISION 3,452,649 Ongoing 3,452,649 Adjusted Base 3,476,076 State Special Fund 3,476,076 State Special Fund 1,182 State Special Fund 1,182 State Special Fund 1,182 State Special Fund 1,182 NP8101 - Increasing 4% Vacancy Savings to 7% State Special Fund (85,679) State Special Fund 24,947 PL106 - Allocate department indirect/admin costs 24,947 PL1402 - Banking Replacement of Desktop & Laptop Computers 36,300 State Special Fund 36,300 PL7101 - Fuel Inflation Reduction (177) State Special Fund (177) DIRECTOR'S OFFICE 184,498 Ongoing 124,498 Adjusted Base Federal Fund (22,369 Federal Fund (22,369 Federal Fund (38,649 Federal Fund	3,481,660 3,481,660 1,050 1,050 (85,944) (85,944) 26,614 6,000 (203) (203) (203) 127,311 105,182 22,133 81,462
BANKING AND FINANCIAL DIVISION 3,452,649 Ongoing 3,452,649 Adjusted Base 3,476,076 State Special Fund 3,476,076 State Special Fund 1,182 State Special Fund 1,182 NP6101 - Fixed Cost Work Comp Mgmt Pgm Allocation 1,182 NP8101 - Increasing 4% Vacancy Savings to 7% (85,679) State Special Fund (85,679) PL106 - Allocate department indirect/admin costs 24,947 PL1402 - Banking Replacement of Desktop & Laptop Computers 36,300 State Special Fund (1777) State Special Fund (1777) State Special Fund (1777) DIRECTOR'S OFFICE 184,498 Ongoing 184,498 Adjusted Base Federal Fund (22,133) Fede	3,481,660 3,481,660 1,050 1,050 (85,944) (85,944) 26,614 26,614 6,000 6,000 (203) (203) 127,311 105,182 22,133
BANKING AND FINANCIAL DIVISION 3,452,649 Ongoing 3,452,649 Adjusted Base 3,476,076 State Special Fund 3,476,076 State Special Fund 1,182 State Special Fund 1,182 State Special Fund 1,182 State Special Fund 1,182 NP8101 - Increasing 4% Vacancy Savings to 7% State Special Fund (85,679) State Special Fund 24,947 PL106 - Allocate department indirect/admin costs 24,947 PL1402 - Banking Replacement of Desktop & Laptop Computers 36,300 State Special Fund 36,300 PL7101 - Fuel Inflation Reduction (177) State Special Fund (177) DIRECTOR'S OFFICE 184,498 Ongoing 124,498 Adjusted Base Federal Fund (22,369 Federal Fund (22,369 Federal Fund (38,649 Federal Fund	3,481,660 3,481,660 1,050 1,050 (85,944) (85,944) 26,614 26,614 6,000 6,000 (203) (203) (203) 127,311 105,182 22,133 81,462
NP6101 - Fixed Cost Work Comp Mgmt Pgm Allocation State Special Fund State Special Fund	3,481,660 3,481,660 1,050 1,050 (85,944) (85,944) 26,614 26,614 6,000 6,000 (203) (203) 127,311 105,182 22,133 81,462 1,587
BANKING AND FINANCIAL DIVISION 3,452,649 Ongoing 3,452,649 Adjusted Base 3,476,076 State Special Fund 3,476,076 State Special Fund 1,182 State Special Fund 1,182 State Special Fund 1,182 State Special Fund 1,182 NP8101 - Increasing 4% Vacancy Savings to 7% State Special Fund (85,679) State Special Fund 24,947 PL106 - Allocate department indirect/admin costs 24,947 PL1402 - Banking Replacement of Desktop & Laptop Computers 36,300 State Special Fund 36,300 PL7101 - Fuel Inflation Reduction (177) State Special Fund (177) DIRECTOR'S OFFICE 184,498 Ongoing 124,498 Adjusted Base Federal Fund (22,369 Federal Fund (22,369 Federal Fund (38,649 Federal Fund	3,481,660 3,481,660 1,050 1,050 (85,944) (85,944) 26,614 26,614 6,000 6,000 (203) (203) (203) 127,311 105,182 22,133 81,462

		HB 2 Detailed Agency Budgets			
Section Agen	ncy Program OTO	DP Name	Fund Type	FY 2010	FY 2011
		NP8101 - Increasing 4% Vacancy Savings to 7%		(1,871)	(1,871)
		, ,	General Fund	(1,871)	(1,871)
		PL103 - Burial Board		6,500	6,500
			General Fund	6,500	6,500
		PL105 - Flood Control		15,000	15,000
			Federal Fund	15,000	15,000
	GENERAL SERVIO	CES DIVISION		2,733,466	2,765,022
	Ongoi	•		2,733,466	2,765,022
		Adjusted Base	General Fund	2,748,699 2,695,291	2,780,105 2,726,784
			State Special Fund	53,408	53,321
		NP6101 - Fixed Cost Work Comp Mgmt Pgm Allocation		350	303
			General Fund	328	284
			State Special Fund	22	19
		NP8101 - Increasing 4% Vacancy Savings to 7%	0	(20,419)	(20,501)
			General Fund State Special Fund	(18,989) (1,430)	(19,066) (1,435)
		DI 400 Allegate department indirected win secto			
		PL106 - Allocate department indirect/admin costs	General Fund	4,836 3,508	5,115 3,766
			State Special Fund	1,328	1,349
	HEALTH CARE &	BENEFITS DIVISION		48,401	50,267
	Ongoi	ng		48,401	50,267
		Adjusted Base	State Special Fund	43,116 43,116	43,116 43,116
		PL2104 - Daycare lease rate	State Special Fund	5,285 5,285	7,151 7,151
			State Special Faira		
	INFORMATION TE Ongoi	ECH SERV DIVISION		4,872,105 2,872,105	2,871,255 2,871,255
	<u> </u>	Adjusted Base		1,932,276	1,930,597
			Federal Fund General Fund	263,132 819,144	263,132 818,672
			State Special Fund	850,000	848,793
		NP6101 - Fixed Cost Work Comp Mgmt Pgm Allocation		390	338
			General Fund	150	130
			State Special Fund	240	208
		NP6102 - Move 911 Funds from General Fund to SSR		0	0
			General Fund State Special Fund	(276,240) 276,240	(275,927) 275,927
			Otate Opecial Fund		
		PL106 - Allocate department indirect/admin costs	General Fund	11,126 (904)	12,060 (599)
			State Special Fund	12,030	12,659
		PL6110 - Additonal MLIA Grants		950,000	950,000
		- EUTTO - Additional MEIA Office	State Special Fund	950,000	950,000
		PL7101 - Fuel Inflation Reduction	•		
		1 Er 191 - Luci illiadon Neduction	General Fund	(32) (32)	(37) (37)
		DI 0404 Increasion 40/ Magney Cavings to 70/		(04 CEE)	(24.702)
		PL8101 - Increasing 4% Vacancy Savings to 7%	General Fund	(21,655) (16,442)	(21,703) (16,488)
			State Special Fund	(5,213)	(5,215)
	ото			2,000,000	0
		NP6109 - High Performance Computing Operations - Bien/OTO		2,000,000	0
			General Fund	2,000,000	0
	MONTANA STATE			7,327,985	7,229,814
	Ongoi	ng Adjusted Base		7,327,985 7,360,266	7,229,814 7,258,412
		- Augusteu Buss	Proprietary	7,360,266	7,258,412
		NP6101 - Fixed Cost Work Comp Mgmt Pgm Allocation		980	848
		11 0101 - 1 IACO COSC HOIR COMP Mymic F gill Allocation	Proprietary	980	848
		NID9404 Increasing 49/ Vecency Sovings to 79/		(EE 207)	(EE 46E)
		NP8101 - Increasing 4% Vacancy Savings to 7%	Proprietary	(55,307) (55,307)	(55,465) (55,465)
		DI 400. Allegate demontrares to the state that	,		
		PL106 - Allocate department indirect/admin costs	Proprietary	13,824 13,824	14,983 14,983
			1 Tophicially	10,024	1-1,303

	HB 2 Detailed Agency Budgets			
Section Agency Program	<u> </u>	Fund Type	FY 2010	FY 2011
1		**		
	PL1501 - Lottery Commission Per Diem		1,250	1,250
		Proprietary	1,250	1,250
	PL1502 - Lottery Rent		14,049	17,909
	PE 1302 - Lottery Rent	Proprietary	14,049	17,909
		rophiciary	14,043	17,505
	PL7101 - Fuel Inflation Reduction		(7,077)	(8,123)
		Proprietary	(7,077)	(8,123)
07475 400	OUNTING DIVIGION		4.050.070	4 050 707
	OUNTING DIVISION		1,356,278	1,359,707
<u>-</u>	Ongoing Adjusted Base		1,356,278 1,386,654	1,359,707 1,389,840
	Adjusted Edec	Federal Fund	11,606	11,606
		General Fund	1,325,434	1,328,620
		Proprietary	49,614	49,614
	ND0404 Fire I Ocal Worl Ocas Manual Days Allegation		504	500
	NP6101 - Fixed Cost Work Comp Mgmt Pgm Allocation	Conoral Fund	581	503
		General Fund	581	503
	NP8101 - Increasing 4% Vacancy Savings to 7%		(34,855)	(34,957)
	, , ,	General Fund	(34,855)	(34,957)
	PL106 - Allocate deparment indirect/admin costs		3,898	4,321
		General Fund	3,898	4,321
STATE HIIM	IAN RESOURCES DIVISION		1,701,550	1,684,720
	Ongoing		1,651,550	1,684,720
<u>-</u>	Adjusted Base		1,639,891	1,643,226
	•	General Fund	1,639,891	1,643,226
	NP2301 - Training Development Spec. FTE Funding Switch		36,681	66,173
		General Fund	36,681	66,173
	NP2302 - Interagency Disabilities Advisory Council		9,408	9,408
	NP2302 - Interagency Disabilities Advisory Council	General Fund	9,408	9,408
		General Fund	9,400	9,406
	NP6101 - Fixed Cost Work Comp Mgmt Pgm Allocation		607	526
		General Fund	607	526
	NP8101 - Increasing 4% Vacancy Savings to 7%		(40,054)	(40,146)
		General Fund	(40,054)	(40,146)
	PI 106 Allocate department indirect/admin costs		E 022	E 540
	PL106 - Allocate department indirect/admin costs	General Fund	5,023 5,023	5,540 5,540
		General Fund	3,023	3,340
	PL7101 - Fuel Inflation Reduction		(6)	(7)
		General Fund	(6)	(7)
		_		
<u> </u>	OTO NP2303 - Workplace Accomodations for Disabled Employees		50,000	0
	NP2303 - Workplace Accomodations for Disabled Employees	General Fund	50,000	0
		General Fund	50,000	U
STATE TAX	APPEAL BOARD		529,081	515,135
	Ongoing		529,081	515,135
I -	Adjusted Base		502,449	503,815
		General Fund	502,449	503,815
	ND2704 STAR 2000 Statewide Responsibility of Proceeds		26 400	94.000
	NP3701 - STAB 2009 Statewide Reappraisal of Property	General Fund	36,400	21,000
		General Fullu	36,400	21,000
	NP6101 - Fixed Cost Work Comp Mgmt Pgm Allocation		234	202
		General Fund	234	202
	NP8101 - Increasing 4% Vacancy Savings to 7%		(13,457)	(13,497)
		General Fund	(13,457)	(13,497)
	PL106 - Allocate department indirect/admin costs		3,525	3,696
	. 2100 Parodate department manoordamin costs	General Fund	3,525	3,696
			0,020	0,000
	PL7101 - Fuel Inflation Reduction		(70)	(81)
		General Fund	(70)	(81)
l <u>-</u>		_		
Department of Comme			35,296,479	32,359,147
	RESOURCES DIVISION		11,518,427	11,504,679
<u>-</u>	Ongoing Adjusted Base		8,517,227 5,564,665	8,515,153 5,560,103
	Adjusted Dase	Federal Fund	3,215,460	3,216,646
		General Fund	2,072,413	2,068,145
		State Special Fund	276,792	275,312
		•		
I	NP6101 - HB 2 Fixed Cost Workers Comp Managment Program		948	822
1	Ingrain		3.3	·

ection Agen	cv Program	0.70				
otion Agon		OIO	DP Name	Fund Type	FY 2010	FY 2011
	, ogram	5.5				
				Federal Fund	379	329
				General Fund	427	370
				State Special Fund	142	123
			NP8101 - Increasing 4% Vacancy Savings to 7%		(52,454)	(52,610)
			, , , , , , , , , , , , , , , , , , ,	Federal Fund	(10,488)	(10,528)
						· · · · · · · · · · · · · · · · · · ·
				General Fund	(39,344)	(39,450)
				State Special Fund	(2,622)	(2,632)
			PL5105 - BRD Administrative Costs Adjustments HB 2		2,145,546	2,148,319
				Federal Fund	27,654	28,765
				General Fund	50,110	51,357
				State Special Fund	2,067,782	2,068,197
				State Openial : and	2,00.,.02	2,000,101
			PL5106 - BRD Federal Grants Adjustment HB 2		858,545	858,545
			1 20100 - BRD 1 cacrai Grants Adjustificht 11B 2	E. Jarrel E. e. J		
				Federal Fund	858,545	858,545
			PL7101 - Fuel Inflation Reduction		(23)	(26)
				General Fund	(23)	(26)
		ото			3,001,200	2,989,526
			NP5190 - BRD New Worker Training -OTO		1,876,619	1,876,633
			5.55 Bits from Worker framing-010	Conord Fur -		
				General Fund	1,876,619	1,876,633
			NP5191 - BRD Tribal Economic Development - OTO		798,496	798,496
				General Fund	798,496	798,496
					/	,0
			NP6103 - Montana Main Steet Program - OTO		125,000	125,000
			m 5155 - montana main steet r rogram - 010	0		•
				General Fund	125,000	125,000
			NP6104 - Made in Montana Program		100,000	100,000
				General Fund	100,000	100,000
				Constant una	100,000	.00,000
			NP6106 - 2010 Decennial Census- OTO		51,085	39,397
			NF0100 - 2010 Decennial Census- 010			
				General Fund	51,085	39,397
			PL6105 - Montana Equity Capital Act - OTO		50,000	50,000
				General Fund	50,000	50,000
					,000	20,000
	COMMUNI					
			ELODMENT DIVISION		12 690 250	0.676.525
	COMMON		ELOPMENT DIVISION		12,680,359	9,676,535
	COMMON	Ongoir	ng		12,680,359	9,676,535
	COMMON				12,680,359 8,312,746	9,676,535 8,307,394
	COMMON		ng	Federal Fund	12,680,359	9,676,535
	COMMON		ng	Federal Fund General Fund	12,680,359 8,312,746	9,676,535 8,307,394
	COMMON		ng	General Fund	12,680,359 8,312,746 6,151,332 507,806	9,676,535 8,307,394 6,146,663 507,666
	COMMON		ng		12,680,359 8,312,746 6,151,332	9,676,535 8,307,394 6,146,663
	COMMON		ng Adjusted Base	General Fund	12,680,359 8,312,746 6,151,332 507,806 1,653,608	9,676,535 8,307,394 6,146,663 507,666 1,653,065
	COMMON		ng	General Fund State Special Fund	12,680,359 8,312,746 6,151,332 507,806 1,653,608	9,676,535 8,307,394 6,146,663 507,666 1,653,065 94,000
	COMMON		ng Adjusted Base	General Fund	12,680,359 8,312,746 6,151,332 507,806 1,653,608	9,676,535 8,307,394 6,146,663 507,666 1,653,065
	COMMONI		ng Adjusted Base	General Fund State Special Fund	12,680,359 8,312,746 6,151,332 507,806 1,653,608	9,676,535 8,307,394 6,146,663 507,666 1,653,065 94,000
	COMMON		NP6001 - CDD TSEP Engineer HB 2	General Fund State Special Fund	12,680,359 8,312,746 6,151,332 507,806 1,653,608 94,000 94,000	9,676,535 8,307,394 6,146,663 507,666 1,653,065 94,000
	COMMONI		ng Adjusted Base	General Fund State Special Fund State Special Fund	12,680,359 8,312,746 6,151,332 507,806 1,653,608 94,000 94,000	9,676,535 8,307,394 6,146,663 507,666 1,653,065 94,000 94,000
	COMMONI		NP6001 - CDD TSEP Engineer HB 2	General Fund State Special Fund State Special Fund Federal Fund	12,680,359 8,312,746 6,151,332 507,806 1,653,608 94,000 94,000 603 98	9,676,535 8,307,394 6,146,663 507,666 1,653,065 94,000 94,000
	COMMONI		NP6001 - CDD TSEP Engineer HB 2	General Fund State Special Fund State Special Fund Federal Fund General Fund	12,680,359 8,312,746 6,151,332 507,806 1,653,608 94,000 94,000 603 98 181	9,676,535 8,307,394 6,146,663 507,666 1,653,065 94,000 94,000
	COMMONI		NP6001 - CDD TSEP Engineer HB 2	General Fund State Special Fund State Special Fund Federal Fund	12,680,359 8,312,746 6,151,332 507,806 1,653,608 94,000 94,000 603 98	9,676,535 8,307,394 6,146,663 507,666 1,653,065 94,000 94,000
	COMMONI		Adjusted Base NP6001 - CDD TSEP Engineer HB 2 NP6101 - HB 2 Fixed Cost Workers Comp Management Program	General Fund State Special Fund State Special Fund Federal Fund General Fund	12,680,359 8,312,746 6,151,332 507,806 1,653,608 94,000 94,000 603 98 181 324	9,676,535 8,307,394 6,146,663 507,666 1,653,065 94,000 94,000 523 85 157 281
	COMMONI		NP6001 - CDD TSEP Engineer HB 2	General Fund State Special Fund State Special Fund Federal Fund General Fund	12,680,359 8,312,746 6,151,332 507,806 1,653,608 94,000 94,000 603 98 181	9,676,535 8,307,394 6,146,663 507,666 1,653,065 94,000 94,000 523 85
	COMMONI		Adjusted Base NP6001 - CDD TSEP Engineer HB 2 NP6101 - HB 2 Fixed Cost Workers Comp Management Program	General Fund State Special Fund State Special Fund Federal Fund General Fund	12,680,359 8,312,746 6,151,332 507,806 1,653,608 94,000 94,000 603 98 181 324 (29,742)	9,676,535 8,307,394 6,146,663 507,666 1,653,065 94,000 94,000 523 85 157 281 (29,823)
	COMMONI		Adjusted Base NP6001 - CDD TSEP Engineer HB 2 NP6101 - HB 2 Fixed Cost Workers Comp Management Program	State Special Fund State Special Fund State Special Fund Federal Fund General Fund State Special Fund Federal Fund	12,680,359 8,312,746 6,151,332 507,806 1,653,608 94,000 94,000 603 98 181 324 (29,742) (2,412)	9,676,535 8,307,394 6,146,663 507,666 1,653,065 94,000 94,000 523 85 157 281 (29,823) (2,415)
	COMMONI		Adjusted Base NP6001 - CDD TSEP Engineer HB 2 NP6101 - HB 2 Fixed Cost Workers Comp Management Program	General Fund State Special Fund State Special Fund Federal Fund General Fund State Special Fund Federal Fund General Fund	12,680,359 8,312,746 6,151,332 507,806 1,653,608 94,000 94,000 603 98 181 324 (29,742) (2,412) (12,101)	9,676,535 8,307,394 6,146,663 507,666 1,653,065 94,000 94,000 523 85 157 281 (29,823) (2,415) (12,115)
	COMMONI		Adjusted Base NP6001 - CDD TSEP Engineer HB 2 NP6101 - HB 2 Fixed Cost Workers Comp Management Program	State Special Fund State Special Fund State Special Fund Federal Fund General Fund State Special Fund Federal Fund	12,680,359 8,312,746 6,151,332 507,806 1,653,608 94,000 94,000 603 98 181 324 (29,742) (2,412)	9,676,535 8,307,394 6,146,663 507,666 1,653,065 94,000 94,000 523 85 157 281 (29,823) (2,415)
	COMMONI		Adjusted Base NP6001 - CDD TSEP Engineer HB 2 NP6101 - HB 2 Fixed Cost Workers Comp Management Program NP8101 - Increasing 4% Vacancy Savings to 7%	General Fund State Special Fund State Special Fund Federal Fund General Fund State Special Fund Federal Fund General Fund	12,680,359 8,312,746 6,151,332 507,806 1,653,608 94,000 94,000 603 98 181 324 (29,742) (2,412) (12,101) (15,229)	9,676,535 8,307,394 6,146,663 507,666 1,653,065 94,000 94,000 523 85 157 281 (29,823) (2,415) (12,115) (15,293)
	COMMONI		Adjusted Base NP6001 - CDD TSEP Engineer HB 2 NP6101 - HB 2 Fixed Cost Workers Comp Management Program	General Fund State Special Fund State Special Fund Federal Fund State Special Fund Federal Fund General Fund General Fund State Special Fund	12,680,359 8,312,746 6,151,332 507,806 1,653,608 94,000 94,000 603 98 181 324 (29,742) (2,412) (12,101) (15,229) 2,561,587	9,676,535 8,307,394 6,146,663 507,666 1,653,065 94,000 94,000 523 85 157 281 (29,823) (2,415) (12,115) (15,293)
	COMMONI		Adjusted Base NP6001 - CDD TSEP Engineer HB 2 NP6101 - HB 2 Fixed Cost Workers Comp Management Program NP8101 - Increasing 4% Vacancy Savings to 7%	General Fund State Special Fund State Special Fund Federal Fund State Special Fund State Special Fund Federal Fund General Fund State Special Fund State Special Fund	12,680,359 8,312,746 6,151,332 507,806 1,653,608 94,000 94,000 603 98 181 324 (29,742) (2,412) (12,101) (15,229) 2,561,587 18,701	9,676,535 8,307,394 6,146,663 507,666 1,653,065 94,000 94,000 523 85 157 281 (29,823) (2,415) (12,115) (15,293) (436,724) 18,956
	COMMONI		Adjusted Base NP6001 - CDD TSEP Engineer HB 2 NP6101 - HB 2 Fixed Cost Workers Comp Management Program NP8101 - Increasing 4% Vacancy Savings to 7%	General Fund State Special Fund State Special Fund Federal Fund State Special Fund Federal Fund General Fund General Fund State Special Fund	12,680,359 8,312,746 6,151,332 507,806 1,653,608 94,000 94,000 603 98 181 324 (29,742) (2,412) (12,101) (15,229) 2,561,587	9,676,535 8,307,394 6,146,663 507,666 1,653,065 94,000 94,000 523 85 157 281 (29,823) (2,415) (12,115) (15,293)
	COMMONI		Adjusted Base NP6001 - CDD TSEP Engineer HB 2 NP6101 - HB 2 Fixed Cost Workers Comp Management Program NP8101 - Increasing 4% Vacancy Savings to 7%	General Fund State Special Fund State Special Fund Federal Fund General Fund State Special Fund Federal Fund General Fund State Special Fund Federal Fund State Special Fund	12,680,359 8,312,746 6,151,332 507,806 1,653,608 94,000 94,000 603 98 181 324 (29,742) (2,412) (12,101) (15,229) 2,561,587 18,701 43,027	9,676,535 8,307,394 6,146,663 507,666 1,653,065 94,000 94,000 523 85 157 281 (29,823) (2,415) (12,115) (15,293) (436,724) 18,956 43,475
	COMMONI		Adjusted Base NP6001 - CDD TSEP Engineer HB 2 NP6101 - HB 2 Fixed Cost Workers Comp Management Program NP8101 - Increasing 4% Vacancy Savings to 7%	General Fund State Special Fund State Special Fund Federal Fund State Special Fund State Special Fund Federal Fund General Fund State Special Fund State Special Fund	12,680,359 8,312,746 6,151,332 507,806 1,653,608 94,000 94,000 603 98 181 324 (29,742) (2,412) (12,101) (15,229) 2,561,587 18,701	9,676,535 8,307,394 6,146,663 507,666 1,653,065 94,000 94,000 523 85 157 281 (29,823) (2,415) (12,115) (15,293) (436,724) 18,956
	COMMONI		Adjusted Base NP6001 - CDD TSEP Engineer HB 2 NP6101 - HB 2 Fixed Cost Workers Comp Management Program NP8101 - Increasing 4% Vacancy Savings to 7% PL6002 - CDD Administrative Costs Adjustments HB 2	General Fund State Special Fund State Special Fund Federal Fund General Fund State Special Fund Federal Fund General Fund State Special Fund Federal Fund State Special Fund	12,680,359 8,312,746 6,151,332 507,806 1,653,608 94,000 94,000 603 98 181 324 (29,742) (2,412) (12,101) (15,229) 2,561,587 18,701 43,027 2,499,859	9,676,535 8,307,394 6,146,663 507,666 1,653,065 94,000 94,000 523 85 157 281 (29,823) (2,415) (12,115) (15,293) (436,724) 18,956 43,475 (499,155)
	COMMONI		Adjusted Base NP6001 - CDD TSEP Engineer HB 2 NP6101 - HB 2 Fixed Cost Workers Comp Management Program NP8101 - Increasing 4% Vacancy Savings to 7%	General Fund State Special Fund State Special Fund Federal Fund State Special Fund Federal Fund General Fund State Special Fund Federal Fund State Special Fund Federal Fund General Fund General Fund State Special Fund	12,680,359 8,312,746 6,151,332 507,806 1,653,608 94,000 94,000 603 98 181 324 (29,742) (2,412) (12,101) (15,229) 2,561,587 18,701 43,027 2,499,859 1,741,165	9,676,535 8,307,394 6,146,663 507,666 1,653,065 94,000 94,000 523 85 157 281 (29,823) (2,415) (12,115) (15,293) (436,724) 18,956 43,475 (499,155)
	COMMONI		Adjusted Base NP6001 - CDD TSEP Engineer HB 2 NP6101 - HB 2 Fixed Cost Workers Comp Management Program NP8101 - Increasing 4% Vacancy Savings to 7% PL6002 - CDD Administrative Costs Adjustments HB 2	General Fund State Special Fund State Special Fund Federal Fund General Fund State Special Fund Federal Fund General Fund State Special Fund Federal Fund State Special Fund	12,680,359 8,312,746 6,151,332 507,806 1,653,608 94,000 94,000 603 98 181 324 (29,742) (2,412) (12,101) (15,229) 2,561,587 18,701 43,027 2,499,859	9,676,535 8,307,394 6,146,663 507,666 1,653,065 94,000 94,000 523 85 157 281 (29,823) (2,415) (12,115) (15,293) (436,724) 18,956 43,475 (499,155)
		Ongoir	NP6001 - CDD TSEP Engineer HB 2 NP6101 - HB 2 Fixed Cost Workers Comp Management Program NP8101 - Increasing 4% Vacancy Savings to 7% PL6002 - CDD Administrative Costs Adjustments HB 2 PL6003 - CDD CDBG Federal Grants Adjustment HB 2	General Fund State Special Fund State Special Fund Federal Fund State Special Fund Federal Fund General Fund State Special Fund Federal Fund State Special Fund Federal Fund General Fund General Fund State Special Fund	12,680,359 8,312,746 6,151,332 507,806 1,653,608 94,000 94,000 603 98 181 324 (29,742) (2,412) (12,101) (15,229) 2,561,587 18,701 43,027 2,499,859 1,741,165 1,741,165	9,676,535 8,307,394 6,146,663 507,666 1,653,065 94,000 94,000 523 85 157 281 (29,823) (2,415) (12,115) (15,293) (436,724) 18,956 43,475 (499,155) 1,741,165
		Ongoir	Adjusted Base NP6001 - CDD TSEP Engineer HB 2 NP6101 - HB 2 Fixed Cost Workers Comp Management Program NP8101 - Increasing 4% Vacancy Savings to 7% PL6002 - CDD Administrative Costs Adjustments HB 2	General Fund State Special Fund State Special Fund Federal Fund State Special Fund Federal Fund General Fund State Special Fund Federal Fund State Special Fund Federal Fund General Fund State Special Fund	12,680,359 8,312,746 6,151,332 507,806 1,653,608 94,000 94,000 603 98 181 324 (29,742) (2,412) (12,101) (15,229) 2,561,587 18,701 43,027 2,499,859 1,741,165	9,676,535 8,307,394 6,146,663 507,666 1,653,065 94,000 94,000 523 85 157 281 (29,823) (2,415) (12,115) (15,293) (436,724) 18,956 43,475 (499,155)
		Ongoir	NP6001 - CDD TSEP Engineer HB 2 NP6101 - HB 2 Fixed Cost Workers Comp Management Program NP8101 - Increasing 4% Vacancy Savings to 7% PL6002 - CDD Administrative Costs Adjustments HB 2 PL6003 - CDD CDBG Federal Grants Adjustment HB 2	General Fund State Special Fund State Special Fund Federal Fund State Special Fund Federal Fund General Fund State Special Fund Federal Fund State Special Fund Federal Fund General Fund State Special Fund	12,680,359 8,312,746 6,151,332 507,806 1,653,608 94,000 94,000 603 98 181 324 (29,742) (2,412) (12,101) (15,229) 2,561,587 18,701 43,027 2,499,859 1,741,165 1,741,165 330,000	9,676,535 8,307,394 6,146,663 507,666 1,653,065 94,000 94,000 523 85 157 281 (29,823) (2,415) (12,115) (15,293) (436,724) 18,956 43,475 (499,155) 1,741,165 1,741,165 330,000
		<u>Ongoir</u>	Adjusted Base NP6001 - CDD TSEP Engineer HB 2 NP6101 - HB 2 Fixed Cost Workers Comp Management Program NP8101 - Increasing 4% Vacancy Savings to 7% PL6002 - CDD Administrative Costs Adjustments HB 2 PL6003 - CDD CDBG Federal Grants Adjustment HB 2	General Fund State Special Fund State Special Fund Federal Fund State Special Fund Federal Fund General Fund State Special Fund Federal Fund State Special Fund Federal Fund General Fund State Special Fund	12,680,359 8,312,746 6,151,332 507,806 1,653,608 94,000 94,000 603 98 181 324 (29,742) (2,412) (12,101) (15,229) 2,561,587 18,701 43,027 2,499,859 1,741,165 1,741,165 330,000 330,000	9,676,535 8,307,394 6,146,663 507,666 1,653,065 94,000 94,000 523 85 157 281 (29,823) (2,415) (12,115) (15,293) (436,724) 18,956 43,475 (499,155) 1,741,165 1,741,165 330,000 330,000
		<u>Ongoir</u>	NP6001 - CDD TSEP Engineer HB 2 NP6101 - HB 2 Fixed Cost Workers Comp Management Program NP8101 - Increasing 4% Vacancy Savings to 7% PL6002 - CDD Administrative Costs Adjustments HB 2 PL6003 - CDD CDBG Federal Grants Adjustment HB 2	General Fund State Special Fund State Special Fund Federal Fund General Fund General Fund General Fund State Special Fund Federal Fund General Fund State Special Fund Federal Fund Federal Fund Federal Fund Federal Fund	12,680,359 8,312,746 6,151,332 507,806 1,653,608 94,000 94,000 603 98 181 324 (29,742) (2,412) (12,101) (15,229) 2,561,587 18,701 43,027 2,499,859 1,741,165 1,741,165 330,000 330,000 330,000	9,676,535 8,307,394 6,146,663 507,666 1,653,065 94,000 94,000 523 85 157 281 (29,823) (2,415) (12,115) (15,293) (436,724) 18,956 43,475 (499,155) 1,741,165 1,741,165 330,000 330,000
		<u>Ongoir</u>	Adjusted Base NP6001 - CDD TSEP Engineer HB 2 NP6101 - HB 2 Fixed Cost Workers Comp Management Program NP8101 - Increasing 4% Vacancy Savings to 7% PL6002 - CDD Administrative Costs Adjustments HB 2 PL6003 - CDD CDBG Federal Grants Adjustment HB 2	General Fund State Special Fund State Special Fund Federal Fund State Special Fund Federal Fund General Fund State Special Fund Federal Fund State Special Fund Federal Fund General Fund State Special Fund	12,680,359 8,312,746 6,151,332 507,806 1,653,608 94,000 94,000 603 98 181 324 (29,742) (2,412) (12,101) (15,229) 2,561,587 18,701 43,027 2,499,859 1,741,165 1,741,165 330,000 330,000	9,676,535 8,307,394 6,146,663 507,666 1,653,065 94,000 94,000 523 85 157 281 (29,823) (2,415) (12,115) (15,293) (436,724) 18,956 43,475 (499,155) 1,741,165 1,741,165 330,000 330,000
	<u>ENERGY I</u>	Ongoir Ongoir OTO	NP6001 - CDD TSEP Engineer HB 2 NP6101 - HB 2 Fixed Cost Workers Comp Management Program NP8101 - Increasing 4% Vacancy Savings to 7% PL6002 - CDD Administrative Costs Adjustments HB 2 PL6003 - CDD CDBG Federal Grants Adjustment HB 2 RUCTURE PROMOTION & DEVELOPMENT NP5192 - EPDD Energy Division -Reauthorize OTO	General Fund State Special Fund State Special Fund Federal Fund General Fund General Fund General Fund State Special Fund Federal Fund General Fund State Special Fund Federal Fund Federal Fund Federal Fund Federal Fund	12,680,359 8,312,746 6,151,332 507,806 1,653,608 94,000 94,000 603 98 181 324 (29,742) (2,412) (12,101) (15,229) 2,561,587 18,701 43,027 2,499,859 1,741,165 1,741,165 330,000 330,000 330,000	9,676,535 8,307,394 6,146,663 507,666 1,653,065 94,000 94,000 523 85 157 281 (29,823) (2,415) (12,115) (15,293) (436,724) 18,956 43,475 (499,155) 1,741,165 1,741,165 330,000 330,000 330,000 330,000
		Ongoir Ongoir OTO	NP6001 - CDD TSEP Engineer HB 2 NP6101 - HB 2 Fixed Cost Workers Comp Management Program NP8101 - Increasing 4% Vacancy Savings to 7% PL6002 - CDD Administrative Costs Adjustments HB 2 PL6003 - CDD CDBG Federal Grants Adjustment HB 2 RUCTURE PROMOTION & DEVELOPMENT NP5192 - EPDD Energy Division -Reauthorize OTO	General Fund State Special Fund State Special Fund Federal Fund General Fund General Fund General Fund State Special Fund Federal Fund General Fund State Special Fund Federal Fund Federal Fund Federal Fund Federal Fund	12,680,359 8,312,746 6,151,332 507,806 1,653,608 94,000 94,000 603 98 181 324 (29,742) (2,412) (12,101) (15,229) 2,561,587 18,701 43,027 2,499,859 1,741,165 1,741,165 330,000 330,000 330,000	9,676,535 8,307,394 6,146,663 507,666 1,653,065 94,000 94,000 523 85 157 281 (29,823) (2,415) (12,115) (15,293) (436,724) 18,956 43,475 (499,155) 1,741,165 1,741,165 330,000 330,000
	<u>ENERGY I</u>	Ongoir Ongoir OTO	Adjusted Base NP6001 - CDD TSEP Engineer HB 2 NP6101 - HB 2 Fixed Cost Workers Comp Management Program NP8101 - Increasing 4% Vacancy Savings to 7% PL6002 - CDD Administrative Costs Adjustments HB 2 PL6003 - CDD CDBG Federal Grants Adjustment HB 2 RUCTURE PROMOTION & DEVELOPMENT NP5192 - EPDD Energy Division -Reauthorize OTO	General Fund State Special Fund State Special Fund Federal Fund General Fund General Fund General Fund State Special Fund Federal Fund General Fund State Special Fund Federal Fund Federal Fund Federal Fund Federal Fund	12,680,359 8,312,746 6,151,332 507,806 1,653,608 94,000 94,000 603 98 181 324 (29,742) (2,412) (12,101) (15,229) 2,561,587 18,701 43,027 2,499,859 1,741,165 1,741,165 330,000 330,000 330,000	9,676,535 8,307,394 6,146,663 507,666 1,653,065 94,000 94,000 523 85 157 281 (29,823) (2,415) (12,115) (15,293) (436,724) 18,956 43,475 (499,155) 1,741,165 1,741,165 330,000 330,000 330,000 330,000
	<u>ENERGY I</u>	Ongoir NFRAST OTO DIVISIO	Adjusted Base NP6001 - CDD TSEP Engineer HB 2 NP6101 - HB 2 Fixed Cost Workers Comp Management Program NP8101 - Increasing 4% Vacancy Savings to 7% PL6002 - CDD Administrative Costs Adjustments HB 2 PL6003 - CDD CDBG Federal Grants Adjustment HB 2 PL6003 - CDD CDBG Federal Grants Adjustment HB 2 RUCTURE PROMOTION & DEVELOPMENT NP5192 - EPDD Energy Division -Reauthorize OTO	General Fund State Special Fund State Special Fund Federal Fund General Fund General Fund General Fund State Special Fund Federal Fund General Fund State Special Fund Federal Fund Federal Fund Federal Fund Federal Fund	12,680,359 8,312,746 6,151,332 507,806 1,653,608 94,000 94,000 603 98 181 324 (29,742) (2,412) (12,101) (15,229) 2,561,587 18,701 43,027 2,499,859 1,741,165 1,741,165 330,000 330,000 330,000 330,000 9,266,819 9,266,819	9,676,535 8,307,394 6,146,663 507,666 1,653,065 94,000 94,000 523 85 157 281 (29,823) (2,415) (12,115) (15,293) (436,724) 18,956 43,475 (499,155) 1,741,165 1,741,165 330,000 330,000 330,000 9,372,285 9,372,285
	<u>ENERGY I</u>	Ongoir NFRAST OTO DIVISIO	Adjusted Base NP6001 - CDD TSEP Engineer HB 2 NP6101 - HB 2 Fixed Cost Workers Comp Management Program NP8101 - Increasing 4% Vacancy Savings to 7% PL6002 - CDD Administrative Costs Adjustments HB 2 PL6003 - CDD CDBG Federal Grants Adjustment HB 2 RUCTURE PROMOTION & DEVELOPMENT NP5192 - EPDD Energy Division -Reauthorize OTO	General Fund State Special Fund State Special Fund Federal Fund General Fund General Fund State Special Fund State Special Fund Federal Fund General Fund General Fund General Fund General Fund State Special Fund	12,680,359 8,312,746 6,151,332 507,806 1,653,608 94,000 94,000 603 98 181 324 (29,742) (2,412) (12,101) (15,229) 2,561,587 18,701 43,027 2,499,859 1,741,165 1,741,165 330,000 330,000 330,000 330,000 9,266,819 9,266,819 9,266,819 6,055,177	9,676,535 8,307,394 6,146,663 507,666 1,653,065 94,000 94,000 523 85 157 281 (29,823) (2,415) (12,115) (15,293) (436,724) 18,956 43,475 (499,155) 1,741,165 1,741,165 330,000 330,000 330,000 9,372,285 9,372,285 6,052,049
	<u>ENERGY I</u>	Ongoir NFRAST OTO DIVISIO	Adjusted Base NP6001 - CDD TSEP Engineer HB 2 NP6101 - HB 2 Fixed Cost Workers Comp Management Program NP8101 - Increasing 4% Vacancy Savings to 7% PL6002 - CDD Administrative Costs Adjustments HB 2 PL6003 - CDD CDBG Federal Grants Adjustment HB 2 PL6003 - CDD CDBG Federal Grants Adjustment HB 2 RUCTURE PROMOTION & DEVELOPMENT NP5192 - EPDD Energy Division -Reauthorize OTO	General Fund State Special Fund State Special Fund Federal Fund General Fund General Fund General Fund State Special Fund Federal Fund General Fund General Fund General Fund General Fund State Special Fund Federal Fund Federal Fund Federal Fund	12,680,359 8,312,746 6,151,332 507,806 1,653,608 94,000 94,000 94,000 603 98 181 324 (29,742) (2,412) (12,101) (15,229) 2,561,587 18,701 43,027 2,499,859 1,741,165 1,741,165 330,000 330,000 330,000 9,266,819 9,266,819 9,266,819 6,055,177 5,830,319	9,676,535 8,307,394 6,146,663 507,666 1,653,065 94,000 94,000 94,000 523 85 157 281 (29,823) (2,415) (12,115) (15,293) (436,724) 18,956 43,475 (499,155) 1,741,165 1,741,165 330,000 330,000 330,000 330,000 9,372,285 9,372,285 6,052,049 5,827,170
	<u>ENERGY I</u>	Ongoir NFRAST OTO DIVISIO	Adjusted Base NP6001 - CDD TSEP Engineer HB 2 NP6101 - HB 2 Fixed Cost Workers Comp Management Program NP8101 - Increasing 4% Vacancy Savings to 7% PL6002 - CDD Administrative Costs Adjustments HB 2 PL6003 - CDD CDBG Federal Grants Adjustment HB 2 PL6003 - CDD CDBG Federal Grants Adjustment HB 2 RUCTURE PROMOTION & DEVELOPMENT NP5192 - EPDD Energy Division -Reauthorize OTO	General Fund State Special Fund State Special Fund Federal Fund General Fund General Fund State Special Fund State Special Fund Federal Fund General Fund General Fund General Fund State Special Fund Federal Fund Federal Fund Federal Fund General Fund	12,680,359 8,312,746 6,151,332 507,806 1,653,608 94,000 94,000 603 98 181 324 (29,742) (2,412) (12,101) (15,229) 2,561,587 18,701 43,027 2,499,859 1,741,165 1,741,165 330,000 330,000 330,000 330,000 9,266,819 9,266,819 6,055,177 5,830,319 74,858	9,676,535 8,307,394 6,146,663 507,666 1,653,065 94,000 94,000 523 85 157 281 (29,823) (2,415) (12,115) (15,293) (436,724) 18,956 43,475 (499,155) 1,741,165 1,741,165 1,741,165 1,741,165 9,372,285 6,052,049 5,827,170 74,879
	<u>ENERGY I</u>	Ongoir NFRAST OTO DIVISIO	Adjusted Base NP6001 - CDD TSEP Engineer HB 2 NP6101 - HB 2 Fixed Cost Workers Comp Management Program NP8101 - Increasing 4% Vacancy Savings to 7% PL6002 - CDD Administrative Costs Adjustments HB 2 PL6003 - CDD CDBG Federal Grants Adjustment HB 2 PL6003 - CDD CDBG Federal Grants Adjustment HB 2 RUCTURE PROMOTION & DEVELOPMENT NP5192 - EPDD Energy Division -Reauthorize OTO	General Fund State Special Fund State Special Fund Federal Fund General Fund General Fund General Fund State Special Fund Federal Fund General Fund General Fund General Fund General Fund State Special Fund Federal Fund Federal Fund Federal Fund	12,680,359 8,312,746 6,151,332 507,806 1,653,608 94,000 94,000 94,000 603 98 181 324 (29,742) (2,412) (12,101) (15,229) 2,561,587 18,701 43,027 2,499,859 1,741,165 1,741,165 330,000 330,000 330,000 9,266,819 9,266,819 9,266,819 6,055,177 5,830,319	9,676,535 8,307,394 6,146,663 507,666 1,653,065 94,000 94,000 94,000 (2,415) (12,115) (12,115) (15,293) (436,724) 18,956 43,475 (499,155) 1,741,165 1,741,165 330,000 330,000 330,000 9,372,285 9,372,285 6,052,049 5,827,170
	<u>ENERGY I</u>	Ongoir NFRAST OTO DIVISIO	Adjusted Base NP6001 - CDD TSEP Engineer HB 2 NP6101 - HB 2 Fixed Cost Workers Comp Management Program NP8101 - Increasing 4% Vacancy Savings to 7% PL6002 - CDD Administrative Costs Adjustments HB 2 PL6003 - CDD CDBG Federal Grants Adjustment HB 2 PL6003 - CDD CDBG Federal Grants Adjustment HB 2 RUCTURE PROMOTION & DEVELOPMENT NP5192 - EPDD Energy Division -Reauthorize OTO	General Fund State Special Fund State Special Fund Federal Fund General Fund General Fund State Special Fund State Special Fund Federal Fund General Fund General Fund General Fund State Special Fund Federal Fund Federal Fund Federal Fund General Fund	12,680,359 8,312,746 6,151,332 507,806 1,653,608 94,000 94,000 603 98 181 324 (29,742) (2,412) (12,101) (15,229) 2,561,587 18,701 43,027 2,499,859 1,741,165 1,741,165 330,000 330,000 330,000 330,000 9,266,819 9,266,819 6,055,177 5,830,319 74,858	9,676,535 8,307,394 6,146,663 507,666 1,653,065 94,000 94,000 523 85 157 281 (29,823) (2,415) (12,115) (15,293) (436,724) 18,956 43,475 (499,155) 1,741,165 1,741,165 1,741,165 1,741,165 1,741,165 9,372,285 6,052,049 5,827,170 74,879
	<u>ENERGY I</u>	Ongoir NFRAST OTO DIVISIO	Adjusted Base NP6001 - CDD TSEP Engineer HB 2 NP6101 - HB 2 Fixed Cost Workers Comp Management Program NP8101 - Increasing 4% Vacancy Savings to 7% PL6002 - CDD Administrative Costs Adjustments HB 2 PL6003 - CDD CDBG Federal Grants Adjustment HB 2 PL6003 - CDD CDBG Federal Grants Adjustment HB 2 RUCTURE PROMOTION & DEVELOPMENT NP5192 - EPDD Energy Division -Reauthorize OTO	General Fund State Special Fund State Special Fund Federal Fund General Fund General Fund State Special Fund State Special Fund Federal Fund General Fund General Fund General Fund State Special Fund Federal Fund Federal Fund Federal Fund General Fund	12,680,359 8,312,746 6,151,332 507,806 1,653,608 94,000 94,000 94,000 603 98 181 324 (29,742) (2,412) (12,101) (15,229) 2,561,587 18,701 43,027 2,499,859 1,741,165 1,741,165 330,000 330,000 330,000 330,000 9,266,819 9,266,819 6,055,177 5,830,319 74,858 150,000	9,676,535 8,307,394 6,146,663 507,666 1,653,065 94,000 94,000 523 85 157 281 (29,823) (2,415) (12,115) (15,293) (436,724) 18,956 43,475 (499,155) 1,741,165 330,000 330,000 330,000 9,372,285 9,372,285 6,052,049 5,827,170 74,879 150,000
	<u>ENERGY I</u>	Ongoir NFRAST OTO DIVISIO	Adjusted Base NP6001 - CDD TSEP Engineer HB 2 NP6101 - HB 2 Fixed Cost Workers Comp Management Program NP8101 - Increasing 4% Vacancy Savings to 7% PL6002 - CDD Administrative Costs Adjustments HB 2 PL6003 - CDD CDBG Federal Grants Adjustment HB 2 PL6003 - CDD CDBG Federal Grants Adjustment HB 2 RUCTURE PROMOTION & DEVELOPMENT NP5192 - EPDD Energy Division -Reauthorize OTO	General Fund State Special Fund State Special Fund Federal Fund General Fund General Fund State Special Fund State Special Fund Federal Fund General Fund General Fund General Fund State Special Fund Federal Fund Federal Fund Federal Fund General Fund	12,680,359 8,312,746 6,151,332 507,806 1,653,608 94,000 94,000 603 98 181 324 (29,742) (2,412) (12,101) (15,229) 2,561,587 18,701 43,027 2,499,859 1,741,165 1,741,165 330,000 330,000 330,000 330,000 9,266,819 9,266,819 6,055,177 5,830,319 74,858	9,676,535 8,307,394 6,146,663 507,666 1,653,065 94,000 94,000 523 85 157 281 (29,823) (2,415) (12,115) (15,293) (436,724) 18,956 43,475 (499,155) 1,741,165 1,741,165 1,741,165 1,741,165 1,741,165 9,372,285 6,052,049 5,827,170 74,879

Section	Agoney	Program	ОТО	DP Name	Fund Type	FY 2010	FY 2011
Section	Agency	Fiogram	010	NP7410 - Eliminate Manufactured Home Base Position	runu Type	(92,938)	(92,952)
					General Fund	(92,938)	(92,952)
				NP8101 - Increasing 4% Vacancy Savings to 7%		(11,777)	(11,842)
				NFOTOT - Increasing 4% vacancy Savings to 7%	Federal Fund	(11,189)	(11,249)
					General Fund	(588)	(593)
				PL7405 - HD Administrative Costs Adjustments HB0002		77,909	78,711
				1 E7400 - 110 Administrative Gosto Adjustmento Hibotoz	Federal Fund	59,241	60,045
					General Fund	18,668	18,666
				PL7406 - HD Federal Grants Adjustment HB0002		3,238,203	3,346,107
				121400 115 Foundar Granto Augustinont 1150002	Federal Fund	3,238,203	3,346,107
				RVICES DIVISION		725,648 725,648	725,648 725,648
		-	Ongoir	Adjusted Base		725,648	725,648
					Federal Fund	725,648	725,648
		ΜΟΝΤΑΝΑ	PROMO	OTION DIVISION		775,226	750,000
			Ongoir			775,226	750,000
		•		Adjusted Base		655,258	630,032
					State Special Fund	655,258	630,032
				PL5203 - MPD Private Funds & Audit Adjustments HB0002		119,968	119,968
					State Special Fund	119,968	119,968
	Departme	ent of Military	/ Δffair	s		40,480,218	40,693,641
	Dopartific	AIR NATION				3,924,234	3,944,815
			Ongoir			3,924,234	3,944,815
				Adjusted Base	Federal Fund	3,651,480 3,276,082	3,659,992
					General Fund	375,398	3,284,135 375,857
				NP6101 - Fixed Cost Workers Comp Management Pgm Allocation	Federal Fund	1,330 1,260	1,154 1,093
					General Fund	70	61
				NP8101 - Increasing 4% Vacancy Savings to 7%	Federal Fund	(57,734) (53,795)	(58,065) (54,108)
					General Fund	(3,939)	(3,957)
				PL1301 - Federal Spending Authority for ANG Firefighter OT	Federal Fund	329,254 329,254	341,844 341,844
					rederal rund	329,234	341,044
				PL7101 - Fuel Inflation Reduction		(96)	(110)
					Federal Fund General Fund	(82)	(94) (16)
					General Fund	(14)	(10)
				GUARD PGM		14,222,430	14,459,066
		-	Ongoir	ng Adjusted Base		14,222,430	14,459,066 14,040,025
				Aujusteu base	Federal Fund	13,991,133 12,754,153	12,741,538
					General Fund	1,236,980	1,298,487
				NP6101 - Fixed Cost Workers Comp Managment Pgm Allocation		1,410	1,224
				11 0101 - Fixed Gost Horners Comp managinent Fylli Allocation	Federal Fund	1,410	1,100
					General Fund	142	124
				NP8101 - Increasing 4% Vacancy Savings to 7%		(69,608)	(69,742)
				5.51 morodoning 470 radancy durings to 170	Federal Fund	(63,045)	(63,167)
					General Fund	(6,563)	(6,575)
				PL1201 - Operational Support for New ARNG Facilities		96,199	285,134
				. 2.257 Operational Support for How ARMO Facilities			199,879
					Federal Fund	67,786	
					Federal Fund General Fund	67,786 28,413	85,255
				PI 1202 - 100% Federal Support for National Guard Operations		28,413	85,255
				PL1202 - 100% Federal Support for National Guard Operations			
					General Fund	28,413 209,596 209,596	85,255 209,656 209,656
				PL7101 - Fuel Inflation Reduction	General Fund Federal Fund	28,413 209,596 209,596 (6,300)	85,255 209,656 209,656 (7,231)
					General Fund	28,413 209,596 209,596 (6,300) (5,492)	85,255 209,656 209,656 (7,231) (6,304)
				PL7101 - Fuel Inflation Reduction	General Fund Federal Fund Federal Fund	28,413 209,596 209,596 (6,300) (5,492) (808)	85,255 209,656 209,656 (7,231) (6,304) (927)
				PL7101 - Fuel Inflation Reduction RVICES DIVISION	General Fund Federal Fund Federal Fund	28,413 209,596 209,596 (6,300) (5,492) (808) 876,766	85,255 209,656 209,656 (7,231) (6,304) (927) 873,504
			ZED SE Ongoir	PL7101 - Fuel Inflation Reduction RVICES DIVISION	General Fund Federal Fund Federal Fund	28,413 209,596 209,596 (6,300) (5,492) (808) 876,766	85,255 209,656 209,656 (7,231) (6,304) (927) 873,504 873,504
				PL7101 - Fuel Inflation Reduction RVICES DIVISION ng	General Fund Federal Fund Federal Fund	28,413 209,596 209,596 (6,300) (5,492) (808) 876,766	85,255 209,656 209,656 (7,231) (6,304) (927) 873,504
				PL7101 - Fuel Inflation Reduction RVICES DIVISION ng	General Fund Federal Fund Federal Fund General Fund	28,413 209,596 209,596 (6,300) (5,492) (808) 876,766 876,766 901,363	85,255 209,656 209,656 (7,231) (6,304) (927) 873,504 873,504 898,203
				PL7101 - Fuel Inflation Reduction RVICES DIVISION ng	Federal Fund Federal Fund General Fund Federal Fund	28,413 209,596 209,596 (6,300) (5,492) (808) 876,766 901,363 234,031	85,255 209,656 209,656 (7,231) (6,304) (927) 873,504 873,504 898,203 234,387

Section	Agency	Program O	TO DP Name	Fund Type	FY 2010	FY 2011
			NP8101 - Increasing 4% Vacancy Savings to 7%		(25,049)	(25,088)
			, , ,	Federal Fund	(7,264)	(7,276)
				General Fund	(17,785)	(17,812)
		CHALLENGE			3,272,693	3,270,127
		<u>O</u>	ngoing Adjusted Base		3,272,693 3,193,586	3,270,127 3,191,771
				Federal Fund	1,919,558	1,918,712
				General Fund	1,274,028	1,273,059
			NP6101 - Fixed Cost Workers Comp Management Pgm Allocation		2,499	2,167
				Federal Fund General Fund	1,500 999	1,301 866
				Ocherar i una		
			NP8101 - Increasing 4% Vacancy Savings to 7%	Federal Fund	(64,123) (38,471)	(64,338) (38,605)
				General Fund	(25,652)	(25,733)
			PL201 - Improve ChalleNGE Recruiting Efforts		38,356	38,364
			FEZOT - Improve Challenge Rectuiling Efforts	Federal Fund	23,014	23,018
				General Fund	15,342	15,346
			PL202 - Funding for ChalleNGe 24/7 Overtime		35,000	35,000
			<u> </u>	Federal Fund	21,000	21,000
				General Fund	14,000	14,000
			PL203 - Challenge Mentoring Activity Support		18,833	18,836
				Federal Fund General Fund	11,300 7,533	11,302 7,534
				Contrain una		
			PL204 - Federal Spending Authority for Challenge Training	Federal Fund	50,000 50,000	50,000 50,000
				redetal Fulld	50,000	30,000
			PL7101 - Fuel Inflation Reduction	Fadaral Finad	(1,458)	(1,673)
				Federal Fund General Fund	(876) (582)	(1,006) (667)
		DICACTED 0	EMERCENCY SERVICES		45 647 404	45 590 907
			EMERGENCY SERVICES ngoing		15,617,491 15,617,491	15,580,897 15,580,897
			Adjusted Base	Fordered Freed	2,961,377	2,955,006
				Federal Fund General Fund	1,924,231 946,690	1,921,031 943,520
				State Special Fund	90,456	90,455
			NP2102 - Additional Federal Spending Authority		12,435,390	12,435,455
				Federal Fund	12,435,390	12,435,455
			NP61010 - Fixed Cost Workers Comp Management Pgm Allocation		887	769
				Federal Fund	504	437
				General Fund	383	332
			NP7101 - Fuel Inflation Reduction		(222)	(254)
				Federal Fund General Fund	(144) (71)	(166) (81)
				State Special Fund	(7)	(7)
			NP8101 - Increasing 4% Vacancy Savings to 7%		(41,507)	(41,645)
			The state of the s	Federal Fund	(20,754)	(20,823)
				General Fund	(20,753)	(20,822)
			PL2101 - State Special Revenue Spending Authority		242,029	212,029
				State Special Fund	242,029	212,029
			PL2103 - DES Duty Officer Overtime		19,537	19,537
				Federal Fund General Fund	9,768 9,769	9,768 9,769
				Ochorar i uriu		
			PL2104 - Correct Adjusted Base Funding	Federal Fund	0 (137,396)	0 (137,463)
				General Fund	137,396)	137,463)
		SCHOLARSH	IP PROGRAM		250,000	250,000
			ngoing		250,000	250,000
		_	Adjusted Base	Constitution	250,000	250,000
				General Fund	250,000	250,000
		STARBASE			363,939	363,270
		<u>O</u>	ngoing Adjusted Base		363,939 370,517	363,270 369,861
			- myselva wave	Federal Fund	370,517	369,861
I						

Section	Agency	Program	ОТО	DP Name	Fund Type	FY 2010	FY 2011
				NP6101 - Fixed Cost Workers Comp Managment Pgm Allocation	Federal Fund	81 81	70
					reuerai Fund	81	70
				NP8101 - Increasing 4% Vacancy Savings to 7%		(6,655)	(6,657)
					Federal Fund	(6,655)	(6,657)
				PL7101 - Fuel Inflation Reduction		(4)	(4)
					Federal Fund	(4)	(4)
		VETERAN	S AFFAI	RS PROGRAM		1,952,665	1,951,962
			Ongoir	ng Adjusted Base		1,952,665 1,649,101	1,951,962 1,648,513
				Aujusteu Dase	General Fund	773,458	773,582
					State Special Fund	875,643	874,931
				NP3102 - Expand and Enhance Statewide Veterans Services		121,436	121,525
					General Fund	121,436	121,525
				NP6101 - Fixed Cost Workers Comp Managment Pgm Allocation		1,008	874
					General Fund	887	769
					State Special Fund	121	105
				NP8101 - Increasing 4% Vacancy Savings to 7%		(38,766)	(38,853)
					General Fund	(18,590)	(18,624)
					State Special Fund	(20,176)	(20,229)
				PL3101 - VA Cemetery Operations Support	0	220,405	220,499
					State Special Fund	220,405	220,499
				PL7101 - Fuel Inflation Reduction		(519)	(596)
					General Fund State Special Fund	(2) (517)	(3) (593)
					State Special Fullu		(595)
	Departme	ent of Rever		ME TAXES DIVISION		54,601,658 10,760,738	54,710,579 10,775,148
		BUSINESS	Ongoir			10,760,738	10,775,148
				Adjusted Base		10,664,889	10,691,983
					Federal Fund General Fund	208,200 10,091,248	208,383 10,118,004
					State Special Fund	365,441	365,596
				NP6101 - Fixed Cost Workers Comp Mgmt Program Allocation		4,638	4,022
					Federal Fund	95	83
					General Fund	4,543	3,939
				NP70003 - Reduce Smoking through Tobacco Tax Compliance		177,782	177,951
					State Special Fund	177,782	177,951
				NP7021 - Abondoned Property Program Workload Increase		115,212	103,662
					State Special Fund	115,212	103,662
				NP8101 - Increasing 4% Vacancy Savings to 7%		(259,424)	(260,218)
					Federal Fund	(5,063)	(5,078)
					General Fund State Special Fund	(246,089) (8,272)	(246,845) (8,295)
					openal i und		
				PL70007 - Debt Collection - Child Support Cases	General Fund	57,641 57,641	57,748 57,748
					General i unu	57,041	
		CITIZEN S		S & RESOURCE MANAGEMENT DIVISION		2,194,444 2,194,444	2,197,221 2,197,221
			Ongoir	ng Adjusted Base		2,194,444 2,240,965	2,197,221
					General Fund	2,039,269	2,042,251
					Proprietary State Special Fund	51,461 150,235	51,431 150,307
				NPMAN Fire LOCAL World are One 17 17 17	• • • • • • •	,	
				NP6101 - Fixed Cost Workers Comp Mgmt Program Allocation	General Fund	890 890	772 772
					Jonata and		
				NP8101 - Increasing 4% Vacancy Savings to 7%	General Fund	(47,411) (43,860)	(47,540) (43,982)
					Proprietary	(1,090)	(43,962)
					State Special Fund	(2,461)	(2,467)
		DIRECTOR	'S OFFI	CE		5,979,913	5,831,134
		_	Ongoir	ng		5,979,913	5,831,134
				Adjusted Base	Federal Fund	6,086,769 1,000	5,882,915
					General Fund	5,886,116	5,683,026
					Proprietary State Special Fund	90,577 109,076	90,732 109,157
					State openial rund	100,010	100,107

			HB 2 Detailed Agency Budgets			
Section	Agency	Program OTO	DP Name	Fund Type	FY 2010	FY 2011
			NP6101 - Fixed Cost Workers Comp Mgmt Program Allocation	0 15 1	1,557	1,350
				General Fund State Special Fund	1,525 32	1,322 28
				Otate Opecial i una	52	20
			NP8101 - Increasing 4% Vacancy Savings to 7%		(114,413)	(114,718)
				Federal Fund	(1,704)	(1,709)
				General Fund State Special Fund	(110,657) (2,052)	(110,952) (2,057)
				Ctato Opeolar i ana	(2,002)	(2,007)
			PL10001 - Present Law Base Adjustment - Director's Office		6,000	61,587
				General Fund	6,000	61,587
		INFORMATION TE	CHNOLOGY & PROCESSING DIVISION		13,217,853	13,243,871
		Ongoin			13,217,853	13,243,871
			Adjusted Base		13,206,956	13,230,391
				General Fund Proprietary	12,998,063 76,494	13,021,363 76,629
				State Special Fund	132,399	132,399
			NP6101 - Fixed Cost Workers Comp Mgmt Program Allocation	General Fund	2,773	2,404
				General Fund	2,773	2,404
			NP8101 - Increasing 4% Vacancy Savings to 7%		(138,386)	(138,730)
				General Fund	(136,206)	(136,544)
				Proprietary State Special Fund	(798) (1,382)	(801) (1,385)
				Class Openial Fullu	(1,502)	(1,000)
			PL20001 - Present Law Base Adjustment - Info Tech & Proc		146,510	149,806
				General Fund	146,510	149,806
		LIQUOR CONTROL	DIVISION		2,215,545	2,222,967
		Ongoin	ng		2,215,545	2,222,967
			Adjusted Base		2,266,836	2,274,576
				Proprietary	2,266,836	2,274,576
			NP6101 - Fixed Cost Workers Comp Mgmt Program Allocation		922	799
				Proprietary	922	799
			NIDO404 In accessing 40/ Versions Continue to 70/		(50.040)	(50.400)
			NP8101 - Increasing 4% Vacancy Savings to 7%	Proprietary	(52,213) (52,213)	(52,408) (52,408)
				Торпскату	(32,213)	(32,400)
		PROPERTY ASSES			20,233,165	20,440,238
		Ongoin	ng Adjusted Base		20,233,165 20,478,573	20,440,238 20,527,704
			Aujusteu base	General Fund	20,414,078	20,463,234
				State Special Fund	64,495	64,470
			NDC404 Fixed Cost Western Comm Marret Presurem Allegation		0.007	0.504
			NP6101 - Fixed Cost Workers Comp Mgmt Program Allocation	General Fund	9,807 9,807	8,504 8,504
				General i unu	9,007	0,304
			NP8101 - Increasing 4% Vacancy Savings to 7%		(492,486)	(494,041)
				General Fund	(492,486)	(494,041)
			PL7101 - Fuel Inflation Reduction		(678)	(778)
				General Fund	(678)	(778)
			PLOCOCA Proceed Love Procedure To Table 1			
			PL80001 - Present Law Base Adjustment - Property Assessment	General Fund	115,667	142,290
				General Fulla	115,667	142,290
1						
			PL80002 - Improving Property Appraisal Accuracy		122,282	256,559
			PL80002 - Improving Property Appraisal Accuracy	General Fund	122,282 122,282	256,559 256,559
	Governor'	's Office	PL80002 - Improving Property Appraisal Accuracy	General Fund	122,282	256,559
	Governor'	's Office AIR TRANSPORTA		General Fund		
			ATION PROGRAM	General Fund	122,282 6,186,244 342,368 342,368	256,559 6,023,972 262,724 262,724
		AIR TRANSPORTA	ATION PROGRAM		122,282 6,186,244 342,368 342,368 280,320	256,559 6,023,972 262,724 262,724 282,864
		AIR TRANSPORTA	ATION PROGRAM	General Fund	122,282 6,186,244 342,368 342,368 280,320 272,320	256,559 6,023,972 262,724 262,724 282,864 274,864
		AIR TRANSPORTA	ATION PROGRAM Adjusted Base		122,282 6,186,244 342,368 342,368 280,320 272,320 8,000	256,559 6,023,972 262,724 262,724 282,864 274,864 8,000
		AIR TRANSPORTA	ATION PROGRAM	General Fund State Special Fund	122,282 6,186,244 342,368 342,368 280,320 272,320 8,000 (3,365)	256,559 6,023,972 262,724 262,724 282,864 274,864 8,000 (3,398)
		AIR TRANSPORTA	ATION PROGRAM Adjusted Base	General Fund	122,282 6,186,244 342,368 342,368 280,320 272,320 8,000	256,559 6,023,972 262,724 262,724 282,864 274,864 8,000
		AIR TRANSPORTA	ATION PROGRAM Adjusted Base	General Fund State Special Fund	122,282 6,186,244 342,368 342,368 280,320 272,320 8,000 (3,365)	256,559 6,023,972 262,724 262,724 282,864 274,864 8,000 (3,398)
		AIR TRANSPORTA	ATION PROGRAM Adjusted Base NP8101 - Increasing 4% Vacancy Savings to 7%	General Fund State Special Fund	122,282 6,186,244 342,368 342,368 280,320 272,320 8,000 (3,365) (3,365)	256,559 6,023,972 262,724 262,724 282,864 274,864 8,000 (3,398) (3,398)
		AIR TRANSPORTA	ATION PROGRAM Adjusted Base NP8101 - Increasing 4% Vacancy Savings to 7% PL3 - Aircraft Maintenance - Biennial	General Fund State Special Fund General Fund	122,282 6,186,244 342,368 342,368 280,320 272,320 8,000 (3,365) (3,365) 80,000	256,559 6,023,972 262,724 262,724 282,864 274,864 8,000 (3,398) (3,398) 0
		AIR TRANSPORTA	ATION PROGRAM Adjusted Base NP8101 - Increasing 4% Vacancy Savings to 7%	General Fund State Special Fund General Fund General Fund	122,282 6,186,244 342,368 342,368 280,320 272,320 8,000 (3,365) (3,365) 80,000 80,000 (14,587)	256,559 6,023,972 262,724 262,724 282,864 274,864 8,000 (3,398) (3,398) 0 0 (16,742)
		AIR TRANSPORTA	ATION PROGRAM Adjusted Base NP8101 - Increasing 4% Vacancy Savings to 7% PL3 - Aircraft Maintenance - Biennial	General Fund State Special Fund General Fund	122,282 6,186,244 342,368 342,368 280,320 272,320 8,000 (3,365) (3,365) 80,000	256,559 6,023,972 262,724 262,724 282,864 274,864 8,000 (3,398) (3,398) 0
		AIR TRANSPORTA Ongoin	ATION PROGRAM Adjusted Base NP8101 - Increasing 4% Vacancy Savings to 7% PL3 - Aircraft Maintenance - Biennial	General Fund State Special Fund General Fund General Fund	122,282 6,186,244 342,368 342,368 280,320 272,320 8,000 (3,365) (3,365) 80,000 80,000 (14,587) (14,587) 432,152	256,559 6,023,972 262,724 262,724 282,864 274,864 8,000 (3,398) (3,398) 0 (16,742) (16,742) 346,001
		AIR TRANSPORTA Ongoin	ATION PROGRAM Adjusted Base NP8101 - Increasing 4% Vacancy Savings to 7% PL3 - Aircraft Maintenance - Biennial PL7101 - Fuel Inflation Reduction RVICES PROGRAM	General Fund State Special Fund General Fund General Fund	122,282 6,186,244 342,368 342,368 280,320 272,320 8,000 (3,365) (3,365) 80,000 80,000 (14,587) (14,587) 432,152 346,637	256,559 6,023,972 262,724 262,724 282,864 274,864 8,000 (3,398) 0 0 (16,742) (16,742) 346,001 308,181
		AIR TRANSPORTA Ongoin	ATION PROGRAM Adjusted Base NP8101 - Increasing 4% Vacancy Savings to 7% PL3 - Aircraft Maintenance - Biennial PL7101 - Fuel Inflation Reduction RVICES PROGRAM	General Fund State Special Fund General Fund General Fund	122,282 6,186,244 342,368 342,368 280,320 272,320 8,000 (3,365) (3,365) 80,000 80,000 (14,587) (14,587) 432,152	256,559 6,023,972 262,724 262,724 282,864 274,864 8,000 (3,398) (3,398) 0 0 (16,742) (16,742) 346,001

on Agency		HB 2 Detailed Agency Budgets			
	y Program OTO	DP Name	Fund Type	FY 2010	FY 2011
		NP5 - Workers Compensation Management Program		2,153	1,867
		TO Workers compensation management riogram	General Fund	2,153	1,867
		NP8101 - Increasing 4% Vacancy Savings to 7%	Cananal Frend	(8,558)	(8,569
			General Fund	(8,558)	(8,569
	ото			85,515	37,820
		PL6 - Maintain Computer Replacement Schedule - OTO	0 15 1	85,515	37,820
			General Fund	85,515	37,820
	CITIZENS' ADVOC	ATE OFFICE		97,508	97,604
	Ongoi			97,508	97,604
		Adjusted Base	Cananal Frend	100,261	100,36
			General Fund State Special Fund	75,761 24,500	75,86 24,50
			Ctate Openair and	2.,000	2 1,00
		NP8101 - Increasing 4% Vacancy Savings to 7%		(2,753)	(2,75
			General Fund	(2,753)	(2,75)
	COORDINATOR O	F INDIAN AFFAIRS		177,688	178,22
	Ongoi	•		177,688	178,22
		Adjusted Base	Cananal Frend	177,246	177,78
			General Fund	177,246	177,78
		NP8101 - Increasing 4% Vacancy Savings to 7%		(4,558)	(4,56
			General Fund	(4,558)	(4,56
		DL2 Coordinates of Indian Affairs Operating Budget		E 000	5,00
		PL2 - Coordinator of Indian Affairs Operating Budget	General Fund	5,000 5,000	5,00
			Concrair and	0,000	0,000
	EXECUTIVE OFFICE			2,644,692	2,646,92
	Ongoi	ng Adjusted Base		2,644,692 2,694,036	2,646,92
		Aujusteu base	General Fund	2,694,036	2,696,30 2,696,30
			Contorur and	2,001,000	2,000,00
		NP8101 - Increasing 4% Vacancy Savings to 7%		(49,344)	(49,38
			General Fund	(49,344)	(49,38
	GOVERNOR'S RE	SIDENCE OPERATIONS		111,784	112,10
	Ongoi	ng		86,784	87,10
		Adjusted Base		88,421	88,74
			General Fund	88,421	88,74
		NP8101 - Increasing 4% Vacancy Savings to 7%		(1,637)	(1,63
		NPช1U1 - Increasing 4% Vacancy Savings to 7%	General Fund	(1,637) (1,637)	
	OTO	NPช1U1 - Increasing 4% Vacancy Savings to 7%	General Fund	(1,637)	(1,63
	<u>ото</u>	NP8101 - Increasing 4% Vacancy Savings to 7% NP7 - Executive Residence - OTO	General Fund		25,000
	<u>ото</u>		General Fund General Fund	(1,637) 25,000	25,00 25,00
		NP7 - Executive Residence - OTO		(1,637) 25,000 25,000 25,000	25,000 25,000 25,000
	LIEUTENANT GOV	NP7 - Executive Residence - OTO /ERNOR'S OFFICE		25,000 25,000 25,000 25,000 346,889	25,00 25,00 25,00 25,00
		NP7 - Executive Residence - OTO /ERNOR'S OFFICE		(1,637) 25,000 25,000 25,000	25,000 25,000 25,000 25,000 347,160
	LIEUTENANT GOV	NP7 - Executive Residence - OTO /ERNOR'S OFFICE ng		25,000 25,000 25,000 25,000 346,889 346,889	25,00 25,00 25,00 25,00 347,16 347,16 353,20
	LIEUTENANT GOV	NP7 - Executive Residence - OTO /ERNOR'S OFFICE ng Adjusted Base	General Fund	25,000 25,000 25,000 25,000 346,889 346,889 352,916 352,916	25,00 25,00 25,00 25,00 347,16 347,16 353,20
	LIEUTENANT GOV	NP7 - Executive Residence - OTO /ERNOR'S OFFICE ng	General Fund General Fund	25,000 25,000 25,000 25,000 346,889 346,889 352,916 352,916 (6,027)	25,00 25,00 25,00 25,00 347,16 347,16 353,20 (6,03
	LIEUTENANT GO\ Ongoir	NP7 - Executive Residence - OTO VERNOR'S OFFICE ng Adjusted Base NP8101 - Increasing 4% Vacancy Savings to 7%	General Fund	25,000 25,000 25,000 25,000 346,889 346,889 352,916 352,916 (6,027) (6,027)	(1,63 25,00 25,00 25,00 347,16 347,16 353,20 (6,03 (6,03
	LIEUTENANT GOV Ongoin	NP7 - Executive Residence - OTO VERNOR'S OFFICE Ing Adjusted Base NP8101 - Increasing 4% Vacancy Savings to 7% ITIES BD VISITORS	General Fund General Fund	25,000 25,000 25,000 25,000 346,889 346,889 352,916 352,916 (6,027) (6,027)	25,00 25,00 25,00 25,00 347,16 353,20 353,20 (6,03 387,88
	LIEUTENANT GO\ Ongoir	NP7 - Executive Residence - OTO /ERNOR'S OFFICE ng Adjusted Base NP8101 - Increasing 4% Vacancy Savings to 7% ITIES BD VISITORS	General Fund General Fund	25,000 25,000 25,000 25,000 346,889 346,889 352,916 352,916 (6,027) (6,027) 387,531	25,00 25,00 25,00 25,00 347,16 347,16 353,20 (6,03 (6,03 387,88 387,88
	LIEUTENANT GOV Ongoin	NP7 - Executive Residence - OTO VERNOR'S OFFICE Ing Adjusted Base NP8101 - Increasing 4% Vacancy Savings to 7% ITIES BD VISITORS	General Fund General Fund General Fund	25,000 25,000 25,000 25,000 346,889 352,916 352,916 (6,027) (6,027) 387,531 387,531 392,496	(1,63 25,00 25,00 25,00 347,16 347,16 353,20 (6,03 (6,03 387,88 392,86
	LIEUTENANT GOV Ongoin	NP7 - Executive Residence - OTO VERNOR'S OFFICE Ing Adjusted Base NP8101 - Increasing 4% Vacancy Savings to 7% ITIES BD VISITORS Ing Adjusted Base	General Fund General Fund	(1,637) 25,000 25,000 25,000 25,000 346,889 346,889 352,916 352,916 (6,027) (6,027) 387,531 387,531 392,496	25,00 25,00 25,00 25,00 347,16 347,16 353,20 (6,03 387,88 392,86 392,86
	LIEUTENANT GOV Ongoin	NP7 - Executive Residence - OTO /ERNOR'S OFFICE ng Adjusted Base NP8101 - Increasing 4% Vacancy Savings to 7% ITIES BD VISITORS	General Fund General Fund General Fund General Fund	(1,637) 25,000 25,000 25,000 346,889 346,889 352,916 352,916 (6,027) (6,027) (6,027) 387,531 387,531 392,496 392,496 (9,965)	(1,63 25,00 25,00 25,00 347,16 347,16 353,20 353,20 (6,03 387,88 392,86 392,86 (9,97)
	LIEUTENANT GOV Ongoin	NP7 - Executive Residence - OTO VERNOR'S OFFICE Ing Adjusted Base NP8101 - Increasing 4% Vacancy Savings to 7% ITIES BD VISITORS Ing Adjusted Base	General Fund General Fund General Fund	(1,637) 25,000 25,000 25,000 25,000 346,889 346,889 352,916 352,916 (6,027) (6,027) 387,531 387,531 392,496	(1,63 25,00 25,00 25,00 347,16 347,16 353,20 353,20 (6,03 387,88 392,86 392,86 (9,97)
	LIEUTENANT GOV Ongoin	NP7 - Executive Residence - OTO VERNOR'S OFFICE Ing Adjusted Base NP8101 - Increasing 4% Vacancy Savings to 7% ITIES BD VISITORS Ing Adjusted Base	General Fund General Fund General Fund General Fund	(1,637) 25,000 25,000 25,000 346,889 346,889 352,916 352,916 (6,027) (6,027) (6,027) 387,531 387,531 392,496 392,496 (9,965)	(1,63) 25,000 25,000 25,000 347,16: 347,16: 353,200 (6,03) (6,03) 387,88: 392,86: 392,86: (9,97)
	LIEUTENANT GOV Ongoin	NP7 - Executive Residence - OTO /ERNOR'S OFFICE Ing Adjusted Base NP8101 - Increasing 4% Vacancy Savings to 7% ITIES BD VISITORS Ing Adjusted Base NP8101 - Increasing 4% Vacancy Savings to 7%	General Fund General Fund General Fund General Fund	(1,637) 25,000 25,000 25,000 25,000 346,889 346,889 352,916 352,916 (6,027) (6,027) 387,531 387,531 392,496 392,496 (9,965)	(1,63 25,00 25,00 25,00 347,16 347,16 353,20 (6,03 (6,03 387,88 392,86 392,86 (9,97) (9,97)
	LIEUTENANT GOV Ongoin MENTAL DISABIL Ongoin	NP7 - Executive Residence - OTO VERNOR'S OFFICE Ing Adjusted Base NP8101 - Increasing 4% Vacancy Savings to 7% ITIES BD VISITORS Ing Adjusted Base NP8101 - Increasing 4% Vacancy Savings to 7% PL4 - Mental Health Ombudsman Operating	General Fund General Fund General Fund General Fund	(1,637) 25,000 25,000 25,000 346,889 346,889 352,916 352,916 (6,027) (6,027) 387,531 387,531 392,496 (9,965) (9,965) 5,000 5,000	(1,63 25,00 25,00 25,00 347,16 347,16 353,20 (6,03 387,88 392,86 392,86 (9,97 (9,97
	MENTAL DISABIL Ongoin	NP7 - Executive Residence - OTO VERNOR'S OFFICE Ing Adjusted Base NP8101 - Increasing 4% Vacancy Savings to 7% ITIES BD VISITORS Ing Adjusted Base NP8101 - Increasing 4% Vacancy Savings to 7% PL4 - Mental Health Ombudsman Operating ROGRAM PLANNING	General Fund General Fund General Fund General Fund	(1,637) 25,000 25,000 25,000 25,000 346,889 346,889 352,916 352,916 (6,027) (6,027) 387,531 392,496 392,496 (9,965) (9,965) (9,965) 5,000 5,000 1,645,632	(1,63 25,00 25,00 25,00 347,16 353,20 353,20 (6,03 387,88 392,86 392,86 (9,97) (9,97) 5,00 1,645,34
	LIEUTENANT GOV Ongoin MENTAL DISABIL Ongoin	NP7 - Executive Residence - OTO VERNOR'S OFFICE Ing Adjusted Base NP8101 - Increasing 4% Vacancy Savings to 7% ITIES BD VISITORS Ing Adjusted Base NP8101 - Increasing 4% Vacancy Savings to 7% PL4 - Mental Health Ombudsman Operating ROGRAM PLANNING	General Fund General Fund General Fund General Fund	(1,637) 25,000 25,000 25,000 346,889 346,889 352,916 352,916 (6,027) (6,027) 387,531 387,531 392,496 (9,965) (9,965) 5,000 5,000	(1,63 25,00 25,00 25,00 347,16 347,16 353,20 (6,03 387,88 387,88 392,86 392,86 (9,97) (9,97) 5,00 1,645,34
	MENTAL DISABIL Ongoin	NP7 - Executive Residence - OTO VERNOR'S OFFICE Ing Adjusted Base NP8101 - Increasing 4% Vacancy Savings to 7% ITIES BD VISITORS Ing Adjusted Base NP8101 - Increasing 4% Vacancy Savings to 7% PL4 - Mental Health Ombudsman Operating ROGRAM PLANNING ING	General Fund General Fund General Fund General Fund	(1,637) 25,000 25,000 25,000 25,000 346,889 346,889 352,916 352,916 (6,027) (6,027) 387,531 387,531 392,496 392,496 (9,965) (9,965) 5,000 1,645,632 1,645,632	(1,63 25,00 25,00 25,00 347,16 347,16 353,20 (6,03 387,88 387,88 392,86 392,86 (9,97 (9,97 5,00 1,645,34 1,645,34
	MENTAL DISABIL Ongoin	NP7 - Executive Residence - OTO VERNOR'S OFFICE Ing Adjusted Base NP8101 - Increasing 4% Vacancy Savings to 7% ITIES BD VISITORS Ing Adjusted Base NP8101 - Increasing 4% Vacancy Savings to 7% PL4 - Mental Health Ombudsman Operating ROGRAM PLANNING Ing Adjusted Base	General Fund General Fund General Fund General Fund General Fund	(1,637) 25,000 25,000 25,000 25,000 346,889 346,889 352,916 (6,027) (6,027) 387,531 387,531 392,496 (9,965) (9,965) 5,000 1,645,632 1,645,632 1,692,022	(1,63 25,00 25,00 25,00 347,16 347,16 353,20 353,20 (6,03 387,88 392,86 392,86 (9,97 (9,97) 5,00 1,645,34 1,676,78
	MENTAL DISABIL Ongoin	NP7 - Executive Residence - OTO VERNOR'S OFFICE Ing Adjusted Base NP8101 - Increasing 4% Vacancy Savings to 7% ITIES BD VISITORS Ing Adjusted Base NP8101 - Increasing 4% Vacancy Savings to 7% PL4 - Mental Health Ombudsman Operating ROGRAM PLANNING ING	General Fund General Fund General Fund General Fund General Fund General Fund	(1,637) 25,000 25,000 25,000 25,000 346,889 346,889 352,916 352,916 (6,027) (6,027) 387,531 387,531 392,496 (9,965) (9,965) (9,965) 5,000 1,645,632 1,645,632 1,692,022 (46,390)	(1,63 25,00 25,00 25,00 347,16 347,16 353,20 (6,03 387,88 392,86 392,86 (9,97 (9,97 5,00 5,00 1,645,34 1,676,78 1,676,78 (46,43
	MENTAL DISABIL Ongoin	NP7 - Executive Residence - OTO VERNOR'S OFFICE Ing Adjusted Base NP8101 - Increasing 4% Vacancy Savings to 7% ITIES BD VISITORS Ing Adjusted Base NP8101 - Increasing 4% Vacancy Savings to 7% PL4 - Mental Health Ombudsman Operating ROGRAM PLANNING Ing Adjusted Base	General Fund General Fund General Fund General Fund General Fund	(1,637) 25,000 25,000 25,000 25,000 346,889 346,889 352,916 (6,027) (6,027) 387,531 387,531 392,496 (9,965) (9,965) 5,000 1,645,632 1,645,632 1,692,022	(1,63: 25,000 25,000 25,000 347,16: 347,16: 353,20: (6,03: 387,88: 392,86: 392,86: (9,97: 5,000 5,000 1,645,34' 1,676,78: (46,43:
	MENTAL DISABIL Ongoin	NP7 - Executive Residence - OTO VERNOR'S OFFICE Ing Adjusted Base NP8101 - Increasing 4% Vacancy Savings to 7% ITIES BD VISITORS Ing Adjusted Base NP8101 - Increasing 4% Vacancy Savings to 7% PL4 - Mental Health Ombudsman Operating ROGRAM PLANNING Ing Adjusted Base	General Fund General Fund General Fund General Fund General Fund General Fund General Fund	(1,637) 25,000 25,000 25,000 25,000 346,889 346,889 352,916 352,916 (6,027) (6,027) 387,531 387,531 392,496 392,496 (9,965) (9,965) 5,000 5,000 1,645,632 1,645,632 1,692,022 (46,390) (46,390)	(1,634 (1,635) (1,635) (1,635) (1,635) (25,000) (25,000) (347,164 (347,164) (353,200) (353,200) (6,03) (6,03) (6,03) (387,884) (39,975) (9,975) (9,975) (9,975) (9,975) (1,645,341) (1,645,341) (1,645,341) (1,645,341) (1,646,437) (46,437) (46,437)
	MENTAL DISABIL Ongoin	NP7 - Executive Residence - OTO /ERNOR'S OFFICE Ing Adjusted Base NP8101 - Increasing 4% Vacancy Savings to 7% ITIES BD VISITORS Ing Adjusted Base NP8101 - Increasing 4% Vacancy Savings to 7% PL4 - Mental Health Ombudsman Operating ROGRAM PLANNING Ing Adjusted Base NP8101 - Increasing 4% Vacancy Savings to 7%	General Fund General Fund General Fund General Fund General Fund General Fund	(1,637) 25,000 25,000 25,000 25,000 346,889 346,889 352,916 352,916 (6,027) (6,027) 387,531 392,496 392,496 (9,965) (9,965) 5,000 5,000 1,645,632 1,645,632 1,692,022 1,692,022 (46,390) (46,390)	(1,63: 25,000 25,000 25,000 347,16: 347,16: 353,200 (6,03: (6,03: 387,88: 392,86: 392,86: (9,97: (9,97: 5,000 5,000 1,645,34' 1,676,78: (46,43' (46,43'

				nb 2 Detailed Agency Budgets			
Section	Agency	Program	ОТО	DP Name	Fund Type	FY 2010	FY 2011
1	- '	_		ARDS DIVISION	**	14,746,679	14,729,919
			Ongoin			14,676,679	14,659,919
1				Adjusted Base		12,098,483	12,129,359
					State Special Fund	12,098,483	12,129,359
				NP501 - BSD - Funding Switch		1,831,310	1,835,900
					State Special Fund	1,831,310	1,835,900
				NETTO DE LA ANTINE DE LA DE		444.004	(44.004)
				NP502 - Sunset the Athletics Licensing Program		(41,081)	(41,081)
					State Special Fund	(41,081)	(41,081)
				ND500 PSD IT Support Specialist ETE		66 306	63,336
				NP509 - BSD IT Support Specialist FTE	State Special Fund	66,286 66,286	
					State Special Fullu	00,200	63,336
				NP510 - BSD Central Cashier FTE		74,453	69,156
				THE OTT DOD COMMON THE	State Special Fund	74,453	69,156
					otato oposiai i ana	,	55,155
				NP8101 - Increasing 4% Vacancy Savings to 7%		(199,443)	(200,220)
					State Special Fund	(199,443)	(200,220)
							, ,
				PL503 - Administration General Operating Increase		71,483	63,468
					State Special Fund	71,483	63,468
				PL504 - Health Care Licensing Bureau Operating Increases		388,126	372,696
1					State Special Fund	388,126	372,696
1				DI FOE POLD Conoral Operating In-		207 472	257 552
1				PL505 - BOLB General Operating Increase	State Consist First	267,173	257,552
1					State Special Fund	267,173	257,552
				PL506 - Weights and Measures Bureau Operating Increase		22,670	22,452
1				1 2000 Troiging and measures bureau Operating increase	State Special Fund	22,670	22,452
1					Glate Opecial Fullu	22,010	22,402
				PL507 - Building Codes General Operating Increase		141,672	138,324
				g pg	State Special Fund	141,672	138,324
						,•.=	,
				PL7101 - Fuel Inflation Reduction		(44,453)	(51,023)
1					State Special Fund	(44,453)	(51,023)
1					•		
1			ото	NAME OF THE OWNER OWNER OF THE OWNER		70,000	70,000
1				NP511 - BSD Restore Legal Contingency Fund - OTO	0:	70,000	70,000
					State Special Fund	70,000	70,000
1		COMMISSI	IONEDIS	OFFICE/CSD		1,642,064	1,645,552
1		COMMISS					1,645,552 1,645,552
1			Ongoin	g Adjusted Base		1,642,064 1,632,245	1,645,552 1,637,888
1					Federal Fund	554,697	556,827
1					General Fund	256,197	257,169
1					Proprietary	86,796	86,966
1					State Special Fund	734,555	736,926
						- ,	,
				NP8101 - Increasing 4% Vacancy Savings to 7%		(39,721)	(39,842)
1					Federal Fund	(12,816)	(12,864)
1					General Fund	(7,546)	(7,573)
1					Proprietary	(2,384)	(2,387)
					State Special Fund	(16,975)	(17,018)
1				DI 204 CSD Conoral Operation Increase		40.540	47.540
1				PL301 - CSD General Operating Increase	Fadard Ford	49,546	47,512
1					Federal Fund	13,709	13,051
1					General Fund Proprietary	9,899 3,378	9,431 3,258
					State Special Fund	22,560	21,772
					State Special Fulld	22,000	21,172
1				PL7101 - Fuel Inflation Reduction		(6)	(6)
1					Federal Fund	(3)	(3)
1					General Fund	(1)	(1)
1					State Special Fund	(2)	(2)
					•	. ,	. ,
		EMPLOYM	ENT RE	LATIONS DIVISION		11,881,636	11,890,331
1			Ongoin			11,881,636	11,890,331
1				Adjusted Base		11,587,160	11,616,990
1					Federal Fund	653,139	655,407
					General Fund	1,182,066	1,184,704
1					State Special Fund	9,751,955	9,776,879
1				ND402 WorkCofeRIT Cofety Initiative		000 040	007.07
1				NP402 - WorkSafeMT - Safety Initiative	0/-/- 0	236,248	227,375
1					State Special Fund	236,248	227,375
				ND8101 - Increasing 4% Vacancy Sovings to 7%		(227 0E7)	(220 660)
1				NP8101 - Increasing 4% Vacancy Savings to 7%	Fodoral Firm 1	(237,957)	(238,668)
1					Federal Fund General Fund	(10,862)	(10,890)
1						(32,027)	(32,106)
1					State Special Fund	(195,068)	(195,672)

			HB 2 Detailed Agency Budgets			
Section	Agency	Program OTO	DP Name	Fund Type	FY 2010	FY 2011
			PL401 - ERD General Operating Increase		296,266	284,726
I				Federal Fund	14,603	13,962
				General Fund	38,348	36,834
				State Special Fund	243,315	233,930
				State Opecial I dild	240,010	200,000
			PL7101 - Fuel Inflation Reduction		(81)	(92)
			FL/101 - Fuel Illiation Reduction	Friday I Francis		
				Federal Fund	(9)	(10)
				General Fund	(7)	(8)
				State Special Fund	(65)	(74)
		OFFICE OF COMM	IUNITY SERVICES		2,918,570	2,919,581
		Ongoi	ng		2,918,570	2,919,581
			Adjusted Base		2,926,158	2,927,192
				Federal Fund	2,761,875	2,762,851
				General Fund	125,256	125,314
				State Special Fund	39,027	39,027
				·		,
			NP8101 - Increasing 4% Vacancy Savings to 7%		(7,582)	(7,604)
			, ,	Federal Fund	(4,777)	(4,791)
				General Fund	(2,805)	(2,813)
				Conorai i una	(2,000)	(2,010)
			PL7101 - Fuel Inflation Reduction		(6)	(7)
			. 2	Endoral Fund		
I				Federal Fund	(6)	(7)
I		LINEMBI OVACETT	INCUDANCE DIV		40.074.774	40.405.404
I		UNEMPLOYMENT			12,274,771	12,125,431
I		Ongoi	•		12,111,071	12,125,431
I			Adjusted Base		12,132,758	12,158,506
				Federal Fund	10,186,640	10,212,388
				State Special Fund	1,946,118	1,946,118
			NP203 - UI Funding Switch		0	0
				Federal Fund	(1,400,000)	(1,700,000)
				State Special Fund	1,400,000	1,700,000
				State Operation and	1,100,000	.,. 00,000
			NP8101 - Increasing 4% Vacancy Savings to 7%		(251,726)	(252,450)
			141 0101 - Incicasing 470 vacancy davings to 170	Fadaral Frond		
				Federal Fund	(251,726)	(252,450)
			PLOOF III Comment Comment in the Institute of the Institu		000 000	040.405
			PL201 - UI General Operating Increase		230,083	219,425
				Federal Fund	172,563	164,569
				State Special Fund	57,520	54,856
			PL7101 - Fuel Inflation Reduction		(44)	(50)
				Federal Fund	(37)	(42)
				State Special Fund	(7)	(8)
				·		` '
		ото			163,700	0
			NP204 - UI Parking & Building Repair Bien - OTO		163,700	0
				Federal Fund	30,000	0
				State Special Fund	133,700	0
				State Opecial I dila	100,700	O .
		WORKERS COMP	ENSATION COURT		654,206	655,864
I						
I		Ongoi			654,206	655,864
I			Adjusted Base	01-1-0	575,026	575,488
I				State Special Fund	575,026	575,488
I						
			NP8101 - Increasing 4% Vacancy Savings to 7%		(13,477)	(13,483)
I				State Special Fund	(13,477)	(13,483)
I						ĺ
I			NP902 - Judicial Clerical Clerk FTE		53,968	54,303
I				State Special Fund	53,968	54,303
I				,	,	,
I			PL901 - Workers Comp Court Operating Increase		38,689	39,556
			, y	State Special Fund	38,689	39,556
I				otato openiai i unu	50,000	33,330
		WORKFORCE SEI	RVICES DIVISION		27,723,127	27,765,846
I						
I		Ongoi			27,723,127	27,765,846
I			Adjusted Base		26,869,155	26,935,839
I				Federal Fund	18,257,045	18,300,160
I				General Fund	783,314	784,568
I				State Special Fund	7,828,796	7,851,111
I						
I			NP102 - 21st Century Workforce		675,000	675,000
I				General Fund	275,000	275,000
I				State Special Fund	400,000	400,000
I				•	•	
I			NP8101 - Increasing 4% Vacancy Savings to 7%		(506,080)	(508,016)
			<u> </u>	Federal Fund	(205,136)	(205,908)
I				General Fund	(15,959)	(205,908)
I				State Special Fund		
I				State Special Fulld	(284,985)	(286,102)
I			DI 404 MCD Conoral Organia Income		COE 100	000 45-
I			PL101 - WSD General Operating Increase		685,430	663,457
				Federal Fund	451,565	434,486

n Agenc		HB 2 Detailed Agency Budgets			
	y Program OTO	DP Name	Fund Type	FY 2010	FY 2011
			General Fund	16,478	15,6
			State Special Fund	217,387	213,3
		PL7101 - Fuel Inflation Reduction		(378)	(4
			Federal Fund	(253)	(2
			General Fund	(7)	
			State Special Fund	(118)	(1
l aniela	tive Branch			14,584,326	1/ 120 (
Legisia	tive Branch AUDIT & EXAMINA	ATION		14,584,326 4,040,210	14,129,0 4,063 ,4
	Ongoir			4,040,210	4,063,4
	Oligon	Adjusted Base		4,040,210	4,053,4
			General Fund	2,273,564	2,384,1
			State Special Fund	1,749,027	1,669,2
			•		
		PL7 - Program Operations, Audit & Examination Program		17,619	10,1
			General Fund	9,786	2,2
			State Special Fund	7,833	7,8
	FIGORI ANIAL VOIC	0.0 DEVIEW		4 700 074	4 740
	FISCAL ANALYSIS			1,702,271	1,748,1
	Ongoir	•		1,702,271	1,748,1
		Adjusted Base	Conoral Fund	1,702,271	1, 703 ,1
			General Fund	1,702,271	1,703,1
		PL6 - Program Operations, Legislative Fiscal Division		0	45,0
		1 20 1 rogram operations, Legislative i isoal Division	General Fund	0	45, 0
			General Fund	U	45,0
	LEGIS. COMMITTE	EES & ACTIVITIES		865,628	414,1
	Ongoir			865,628	414,1
	<u> Oligon</u>	Adjusted Base		529,014	427,9
		•	General Fund	529,014	427,9
				,-	,-
		PL5 - Program Operations, Committees & Activities Prog		336,614	(13,8
			General Fund	336,614	(13,8
	LEGISLATIVE SER			7,976,217	7,903,2
	Ongoir			7,976,217	7,903,2
		Adjusted Base	0	6,837,419	6,897,4
			General Fund	5,929,396	6,253,2
			State Special Fund	908,023	644,2
		NP2 - Systems Analyst FTE and Contracted Srv Reduction		(41,362)	77,6
		Systems / mayor . 12 and contracted of the duction	General Fund	(41,362)	77,6
			Contoral Fund	(71,302)	11,0
		NP3 - TVMT Consolidation of Funding & Transmission		528,288	666,8
			General Fund	528,288	666,8
				,	
		NP6101 - Fixed Cost Workers Comp Mgmt Program Allocation		8,150	8,1
			General Fund	8,150	8,1
		PL1 - Program Operations, Legislative Services Division		643,722	253,0
			Conoral Fund		
			General Fund	619,974	
			State Special Fund	619,974 23,748	
Montan	a Consensus Counci	1		23,748	
Montan	na Consensus Counci			23,748	
Montan	MT CONSENSUS (COUNCIL		23,748	
Montan		COUNCIL ng		23,748 0 0 0	(294,5
Montan	MT CONSENSUS (COUNCIL		23,748 0 0 0 204,310	(294,5 204, 3
Montan	MT CONSENSUS (COUNCIL ng	State Special Fund	23,748 0 0 0	(294,5 204, 3 76,0
Montan	MT CONSENSUS (COUNCIL ng	State Special Fund General Fund	23,748 0 0 0 204,310 76,016	(294,5 204, 3 76,0
Montan	MT CONSENSUS (COUNCIL ng	State Special Fund General Fund	23,748 0 0 0 204,310 76,016	204,5 204,5 76, 128,3
Montan	MT CONSENSUS (COUNCIL ng Adjusted Base	State Special Fund General Fund State Special Fund General Fund	23,748 0 0 204,310 76,016 128,294	204,5 76,6 128,5 (204,6 (76,6
Montan	MT CONSENSUS (COUNCIL ng Adjusted Base	State Special Fund General Fund State Special Fund	23,748 0 0 204,310 76,016 128,294 (204,310)	204,: 204,: 76,: 128,: (204,: (76,:
	MT CONSENSUS (Ongoir	COUNCIL ng Adjusted Base	State Special Fund General Fund State Special Fund General Fund	23,748 0 0 0 204,310 76,016 128,294 (204,310) (76,016) (128,294)	204,5 76,6 128,3 (204,5 (76,6 (128,5
	MT CONSENSUS (Ongoin	COUNCIL ng Adjusted Base NP1 - Eliminate Montana Consensus Council Budget	State Special Fund General Fund State Special Fund General Fund	23,748 0 0 0 204,310 76,016 128,294 (204,310) (76,016) (128,294) 165,000	204,5 204,3 76,0 128,3 (76,0 (128,3 140,0
	MT CONSENSUS O Ongoin ary of State BUSINESS & GOV	COUNCIL ng Adjusted Base	State Special Fund General Fund State Special Fund General Fund	23,748 0 0 204,310 76,016 128,294 (204,310) (76,016) (128,294) 165,000 165,000	204,3 76,0 128,3 (76,0 (128,3 140,0
	MT CONSENSUS (Ongoin	COUNCIL ng Adjusted Base NP1 - Eliminate Montana Consensus Council Budget	State Special Fund General Fund State Special Fund General Fund	23,748 0 0 0 204,310 76,016 128,294 (204,310) (76,016) (128,294) 165,000 165,000	204,3 76,0 128,3 (76,0 (128,3 140,0 140,0
	MT CONSENSUS O Ongoin ary of State BUSINESS & GOV	COUNCIL ng Adjusted Base NP1 - Eliminate Montana Consensus Council Budget	General Fund State Special Fund General Fund General Fund State Special Fund	23,748 0 0 0 204,310 76,016 128,294 (204,310) (76,016) (128,294) 165,000 165,000 165,000	204,3 76,0 128,3 (76,0 (128,3 (76,0 (128,3 140,0 140,0 140,0
	MT CONSENSUS O Ongoin ary of State BUSINESS & GOV	COUNCIL ng Adjusted Base NP1 - Eliminate Montana Consensus Council Budget	State Special Fund General Fund State Special Fund General Fund	23,748 0 0 0 204,310 76,016 128,294 (204,310) (76,016) (128,294) 165,000 165,000	204,5 76,0 128,3 (204,3 (76,0 (128,3 140,0 140,0 140,0
Secreta	MT CONSENSUS O Ongoin ary of State BUSINESS & GOV	COUNCIL ng Adjusted Base NP1 - Eliminate Montana Consensus Council Budget	General Fund State Special Fund General Fund General Fund State Special Fund	23,748 0 0 0 204,310 76,016 128,294 (204,310) (76,016) (128,294) 165,000 165,000 165,000	204, 76, 128, (204, (76, (128, 140, 140, 140, 140,
Secreta	MT CONSENSUS (Ongoin ary of State BUSINESS & GOV OTO	Adjusted Base NP1 - Eliminate Montana Consensus Council Budget /ERNMENT SERVICES NP3 - HAVA Interest - Bien/OTO	General Fund State Special Fund General Fund General Fund State Special Fund	23,748 0 0 0 204,310 76,016 128,294 (204,310) (76,016) (128,294) 165,000 165,000 165,000 165,000	204,5 76,6 128,3 (204,5 (76,6 (128,3 140,6 140,6 140,6 19,067,8
Secreta	MT CONSENSUS O Ongoin ary of State BUSINESS & GOV OTO	Adjusted Base NP1 - Eliminate Montana Consensus Council Budget VERNMENT SERVICES NP3 - HAVA Interest - Bien/OTO	General Fund State Special Fund General Fund General Fund State Special Fund	23,748 0 0 0 204,310 76,016 128,294 (204,310) (76,016) (128,294) 165,000 165,000 165,000 165,000 18,590,321	204,5 76,6 128,5 (204,5 (76,6 (128,5 140,6 140,6 140,6 140,6 19,067,6 833,4
Secreta	MT CONSENSUS O Ongoin ary of State BUSINESS & GOV OTO uditor's Office CENTRAL MANAGE	Adjusted Base NP1 - Eliminate Montana Consensus Council Budget VERNMENT SERVICES NP3 - HAVA Interest - Bien/OTO	General Fund State Special Fund General Fund General Fund State Special Fund	23,748 0 0 0 204,310 76,016 128,294 (204,310) (76,016) (128,294) 165,000 165,000 165,000 185,000 185,000	204,5 76,0 128,5 (204,3 (76,0 (128,5 140,0 140,0 140,0 19,067,5 833,4 833,4
Secreta	MT CONSENSUS O Ongoin ary of State BUSINESS & GOV OTO uditor's Office CENTRAL MANAGE	COUNCIL ng Adjusted Base NP1 - Eliminate Montana Consensus Council Budget /ERNMENT SERVICES NP3 - HAVA Interest - Bien/OTO	General Fund State Special Fund General Fund General Fund State Special Fund	23,748 0 0 0 204,310 76,016 128,294 (204,310) (76,016) (128,294) 165,000 165,000 165,000 165,000 18,590,321 816,347 816,347	204,5 76,0 128,5 (204,3 (76,0 (128,3 140,0 140,0 140,0 19,067,8 833,4 740,2
Secreta	MT CONSENSUS O Ongoin ary of State BUSINESS & GOV OTO uditor's Office CENTRAL MANAGE	COUNCIL ng Adjusted Base NP1 - Eliminate Montana Consensus Council Budget /ERNMENT SERVICES NP3 - HAVA Interest - Bien/OTO	General Fund State Special Fund General Fund General Fund State Special Fund Federal Fund	23,748 0 0 0 204,310 76,016 128,294 (204,310) (76,016) (128,294) 165,000 165,000 165,000 165,000 18,590,321 816,347 816,347 749,495	204,3 76,0 128,3 (76,0 (128,3 (76,0 (128,3 140,0 140,0 140,0 140,0 140,0 140,0 140,0 140,0 140,0 140,0 140,0
Secreta	MT CONSENSUS O Ongoin ary of State BUSINESS & GOV OTO uditor's Office CENTRAL MANAGE	COUNCIL ng Adjusted Base NP1 - Eliminate Montana Consensus Council Budget /ERNMENT SERVICES NP3 - HAVA Interest - Bien/OTO	General Fund State Special Fund General Fund General Fund State Special Fund Federal Fund	23,748 0 0 0 204,310 76,016 128,294 (204,310) (76,016) (128,294) 165,000 165,000 165,000 165,000 18,590,321 816,347 816,347 749,495	204,5 76,0 128,3 (204,5 (76,0 (128,5 140,0 140,0 140,0 140,0 140,0 740,2 740,2
Secreta	MT CONSENSUS O Ongoin ary of State BUSINESS & GOV OTO uditor's Office CENTRAL MANAGE	Adjusted Base NP1 - Eliminate Montana Consensus Council Budget VERNMENT SERVICES NP3 - HAVA Interest - Bien/OTO GEMENT ng Adjusted Base	General Fund State Special Fund General Fund General Fund State Special Fund Federal Fund	23,748 0 0 0 204,310 76,016 128,294 (204,310) (76,016) (128,294) 165,000 165,000 165,000 165,000 18,590,321 816,347 749,495 749,495	204,5 76,0 128,3 (76,0 (128,3 140,0 140,0 140,0 140,0 140,0 740,2 740,2
Secreta	MT CONSENSUS O Ongoin ary of State BUSINESS & GOV OTO uditor's Office CENTRAL MANAGE	Adjusted Base NP1 - Eliminate Montana Consensus Council Budget VERNMENT SERVICES NP3 - HAVA Interest - Bien/OTO GEMENT ng Adjusted Base	General Fund State Special Fund General Fund State Special Fund Federal Fund State Special Fund	23,748 0 0 0 204,310 76,016 128,294 (204,310) (76,016) (128,294) 165,000 165,000 165,000 165,000 165,000 18,590,321 816,347 749,495 749,495 576	204,5 204,3 76,0 128,3 (76,0 (128,3 140,0 140,0 140,0 140,0 19,067,8 833,4 740,2 740,2
Secreta	MT CONSENSUS O Ongoin ary of State BUSINESS & GOV OTO uditor's Office CENTRAL MANAGE	Adjusted Base NP1 - Eliminate Montana Consensus Council Budget VERNMENT SERVICES NP3 - HAVA Interest - Bien/OTO GEMENT ng Adjusted Base	General Fund State Special Fund General Fund State Special Fund Federal Fund State Special Fund	23,748 0 0 0 204,310 76,016 128,294 (204,310) (76,016) (128,294) 165,000 165,000 165,000 165,000 165,000 18,590,321 816,347 749,495 749,495 576	204,3 76,0 128,3 (76,0 (128,3 140,0 140,0 140,0 140,0 140,0 140,0 140,0 140,0 140,0 140,0 140,0 140,0 140,0 140,0 140,0 140,0 140,0 140,0 140,0 140,0 140,0 140,0 140,0 140,0 140,0 140,0 140,0 140,0 140,0 140,0 140,0 140,0 140,0 140,0 140,0 140,0 140,0 140,0 140,0 140,0 140,0 140,0 140,0 140,0 140,0 140,0 140,0 140,0 140,0 140,0 140,0 140,0 140,0 140,0 140,0 140,0 140,0 140,0 140,0 140,0 140,0 140,0 140,0 140,0 140,0 140,0 140,0 140,0 140,0 140,0 140,0 140,0 140,0 140,0 140,0 140,0 140,0 140,0 140,0 140,0 140,0 140,0 140,0 140,0 140,0 140,0 140,0 140,0 140,0 140,0 140,0 140,0 140,0 140,0 140,0 140,0 140,0 140,0 140,0 140,0 140,0 140,0 140,0 140,0 140,0 140,0 140,0 140,0 140,0 140,0 140,0 140,0 140,0 140,0 140,0 140,0 140,0 140,0 140,0 140,0 140,0 140,0 140,0 140,0 140,0 140,0 140,0 140,0 140,0 140,0 140,0 140,0 140,0 140,0 140,0 140,0 140,0 140,0 140,0 140,0 140,0 140,0 140,0 140,0 140,0 140,0 140,0 140,0 140,0 140,0 140,0 140,0 140,0 140,0 140,0 140,0 140,0 140,0 140,0 140,0 140,0 140,0 140,0 140,0 140,0 140,0 140,0 140,0 140,0 140,0 140,0 140,0 140,0 140,0 140,0 140,0 140,0 140,0 140,0 140,0 140,0 140,0 140,0 140,0 140,0 140,0 140,0 140,0 140,0 140,0 140,0 140,0 140,0 140,0 140,0 140,0 140,0 140,0 140,0 140,0 140,0 140,0 140,0 140,0 140,0 140,0 140,0 140,0 140,0 140,0 140,0 140,0 140,0 140,0 140,0 140,0 140,0 140,0 140,0 140,0 140,0 140,0 140,0 140,0 140,0 140,0 140,0 140,0 140,0 140,0 140,0 140,0 140,0 140,0 140,0 140,0 140,0 140,0 140,0 140,0 140,0 140,0 140,0 140,0 140,0 140,0 140,0 140,0 140,0 140,0 140,0 140,0 140,0 140,0 140,0 140,0 140,0 140,0 140,0 140,0 140,0 140,0 140,0 140,0 140,0 140,0 140,0 140,0 140,0 140,0 140,0 140,0 140,0 140,0 140,0 140,0 140,0 140,0 140,0 140,0 140,0 140,0 140,0 140,0 140,0 140,0 140,0 140,0 140,0 140,0 140,0 140,0 140,0 140,0 140,0 140,0 140,0 140,0 140,0 140,0 140,0 140,0 140,0 140,0 140,0 140,0 140,0 140,0 140,0 140,0 140,0 140,0 140,0 140,0 140,0 140,0 140,0 140,0 140,0 140,0 140,0 140,0 140,0 140,0 140,0 140,0 140,0 140,0 140,0 140,0 140,0 140,0 140,0 140,0 140,0 140,0

		HB 2 Detailed Agency Budgets		EV 0040	5 1/ 00//
Section Ag	ency Program OTO	DP Name	Fund Type	FY 2010	FY 2011
		PL101 - CSD Annual Rent Increase		9,544	17,607
			State Special Fund	9,544	17,607
		PL102 - CSD - Base Adj		46,064	46,064
		,	State Special Fund	46,064	46,064
		PI 402 CSD New Office Space		26 620	45,029
		PL103 - CSD New Office Space	State Special Fund	26,638 26,638	45,029 45,029
		PL7101 - Fuel Inflation Reduction	Otata Canadal Frank	(242)	(278)
			State Special Fund	(242)	(278)
	INSURANCE			16,766,649	17,194,926
	Ongoir	ng Adjusted Base		16,766,649 14,698,622	17,194,926 14,685,031
		Adjusted Base	State Special Fund	14,698,622	14,685,031
			•		
		NP313 - Ins - Legal New FTE - RST	State Special Fund	87,871 87,871	84,313 84,313
			State Special Fullu	07,071	04,515
		NP314 - Ins - Traditional Exams FTE		85,607	84,282
			State Special Fund	85,607	84,282
		NP315 - Ins - Policyholder Service Bureau Claims Examiner		60,976	56,808
			State Special Fund	60,976	56,808
		NP316 - Ins - Rates Actuary Analyst FTE		84,400	81,713
		W 510 - M3 - Nates Actually Allalyst 11E	State Special Fund	84,400	81,713
			,		
		NP6101 - Fixed Cost Workers Comp Management Prgm Allocation	State Special Fund	1,531 1,531	1,327 1,327
			State Special Fullu	1,551	1,327
		NP8101 - Increasing 4% Vacancy Savings to 7%		(105,935)	(106,165)
			State Special Fund	(105,935)	(106,165)
		PL301 - Ins Annual Rent Increase		46,798	91,542
			State Special Fund	46,798	91,542
		PL302 - Ins - Exam Bureau - Annualize Captive Base		37,489	37,489
		1 E302 - III3 - Exam Bureau - Affidanze Gaptive Base	State Special Fund	37,489	37,489
		PL303 - Ins - Rates Base Adj	State Special Fund	4,428	5,800
			State Special Fund	4,428	5,800
		PL304 - Ins - Legal Base Adj		15,244	15,268
			State Special Fund	15,244	15,268
		PL305 - Ins - Investigations Base Adjustments		8,078	8,078
			State Special Fund	8,078	8,078
		PL306 - Ins - Forms Bureau Base Adj		15,166	15,166
		1 2000 - IIIS - 1 Offilis Bureau Base Auj	State Special Fund	15,166	15,166
			•		
		PL307 - Ins - Policyholder Services Bureau Base Adj	State Special Fund	12,575 12,575	10,580 10,580
			State Special Fullu	12,575	10,560
		PL308 - Ins - Contract Examinations		145,151	441,551
			State Special Fund	145,151	441,551
		PL309 - Ins - Captive Promotion		25,551	40,551
			State Special Fund	25,551	40,551
		PL310 - Ins - Licensing Base Adjustment		8,684	8,684
		me accounty added regions in	State Special Fund	8,684	8,684
		DIAMA In November 2	•		
		PL311 - Ins - New Office Space	State Special Fund	141,694 141,694	243,739 243,739
			Otato Opecial Fullu	141,034	240,109
		PL317 - INS - Forms Analyst FTE		47,236	43,733
			State Special Fund	47,236	43,733
		PL318 - Restore Insure MT Funding		1,244,359	1,244,359
			State Special Fund	1,244,359	1,244,359
		PL319 - Restore MCHA Funding		101,441	101,441
		iteaters meaning	State Special Fund	101,441	101,441
			,		
		PL7101 - Fuel Inflation Reduction	State Special Fund	(317)	(364)
			State Special Fund	(317)	(364)
	SECURITIES			1,007,325	1,039,530

	HB 2 Detailed Agency Budgets			
Section Agency Program OTC	DP Name	Fund Type	FY 2010	FY 2011
Ongo	ping		1,007,325	1,039,530
<u> </u>	Adjusted Base		900,744	897,029
		State Special Fund	900,744	897,029
	NP6101 - Fixed Cost Workers Comp Management Prgm Allocation		273	237
		State Special Fund	273	237
	NID9404 Increasing 49/ Vecency Sovings to 70/		(22.047)	(22.074)
	NP8101 - Increasing 4% Vacancy Savings to 7%	State Special Fund	(23,847)	(23,874)
		State Special Fund	(23,847)	(23,874)
	PL401 - Securities Annual Rent Increase		11,535	22,015
		State Special Fund	11,535	22,015
		otato oposiai i una	11,000	22,0.0
	PL402 - Securities - Exams Base Adjustments - BIEN		37,204	37,204
	·	State Special Fund	37,204	37,204
	PL403 - Securities - Base Adjustment		47,704	49,304
		State Special Fund	47,704	49,304
	D. 44 0 14 N 07 0			
	PL404 - Securities New Office Space		33,757	57,666
		State Special Fund	33,757	57,666
	PL7101 - Fuel Inflation Reduction		(45)	(51)
	1 L7 101 - 1 del lilliation Reduction	State Special Fund		
		State Special Fund	(45)	(51)
B - Public Health and Human Services	<u> </u>		1,593,162,527	1,648,306,312
Public Health and Human			1,593,162,527	1,648,306,312
	ENTAL DISORDERS		121,017,257	123,866,049
Ongo	ping		121,017,257	123,866,049
	Adjusted Base		105,693,255	105,882,221
		Federal Fund	37,645,231	37,649,431
		General Fund	58,065,804	58,234,643
		State Special Fund	9,982,220	9,998,147
	NP33408 - Annualize Intensive Community Services (Goal 189)		400,000	400,000
	NF33406 - Allitualize litterisive Community Services (Goal 169)	General Fund		
		General Fund	400,000	400,000
	NP33702 - MCDC Modified Positions		115,534	116,019
		State Special Fund	115,534	116,019
			-,	-,-
	NP33707 - MCDC Staff Positions		153,682	148,728
		State Special Fund	153,682	148,728
	NP33775 - Restore Operating Base Budget Reduction @ MSH		200,000	200,000
		General Fund	200,000	200,000
	NP-141		(00.000)	(00.00-)
	NP8101 - Increasing 4% Vacancy Savings to 7%	5 1 15 1	(82,088)	(82,297)
		Federal Fund	(33,412)	(33,515)
		General Fund State Special Fund	(34,707) (13,969)	(34,805) (13,977)
		Otate Opeciai i una	(10,000)	(13,377)
	PL33101 - AMDD Operations Present Law Adjustments		20,590	23,811
	The state of the s	Federal Fund	7,394	8,551
		General Fund	11,438	13,227
		State Special Fund	1,758	2,033
		•		
	PL33102 - AMDD Rent Increase		14,595	21,583
		Federal Fund	5,241	7,750
		General Fund	8,108	11,990
		State Special Fund	1,246	1,843
	PL33201 - Medicaid FMAP - Chemical Dependency		0	0
	- 200201 - modicald i mar - Orientical Dependency	Federal Fund	(16,008)	(22,702)
		State Special Fund	16,008)	22,702)
		State openial i unu	10,000	22,102
	PL33202 - CD Medicaid Caseload Adjustment		72,723	106,491
	•	Federal Fund	49,081	71,381
		State Special Fund	23,642	35,110
	PL33203 - Meth & CD Regional Services Expansion		119,212	119,017
		General Fund	119,212	119,017
	DI 22206 Ctrotogia Proventian E		440 407	440.007
	PL33206 - Strategic Prevention Framework Incentive Grant	Fodoral Fire 1	446,137	446,087
		Federal Fund	446,137	446,087
	PL33301 - MCDC Restore OT/Hol worked/Aggregates		243,190	250,486
	1 200001 - mobo restore o mior worked/Aggregates	State Special Fund	243,190	250,486
		otate opecial Fulld	243,190	250,400
	PL33302 - MCDC Present Law Adjustments		100,503	153,099
	•	State Special Fund	100,503	153,099
		eperational		120,000
1	PL33306 - MHSP Pharmacy Benefit - Biennial		665,158	665,158
			,	,

Section	Agency Pr	ogram OTO	DP Name	Fund Type	FY 2010	FY 2011
				State Special Fund	665,158	665,158
			PL33401 - Medicaid FMAP - Mental Health		0	0
				Federal Fund	(343,319)	(494,855)
				General Fund	343,319	494,855
			PL33402 - Medicaid Caseload Adjustment - Mental Health		3,474,933	5,713,013
				Federal Fund	2,345,232	3,829,433
				General Fund	1,129,701	1,883,580
			PL33404 - Annualize Mental Health Drop-In Centers		104,991	104,991
				General Fund	104,991	104,991
			PL33405 - Annualize Suicide Prevention Program		24,687	24,665
				General Fund	24,687	24,665
			PL33407 - Annualize 72 hr Community Crisis Stabilization		1,429,173	1,429,173
				General Fund	1,429,173	1,429,173
			PL33410 - Mental Health Community Services Development		3,764	18,962
			1 233410 - Mental Health Community Cervices Development	State Special Fund	3,764	18,962
			PL33414 - Annualize Home & Community Based Services Waiver	Federal Fund	4,526,278 3,054,785	4,526,278 3,033,964
				State Special Fund	1,471,493	1,492,314
			PI 33501 - MSH Pactora OT/Haliday Warked /Accreation		2,914,789	3,002,233
			PL33501 - MSH Restore OT/Holiday Worked /Aggregates	General Fund	2,914,789 2,914,789	3,002,233
			PL33502 - MSH Present Law Adjustments	General Fund	531,713	619,767
1				General Fund	531,713	619,767
			PL33503 - Reduce MSH Base Budget		(618,310)	(618,310)
				General Fund	(618,310)	(618,310)
			PL33504 - Reduce MSH Base Budget - Equipment		(176,000)	(176,000)
				General Fund	(176,000)	(176,000)
			PL33601 - MMHNCC Restore OT/Holiday Worked/Aggregates		451,474	474,367
			33 3	General Fund	451,474	474,367
			DI 22502 MMHNCC Present Lour Adjustments		102.476	202.470
			PL33602 - MMHNCC Present Law Adjustments	General Fund	192,476 192,476	302,479 302,479
			PL7101 - Fuel Inflation Reduction	Federal Fund	(5,202)	(5,972)
				General Fund	(20) (5,010)	(22) (5,752)
				State Special Fund	(172)	(198)
	BU	JSINESS & FINAN	NCIAL SERVICES DIV		9,936,466	9,665,428
		Ongoin	g		9,936,466	9,665,428
			Adjusted Base	Federal Fund	10,057,568 4,903,954	9,580,962 4,679,501
				General Fund	4,024,617	3,793,117
				State Special Fund	1,128,997	1,108,344
			NP60003 - Reimbursement Section FTE		0	47,964
				General Fund	0	47,964
			NP60004 - Internal Controls FTE		•	450 250
			141 00004 - Internal Controls FTE	Federal Fund	0 0	158,358 72,534
				General Fund	0	61,830
1				State Special Fund	0	23,994
			NP8101 - Increasing 4% Vacancy Savings to 7%		(122,592)	(123,176)
				Federal Fund	(51,405)	(51,664)
1				General Fund State Special Fund	(55,657) (15,530)	(55,911) (15,601)
1				-1		
1			PL60008 - Restore Overtime	Federal Fund	3,314	3,413 1,603
				General Fund	1,644 1,375	1,693 1,416
1				State Special Fund	295	304
1			PL7101 - Fuel Inflation Reduction		(1,824)	(2,093)
				Federal Fund	(1,002)	(1,149)
				General Fund State Special Fund	(615) (207)	(706)
1				State Special Fund	(207)	(238)
1	СН	IILD & FAMILY S			64,719,229	66,637,338
1		Ongoin	g Adjusted Base		64,719,229 58,872,845	66,637,338 58,945,599
•			.,		23,0.2,040	- 5,0 .5,000

	HB 2 Detailed Agency Budgets			
on Agency Program OTO	DP Name	Fund Type	FY 2010	FY 2011
		Federal Fund	25,174,177	25,201,121
		General Fund	31,291,128	31,336,939
		State Special Fund	2,407,540	2,407,539
		·		
	NP30005 - Therapeutic Group Home Fund Switch	0 15 1	500,000	500,000
		General Fund	500,000	500,000
	NP30009 - Guardianship - Loss of Federal Funds		0	0
		Federal Fund	(200,000)	(200,000)
		General Fund	200,000	200,000
	NP30015 - New FTE Package		0	246,226
	11 00010 NOW FIE Facility	Federal Fund	0	83,338
		General Fund	0	162,888
	ND20024 CCI Contracted Services for Transitional Kids		E2 444	E4 444
	NP30024 - SSI Contracted Services for Transitional Kids	Federal Fund	53,141 13,880	51,441 13,436
		General Fund	(60,739)	(61,995)
		State Special Fund	100,000	100,000
	NP-101 1 1 1 1 1 1 1 1 1 1 1 1 1 1 1 1 1 1		(004 505)	(000 101)
	NP8101 - Increasing 4% Vacancy Savings to 7%	5	(601,587)	(603,461)
		Federal Fund General Fund	(213,046) (388,541)	(213,750) (389,711)
		General Fund	(500,541)	(303,711)
	PL30002 - FMAP Rate Decrease - Subsidized Adoption		0	0
		Federal Fund	(110,368)	(176,887)
		General Fund	110,368	176,887
	PL30003 - FMAP Rate Decrease - Foster Care		0	0
		Federal Fund	(49,013)	(71,595)
		General Fund	49,013	71,595
	PL30006 - Foster Care Caseload Increase		1,077,930	1,641,268
	FE30000 - FOSIEI Care Caselloau IIIClease	Federal Fund	495,848	754,983
		General Fund	582,082	886,285
	PL30007 - Subsidized Adoption Caseload Increase		2,404,622	3,706,228
		Federal Fund	1,298,496	2,001,363
		General Fund	1,106,126	1,704,865
	PL30008 - Rent Increases/New Office Moves/Move Costs		892,431	630,512
		Federal Fund	321,275	226,984
		General Fund	571,156	403,528
	PL30019 - Restore Overtime/Holidays Worked		243,362	243,362
		Federal Fund	81,040	81,040
		General Fund	162,322	162,322
	DI 20020 Annualization of Tribal Conoral Fund		4 244 000	4 244 000
	PL30020 - Annualization of Tribal General Fund	Federal Fund	1,214,000 987,000	1,214,000 987,000
		General Fund	227,000	227,000
				,
	PL30025 - Liability Insurance		64,658	64,658
		General Fund	64,658	64,658
	PL7101 - Fuel Inflation Reduction		(2,173)	(2,495)
		Federal Fund	(868)	(997)
		General Fund	(1,305)	(1,498)
OUIL D OURDOOT	ENEODOEMENT		44 200 200	44 005 000
CHILD SUPPORT			11,306,039 11,306,039	11,295,392
<u>Ongoi</u>	ng Adjusted Base		11,306,039	11,295,392 11,255,120
		Federal Fund	5,791,710	5,810,478
		General Fund	3,747,691	3,759,962
		State Special Fund	1,679,065	1,684,680
	NP8101 - Increasing 4% Vacancy Savings to 7%		(279,916)	(281,051)
	141 0101 - morecomy 470 vacancy cavings to 1 /6	Federal Fund	(136,621)	(137,177)
		General Fund	(111,174)	(111,622)
		State Special Fund	(32,121)	(32,252)
	PI 50002 - Child Support Enforcement Pont Incress		260.022	222.002
	PL50002 - Child Support Enforcement Rent Increase	Federal Fund	369,023 243,555	323,083 213,235
		General Fund	243,555 125,468	109,848
	PL7101 - Fuel Inflation Reduction		(1,534)	(1,760)
		Federal Fund	(791)	(907)
		General Fund	(509)	(584)
				(260)
		State Special Fund	(234)	(269)
DIRECTOR'S OFF	ICE			(269) 11,526,945

	HB 2 Detailed Agency Budgets			
Section Agency Program OTO	DP Name	Fund Type	FY 2010	FY 2011
	Adjusted Base		11,212,585	11,225,931
		Federal Fund	7,176,482	7,182,695
		General Fund	3,709,440	3,715,755
		State Special Fund	326,663	327,481
	NP40013 - Human Resources FTE		340,123	328,207
		Federal Fund	189,891	183,239
		General Fund	126,865	122,421
		State Special Fund	23,367	22,547
	ND0404 First Ocat Western Ocas Management Press Allegation		00.740	05 504
	NP6101 - Fixed Cost Workers Comp Management Prgm Allocation	Federal Fund	98,719	85,594 47,787
		General Fund	55,115 36,822	31,927
		State Special Fund	6,782	5,880
		,		,
	NP8101 - Increasing 4% Vacancy Savings to 7%		(112,446)	(112,787)
		Federal Fund	(56,312)	(56,476)
		General Fund State Special Fund	(49,905) (6,229)	(50,058) (6,253)
		State Special Fullu	(0,223)	(0,233)
DISABILITY SERV	/ICES DIVISION		156,774,989	158,602,818
Ongoi			156,774,989	158,602,818
	Adjusted Base		148,291,519	148,409,517
		Federal Fund	90,938,395	90,954,170
		General Fund State Special Fund	53,652,539 3,700,585	53,754,100 3,701,247
		Otato Opediai i uilu	3,700,303	5,701,247
	NP10008 - DSD Caseload Adjustments		1,123,310	2,390,832
		Federal Fund	623,311	1,430,820
		General Fund	499,999	960,012
	NP10011 - Autism Waiver		153,941	151,791
	NF 10011 - Autisiii Walvei	Federal Fund	103,941	101,791
		General Fund	50,000	50,000
	NP10015 - MTAP New Technologies (Bien)		800,000	800,000
		State Special Fund	800,000	800,000
	NP10016 - Developmental Disabilities Program - Fed. Funding		1,000,000	1,000,000
	11 10010 Dovolopinoniai Dioabinaco i rogram 1 ca. 1 anang	Federal Fund	1,000,000	1,000,000
			1,000,000	1,000,000
	NP10020 - Early Intervention Caseload Growth		600,000	600,000
		State Special Fund	600,000	600,000
	ND9404 Ingressing 49/ Vessency Sovings to 79/		(422.040)	(424.467)
	NP8101 - Increasing 4% Vacancy Savings to 7%	Federal Fund	(433,019)	(434,467) (158,749)
		General Fund	(158,273) (266,833)	(267,790)
		State Special Fund	(7,913)	(7,928)
				,
	PL10001 - FMAP Adjustment		0	0
		Federal Fund	(875,591)	(1,241,563)
		General Fund	875,591	1,241,563
	PL10002 - Annualization of Community Service Cost Plans		802,136	802,136
		Federal Fund	541,602	537,912
		General Fund	260,534	264,224
	DI 40000 Annualina DCD Parad lan Data la		4 000 015	4.000.015
	PL10003 - Annualize DSD Provider Rate Increases	Fordered First	1,828,215	1,828,215
		Federal Fund General Fund	897,744 462,710	858,517 501,937
		State Special Fund	467,761	467,761
		-1	- ,	,
	PL10004 - Restore Zero-Based Personal Services at MDC		1,181,084	1,181,084
		General Fund	1,181,084	1,181,084
	PL10005 - Rent For Non-State Facilities		200 020	244 040
	PL10005 - Rent For Non-State Facilities	Federal Fund	300,236	311,642
		General Fund	71,242 150,734	72,970 163,092
		State Special Fund	78,260	75,580
		•		
	PL10006 - Disability Determination Services Base Adjustments		152,984	270,198
		Federal Fund	152,984	270,198
	PL10007 - FTE for Disability Determination		183,702	183,762
	1 210007 - 1 12 for Disability Determination	Federal Fund	183,702	183,762
		r odorar r dria	100,102	100,702
	PL10018 - MDC Utilization Fee, Medicaid Reimbursement Adjust		701,414	1,016,670
		Federal Fund	600,621	915,877
		General Fund	100,793	100,793
	PL10019 - Restore Zero-Based Personal Services at DDS		95,503	98,367
	1 2 100 10 - NOSTOTO 2010-Dascu i Gisoniai odi Viota al DDS	Federal Fund	95,503 95,503	98,367
		i odorari uriu	33,303	50,507

Process Program Of O P Name Process Pr	-		HB 2 Detailed Agency Budgets			
Pedestal Fund Cluster Cluster	Section Agency	y Program OTO	DP Name	Fund Type	FY 2010	FY 2011
Pedestal Fund Cluster Cluster			DI 7404 Evol Inflation Reduction		(e 03e)	(6.020)
Cerval Fund Sins Special Fund Sins Speci			PL/101 - Fuel Inflation Reduction	Endoral Fund		
MEALTH RESOURCES DIVISION 1022-2023-233 505,902.233 505,902.233 505,902.233 505,902.233 505,902.233 505,902.233 505,902.233 505,902.233 505,902.233 505,902.233 505,902.233 505,902.233 505,902.233 505,902.233 505,902.233 505,902.233 505,902.233 505,902.233 505,902.233 505,902.233 505,902.233 505,902.233 505,902.233 505,902.233 505,902.233 505,902.233 505,902.233 505,902.233 505,902.233 505,902.233 505,902.233 505,902.233 505,902.233 505,902.233 505,902.233 505,902.233 505,902.233 505,902.233 505,902.233 505,902.233 505,902.233 505,902.233 505,902.233 505,902.233 505,902.233 505,902.233 505,902.233 505,902.233 505,902.233 505,902.233 505,902.233 505,902.233 505,902.233 505,902.233 505,902.233 505,902.233 505,902.233 505,902.233 505,902.233 505,902.233 505,902.233 505,902.233 505,902.233 505,902.233 505,902.233 505,902.233 505,902.233 505,902.233 505,902.233 505,902.233 505,902.233 505,902.233 505,902.233 505,902.233 505,902.233 505,902.233 505,902.233 505,902.233 505,902.233 505,902.233 505,902.233 505,902.233 505,902.233 505,902.233 505,902.233 505,902.233 505,902.233 505,902.233 505,902.233 505,902.233 505,902.233 505,902.233 505,902.233 505,902.233 505,902.233 505,902.233 505,902.233 505,902.233 505,902.233 505,902.233 505,902.233 505,902.233 505,902.233 505,902.233 505,902.233 505,902.233 505,902.233 505,902.233 505,902.233 505,902.233 505,902.233 505,902.233 505,902.233 505,902.233 505,902.233 505,902.233 505,902.233 505,902.233 505,902.233 505,902.233 505,902.233 505,902.233 505,902.233 505,902.233 505,902.233 505,902.233 505,902.233 505,902.233 505,902.233 505,902.233 505,902.233 505,902.233 505,902.233 505,902.233 505,902.233 505,902.233 505,902.233 505,902.233 505,902.233 505,902.233 505,902.233 505,902.233 505,902.233						
Copyright Copy						
Copyright Copy						
Adjusted Base						
Potential Fund Sala Special Fund Sala Sp		Ongoi				
Bernard Fund 1077/18-216 32-23/136 32-23/136 32-23/136 32-23/136 32-23/136 32-23/136 32-23/136 32-23/136 32-23/136 32-23/136 32-23/136 32-23/136 32-23/136 32-23/136 32-23/136 32-23/136 32-23/136 32-23/136 32-23/136 32-23/136 32-23/136 32-23/136 32-23/136 32-23/136 32-23/136 32-23/136 32-23/136 32-23/136 32-23/136 32-23/136 32-23/136 32-23/136 32-23/136 32-23/136 32-23/136 32-23/136 32-23/136 32-23/136 32-23/136 32-23/136 32-23/136 32-23/136 32-23/136 32-23/136 32-23/136 32-23/136 32-23/136 32-23/136 32-23/136 32-23/136 32-23/136 32-23/136 32-23/136 32-23/136 32-23/136 32-23/136 32-23/136 32-23/136 32-23/136 32-23/136 32-23/136 32-23/136 32-23/136 32-23/136 32-23/136 32-23/136 32-23/136 32-23/136 32-23/136 32-23/136 32-23/136 32-23/136 32-23/136 32-23/136 32-23/136 32-23/136 32-23/136 32-23/136 32-23/136 32-23/136 32-23/136 32-23/136 32-23/136 32-23/136 32-23/136 32-23/136 32-23/136 32-23/136 32-23/136 32-23/136 32-23/136 32-23/136 32-23/136 32-23/136 32-23/136 32-23/136 32-23/136 32-23/136 32-23/136 32-23/136 32-23/136 32-23/136 32-23/136 32-23/136 32-23/136 32-23/136 32-23/136 32-23/136 32-23/136 32-23/136 32-23/136 32-23/136 32-23/136 32-23/136 32-23/136 32-23/136 32-23/136 32-23/136 32-23/136 32-23/136 32-23/136 32-23/136 32-23/136 32-23/136 32-23/136 32-23/136 32-23/136 32-23/136 32-23/136 32-23/136 32-23/136 32-23/136 32-23/136 32-23/136 32-23/136 32-23/136 32-23/136 32-23/136 32-23/136 32-23/136 32-23/136 32-23/136 32-23/136 32-23/136 32-23/136 32-23/136 32-23/136 32-23/136 32-23/136 32-23/136 32-23/136 32-23/136 32-23/136 32-23/136 32-23/136 32-23/136 32-23/136 32-23/136 32-23/136 32-23/136 32-23/136 32-23/136 32-23/136 32-23/136 32-23/136 32-23/136 32-23/136 32-23/136			Aujusteu Base	Federal Fund		
State Special Fund 39.224,316 285,247,319 285,247,319 285,247,319 285,247,316 285,247,316 285,247,316 285,247,316 285,247,316 285,247,316 285,247,316 285,247,316 285,247,316 285,247,316 285,247,316 285,247,316 285,247,316 285,247,316 285,247,316 285,247,316 285,247,316 285,247,316 285,247,316 285,247,316 285,247,316 285,247,316 285,247,316 285,247,316 285,247,316 285,247,316 285,247,316 285,247,316 285,247,316 285,247,316 285,247,316 285,247,316 285,247,316 285,247,316 285,247,316 285,247,316 285,247,316 285,247,316 285,247,316 285,247,316 285,247,316 285,247,316 285,247,316 285,247,316 285,247,316 285,247,316 285,247,316 285,247,316 285,247,316 285,247,316 285,247,316 285,247,316 285,247,316 285,247,316 285,247,316 285,247,316 285,247,316 285,247,316 285,247,316 285,247,316 285,247,316 285,247,316 285,247,316 285,247,316 285,247,316 285,247,316 285,247,316 285,247,316 285,247,316 285,247,316 285,247,316 285,247,316 285,247,316 285,247,316 285,247,316 285,247,316 285,247,316 285,247,316 285,247,316 285,247,316 285,247,316 285,247,316 285,247,316 285,247,316 285,247,316 285,247,316 285,247,316 285,247,316 285,247,316 285,247,316 285,247,316 285,247,316 285,247,316 285,247,316 285,247,316 285,247,316 285,247,316 285,247,316 285,247,316 285,247,316 285,247,316 285,247,316 285,247,316 285,247,316 285,247,316 285,247,316 285,247,316 285,247,316 285,247,316 285,247,316 285,247,316 285,247,316 285,247,316 285,247,316 285,247,316 285,247,316 285,247,316 285,247,316 285,247,316 285,247,316 285,247,316 285,247,316 285,247,316 285,247,316 285,247,316 285,247,316 285,247,316 285,247,316 285,247,316 285,247,316 285,247,316 285,247,316 285,247,316 285,247,316 285,247,316 285,247,316 285,247,316 285,247,316 285,247,316 285,247,316 285,247,						
Posteria Fund 118,009 128,137 118,009 128,137 118,009 128,137 118,009 128,137 118,009 128,137 118,009 128,137 118,009 128,137 118,009 128,137 118,009 128,137 118,009 128,137 118,009 128,137 118,009 128,137 118,009 128,137 118,009 128,137 118,009 128,137 118,009 128,137 117,109 117,109 117,109 117,109 117,109 117,109 117,109 117,109 117,109 117,109 117,109 117,109 117,109 117,109 117,109 117,109 117,109 118,009 117,109 118,009 118,009 118,009 118,009 118,009 118,009 118,009 118,009 118,009 118,009 118,009 118,009 118,009 118,009 118,009 118,009 118,009 118,009 118,009 118,009 118,009 118,009 118,009 118,009 118,009 118,009 118,009 118,009 118,009 118,009 118,009 118,009 118,009 118,009 118,009 118,009 118,009 118,009 118,009 118,009 118,009 118,009 118,009 118,009 118,009 118,009 118,009 118,009 118,009 118,009 118,009 118,009 118,009 118,009 118,009 118,009 118,009 118,009 118,009 118,009 118,009 118,009 118,009 118,009 118,009 118,009 118,009 118,009 118,009 118,009 118,009 118,009 118,009 118,009 118,009 118,009 118,009 118,009 118,009 118,009 118,009 118,009 118,009 118,009 118,009 118,009 118,009 118,009 118,009 118,009 118,009 118,009 118,009 118,009 118,009 118,009 118,009 118,009 118,009 118,009 118,009 118,009 118,009 118,009 118,009 118,009 118,009 118,009 118,009 118,009 118,009 118,009 118,009 118,009 118,009 118,009 118,009 118,009 118,009 118,009 118,009 118,009 118,009 118,009 118,009 118,009 118,009 118,009 118,009 118,009 118,009 118,009 118,009 118,009 118,009 118,009 118,009 118,009 118,009 118,009 118,009 118,009 118,009 118,009 118,009 118,009 118,009 118,009 118,009 118,009 118,009 118,009				State Special Fund		
Posteria Fund 118,009 128,137 118,009 128,137 118,009 128,137 118,009 128,137 118,009 128,137 118,009 128,137 118,009 128,137 118,009 128,137 118,009 128,137 118,009 128,137 118,009 128,137 118,009 128,137 118,009 128,137 118,009 128,137 118,009 128,137 118,009 128,137 117,109 117,109 117,109 117,109 117,109 117,109 117,109 117,109 117,109 117,109 117,109 117,109 117,109 117,109 117,109 117,109 117,109 118,009 117,109 118,009 118,009 118,009 118,009 118,009 118,009 118,009 118,009 118,009 118,009 118,009 118,009 118,009 118,009 118,009 118,009 118,009 118,009 118,009 118,009 118,009 118,009 118,009 118,009 118,009 118,009 118,009 118,009 118,009 118,009 118,009 118,009 118,009 118,009 118,009 118,009 118,009 118,009 118,009 118,009 118,009 118,009 118,009 118,009 118,009 118,009 118,009 118,009 118,009 118,009 118,009 118,009 118,009 118,009 118,009 118,009 118,009 118,009 118,009 118,009 118,009 118,009 118,009 118,009 118,009 118,009 118,009 118,009 118,009 118,009 118,009 118,009 118,009 118,009 118,009 118,009 118,009 118,009 118,009 118,009 118,009 118,009 118,009 118,009 118,009 118,009 118,009 118,009 118,009 118,009 118,009 118,009 118,009 118,009 118,009 118,009 118,009 118,009 118,009 118,009 118,009 118,009 118,009 118,009 118,009 118,009 118,009 118,009 118,009 118,009 118,009 118,009 118,009 118,009 118,009 118,009 118,009 118,009 118,009 118,009 118,009 118,009 118,009 118,009 118,009 118,009 118,009 118,009 118,009 118,009 118,009 118,009 118,009 118,009 118,009 118,009 118,009 118,009 118,009 118,009 118,009 118,009 118,009 118,009 118,009 118,009 118,009 118,009 118,009 118,009 118,009 118,009						
NP11043 - Medicaid for Workers with Disabilities			NP11036 - Medicaid Grant	Fadaval Fund	•	
NP11043 - Medicaid for Workers with Disabilities						
Federal Fund 108,568 202,174				Conordin und	110,000	120,107
NP8101 - Increasing 4% Vacancy Savings to 7%			NP11043 - Medicaid for Workers with Disabilities		179,533	319,884
NP8101 - Increasing 4% Vacancy Savings to 7%						
Federal Fland General Fund (19,441) (79,875) (86,344) (19,875) (19,8346) (19,8346) (19,8346) (19,8346) (19,8346) (19,8346) (19,8346) (19,8346) (19,8346) (19,8346) (19,8346) (19,8346) (19,8346) (19,8346) (19,8346) (19,8346) (19,8346) (19,8346) (19,8346) (19,8346) (19,8346) (19,8346) (19,8346) (19,8346) (19,8346) (19,8346) (19,8346) (19,8346) (19,8346) (19,8346) (19,8346) (19,8346) (19,8346) (19,8346) (19,8346) (19,8346) (19,8346) (19,8346) (19,8346) (19,8346) (19,8346) (19,8346) (19,8346) (19,8346) (19,8346) (19,8346) (19,8346) (19,8346) (19,8346) (19,8346) (19,8346) (19,8346) (19,8346) (19,8346) (19,8346) (19,8346) (19,8346) (19,8346) (19,8346) (19,8346) (19,8346) (19,8346) (19,8346) (19,8346) (19,8346) (19,8346) (19,8346) (19,8346) (19,8346) (19,8346) (19,8346) (19,8346) (19,8346) (19,8346) (19,8346) (19,8346) (19,8346) (19,8346) (19,8346) (19,8346) (19,8346) (19,8346) (19,8346) (19,8346) (19,8346) (19,8346) (19,8346) (19,8346) (19,8346) (19,8346) (19,8346) (19,8346) (19,8346) (19,8346) (19,8346) (19,8346) (19,8346) (19,8346) (19,8346) (19,8346) (19,8346) (19,8346) (19,8346) (19,8346) (19,8346) (19,8346) (19,8346) (19,8346) (19,8346) (19,8346) (19,8346) (19,8346) (19,8346) (19,8346) (19,8346) (19,8346) (19,8346) (19,8346) (19,8346) (19,8346) (19,8346) (19,8346) (19,8346) (19,8346) (19,8346) (19,8346) (19,8346) (19,8346) (19,8346) (19,8346) (19,8346) (19,8346) (19,8346) (19,8346) (19,8346) (19,8346) (19,8346) (19,8346) (19,8346) (19,8346) (19,8346) (19,8346) (19,8346) (19,8346) (19,8346) (19,8346) (19,8346) (19,8346) (19,8346) (19,8346) (19,8346) (19,8346) (19,8346) (19,8346) (19,8346) (19,8346) (19,8346) (19,8346) (19,8346) (19,8346) (19,8346) (19,8346) (19,8346) (19,8346) (19,8346) (19,8346) (19,8346) (19,8346) (19,8346) (19,8346) (19,8346) (19,8346) (19,8346) (19,8346) (19,8346) (19,8346) (19,8346) (19,8346) (19,8346) (19,8346) (19,8346) (19,8346) (19,8346) (19,8346) (19,8346) (19,8346) (19,8346) (19,8346) (19,8346) (19,8346) (19,8346) (19,8346) (19,8346) (19,8346) (19,8346) (19,8346) (19,8346) (19,8346) (General Fund	70,937	117,710
Federal Fland General Fund (19,441) (79,875) (86,344) (19,875) (19,8346) (19,8346) (19,8346) (19,8346) (19,8346) (19,8346) (19,8346) (19,8346) (19,8346) (19,8346) (19,8346) (19,8346) (19,8346) (19,8346) (19,8346) (19,8346) (19,8346) (19,8346) (19,8346) (19,8346) (19,8346) (19,8346) (19,8346) (19,8346) (19,8346) (19,8346) (19,8346) (19,8346) (19,8346) (19,8346) (19,8346) (19,8346) (19,8346) (19,8346) (19,8346) (19,8346) (19,8346) (19,8346) (19,8346) (19,8346) (19,8346) (19,8346) (19,8346) (19,8346) (19,8346) (19,8346) (19,8346) (19,8346) (19,8346) (19,8346) (19,8346) (19,8346) (19,8346) (19,8346) (19,8346) (19,8346) (19,8346) (19,8346) (19,8346) (19,8346) (19,8346) (19,8346) (19,8346) (19,8346) (19,8346) (19,8346) (19,8346) (19,8346) (19,8346) (19,8346) (19,8346) (19,8346) (19,8346) (19,8346) (19,8346) (19,8346) (19,8346) (19,8346) (19,8346) (19,8346) (19,8346) (19,8346) (19,8346) (19,8346) (19,8346) (19,8346) (19,8346) (19,8346) (19,8346) (19,8346) (19,8346) (19,8346) (19,8346) (19,8346) (19,8346) (19,8346) (19,8346) (19,8346) (19,8346) (19,8346) (19,8346) (19,8346) (19,8346) (19,8346) (19,8346) (19,8346) (19,8346) (19,8346) (19,8346) (19,8346) (19,8346) (19,8346) (19,8346) (19,8346) (19,8346) (19,8346) (19,8346) (19,8346) (19,8346) (19,8346) (19,8346) (19,8346) (19,8346) (19,8346) (19,8346) (19,8346) (19,8346) (19,8346) (19,8346) (19,8346) (19,8346) (19,8346) (19,8346) (19,8346) (19,8346) (19,8346) (19,8346) (19,8346) (19,8346) (19,8346) (19,8346) (19,8346) (19,8346) (19,8346) (19,8346) (19,8346) (19,8346) (19,8346) (19,8346) (19,8346) (19,8346) (19,8346) (19,8346) (19,8346) (19,8346) (19,8346) (19,8346) (19,8346) (19,8346) (19,8346) (19,8346) (19,8346) (19,8346) (19,8346) (19,8346) (19,8346) (19,8346) (19,8346) (19,8346) (19,8346) (19,8346) (19,8346) (19,8346) (19,8346) (19,8346) (19,8346) (19,8346) (19,8346) (19,8346) (19,8346) (19,8346) (19,8346) (19,8346) (19,8346) (19,8346) (19,8346) (19,8346) (19,8346) (19,8346) (19,8346) (19,8346) (19,8346) (19,8346) (19,8346) (19,8346) (19,8346) (19,8346) (19,8346) (NP8101 - Increasing 4% Vacancy Savings to 7%		(153 861)	(154 401)
Carrell Florid			THE COLUMN 470 VACABLE COLUMN	Federal Fund		
PL11001 - Medicaid Physical Svc Caseload						
Federal Fund 13,131,776 16,891,140 688 13,131,776 16,891,141 13,131,776 16,891,141 16,891,141 13,131,776 16,891,141 16,891,141 16,891,141 16,891,141 16,891,141 16,891,141 16,891,141 16,891,141 16,891,141 16,891,141 16,891,141 16,891,141 16,891,141 16,891,141 16,891,141 16,891,141 16,891,141 16,891,141 16,891,141 16,891,141 16,891,141 16,891,141 16,891,141 16,891,141 16,891,141 16,891,141 16,891,141 16,891,141 16,891,141 16,891,141 16,891,141 16,891,141 16,891,141 16,891,141 16,891,141 16,891,141 16,891,141 16,891,141 16,891,141 16,891,141 16,891,141 16,891,141 16,891,141 16,891,141 16,891,141 16,891,141 16,891,141 16,891,141 16,891,141 16,891,141 16,891,141 16,891,141 16,891,141 16,891,141 16,891,141 16,891,141 16,891,141 16,891,141 16,891,141 16,891,141 16,891,141 16,891,141 16,891,141 16,891,141 16,891,141 16,891,141 16,891,141 16,891,141 16,891,141 16,891,141 16,891,141 16,891,141 16,891,141 16,891,141 16,891,141 16,891,141 16,891,141 16,891,141 16,891,141 16,891,141 16,891,141 16,891,141 16,891,141 16,891,141 16,891,141 16,891,141 16,891,141 16,891,141 16,891,141 16,891,141 16,891,141 16,891,141 16,891,141 16,891,141 16,891,141 16,891,141 16,891,141 16,891,141 16,891,141 16,891,141 16,891,141 16,891,141 16,891,141 16,891,141 16,891,141 16,891,141 16,891,141 16,891,141 16,891,141 16,891,141 16,891,141 16,891,141 16,891,141 16,891,141 16,891,141 16,891,141 16,891,141 16,891,141 16,891,141 16,891,141 16,891,141 16,891,141 16,891,141 16,891,141 16,891,141 16,891,141 16,891,141 16,891,141 16,891,141 16,891,141 16,891,141 16,891,141 16,891,141 16,891,141 16,891,141 16,891,141 16,891,141 16,891,141 16,891,141 16,891,141 16,891,141 16,891,141 16,891,141 16,891,141 16,891,141 16,891,141 16,891,141 16,891,1				State Special Fund		
Federal Fund 13,131,776 16,891,140 688 13,131,776 16,891,141 13,131,776 16,891,141 16,891,141 13,131,776 16,891,141 16,891,141 16,891,141 16,891,141 16,891,141 16,891,141 16,891,141 16,891,141 16,891,141 16,891,141 16,891,141 16,891,141 16,891,141 16,891,141 16,891,141 16,891,141 16,891,141 16,891,141 16,891,141 16,891,141 16,891,141 16,891,141 16,891,141 16,891,141 16,891,141 16,891,141 16,891,141 16,891,141 16,891,141 16,891,141 16,891,141 16,891,141 16,891,141 16,891,141 16,891,141 16,891,141 16,891,141 16,891,141 16,891,141 16,891,141 16,891,141 16,891,141 16,891,141 16,891,141 16,891,141 16,891,141 16,891,141 16,891,141 16,891,141 16,891,141 16,891,141 16,891,141 16,891,141 16,891,141 16,891,141 16,891,141 16,891,141 16,891,141 16,891,141 16,891,141 16,891,141 16,891,141 16,891,141 16,891,141 16,891,141 16,891,141 16,891,141 16,891,141 16,891,141 16,891,141 16,891,141 16,891,141 16,891,141 16,891,141 16,891,141 16,891,141 16,891,141 16,891,141 16,891,141 16,891,141 16,891,141 16,891,141 16,891,141 16,891,141 16,891,141 16,891,141 16,891,141 16,891,141 16,891,141 16,891,141 16,891,141 16,891,141 16,891,141 16,891,141 16,891,141 16,891,141 16,891,141 16,891,141 16,891,141 16,891,141 16,891,141 16,891,141 16,891,141 16,891,141 16,891,141 16,891,141 16,891,141 16,891,141 16,891,141 16,891,141 16,891,141 16,891,141 16,891,141 16,891,141 16,891,141 16,891,141 16,891,141 16,891,141 16,891,141 16,891,141 16,891,141 16,891,141 16,891,141 16,891,141 16,891,141 16,891,141 16,891,141 16,891,141 16,891,141 16,891,141 16,891,141 16,891,141 16,891,141 16,891,141 16,891,141 16,891,141 16,891,141 16,891,141 16,891,141 16,891,141 16,891,141 16,891,141 16,891,141 16,891,141 16,891,141 16,891,141 16,891,141 16,891,1			DI 44004 Mediesid Physical Cos Cossical		20 007 004	60 447 541
General Fund 1,131,97.76 16,891,141 5late Special Fund 762,065 2,351,735 7,300,000 7,000 7,000 7,000 7,000 7,000 7,000 7,000 7,000 7,000 7,000 7,000 7,000 7,000 7,000 7,000 7,000 7,000 7,000 7,000 7,000 7,000 7,000 7,000 7,000 7,000 7,000 7,000 7,000 7,000 7,000 7,000 7,000 7,000 7,000 7,000 7,000 7,000 7,000 7,000 7,000 7,000 7,000 7,000 7,000 7,000 7,000 7,000 7,000 7,000 7,000 7,000 7,000 7,000 7,000 7,000 7,000 7,000 7,000 7,000 7,000 7,000 7,000 7,000 7,000 7,000 7,000 7,000 7,000 7,000 7,000 7,000 7,000 7,000 7,000 7,000 7,000 7,000 7,000 7,000 7,000 7,000 7,000 7,000 7,000 7,000 7,000 7,000 7,000 7,000 7,000 7,000 7,000 7,000 7,000 7,000 7,000 7,000 7,000 7,000 7,000 7,000 7,000 7,000 7,000 7,000 7,000 7,000 7,000 7,000 7,000 7,000 7,000 7,000 7,000 7,000 7,000 7,000 7,000 7,000 7,000 7,000 7,000 7,000 7,000 7,000 7,000 7,000 7,000 7,000 7,000 7,000 7,000 7,000 7,000 7,000 7,000 7,000 7,000 7,000 7,000 7,000 7,000 7,000 7,000 7,000 7,000 7,000 7,000 7,000 7,000 7,000 7,000 7,000 7,000 7,000 7,000 7,000 7,000 7,000 7,000 7,000 7,000 7,000 7,000 7,000 7,000 7,000 7,000 7,000 7,000 7,000 7,000 7,000 7,000 7,000 7,000 7,000 7,000 7,000 7,000 7,000 7,000 7,000 7,000 7,000 7,000 7,000 7,000 7,000 7,000 7,000 7,000 7,000 7,000 7,000 7,000 7,000 7,000 7,000 7,000 7,000 7,000 7,000 7,000 7,000 7,000 7,000 7,000 7,000 7,000 7,000 7,000 7,000 7,000 7,000 7,000 7,000 7,000 7,000 7,000 7,000 7,000 7,000 7,000 7,000 7,000 7,000 7,000 7,000 7,000 7,000 7,000 7,000 7,000 7,000 7,000 7,000 7,000 7,000 7,000 7,000 7,000 7,000 7,0			FLT 1001 - Medicaid Physical SVC Caseload	Federal Fund		
State Special Fund 762,065 2,381,735						
PL11002 - Medicaid FMAP						
Federal Fund				•		
PL11003 - Medicare Buy - In Caseload			PL11002 - Medicaid FMAP			-
PL11003 - Medicare Buy - In Caseload Federal Fund 1,950,776 3,326,572					the state of the s	
PL11004 - Medicaid Breast & Cervical Cancer				General Fund	3,997,007	5,668,701
PL11004 - Medicaid Breast & Cervical Cancer			PL11003 - Medicare Buy - In Caseload		2,890,467	5,320,572
PL11004 - Medicaid Breast & Cervical Cancer Federal Fund			•	Federal Fund		
Federal Fund				General Fund	939,691	1,754,193
Federal Fund						
PL11005 - Clawback Base Adjustment			PL11004 - Medicaid Breast & Cervical Cancer	Fodoral Fund		
PL11005 - Clawback Base Adjustment General Fund R53,782 1,302,427						
PL11006 - Medicaid Caseload - Children's Mental Health				Ochician i unu	10,000	32,300
PL11006 - Medicaid Caseload - Children's Mental Health			PL11005 - Clawback Base Adjustment		853,782	1,302,427
Federal Fund 4,830,513 6,503,580 6,503,580 6,503,580 75,471 75,471 75,471 75,471 75,471 75,471 75,471 75,471 75,471 75,471 75,471 75,471 75,471 75,471 75,471 75,471 75,471 75,471 75,471 75,471 75,471 75,471 75,471 75,471 75,471 75,471 75,471 75,471 75,471 75,471 75,471 75,471 75,471 75,471 75,471 75,471 75,471 75,471 75,471 75,471 75,471 75,471 75,471 75,471 75,471 75,471 75,471 75,471 75,471 75,471 75,471 75,471 75,471 75,471 75,471 75,471 75,471 75,471 75,471 75,471 75,471 75,471 75,471 75,471 75,471 75,471 75,471 75,471 75,471 75,471 75,471 75,471 75,471 75,471 75,471 75,471 75,471 75,471 75,471 75,471 75,471 75,471 75,471 75,471 75,471 75,471 75,471 75,471 75,471 75,471 75,471 75,471 75,471 75,471 75,471 75,471 75,471 75,471 75,471 75,471 75,471 75,471 75,471 75,471 75,471 75,471 75,471 75,471 75,471 75,471 75,471 75,471 75,471 75,471 75,471 75,471 75,471 75,471 75,471 75,471 75,471 75,471 75,471 75,471 75,471 75,471 75,471 75,471 75,471 75,471 75,471 75,471 75,471 75,471 75,471 75,471 75,471 75,471 75,471 75,471 75,471 75,471 75,471 75,471 75,471 75,471 75,471 75,471 75,471 75,471 75,471 75,471 75,471 75,471 75,471 75,471 75,471 75,471 75,471 75,471 75,471 75,471 75,471 75,471 75,471 75,471 75,471 75,471 75,471 75,471 75,471 75,471 75,471 75,471 75,471 75,471 75,471 75,471 75,471 75,471 75,471 75,471 75,471 75,471 75,471 75,471 75,471 75,471 75,471 75,471 75,471 75,471 75,471 75,471 75,471 75,471 75,471 75,471 75,471 75,471 75,471 75,471 75,471 75,471 75,471 75,471 75,471 75,471 75,471 75,471 75,471 75,471 75,471 75,471 75,471 75,471 75,471 75,471 75,471 75,471 7				General Fund	853,782	1,302,427
Federal Fund 4,830,513 6,503,580 6,503,580 6,503,580 75,471 75,471 75,471 75,471 75,471 75,471 75,471 75,471 75,471 75,471 75,471 75,471 75,471 75,471 75,471 75,471 75,471 75,471 75,471 75,471 75,471 75,471 75,471 75,471 75,471 75,471 75,471 75,471 75,471 75,471 75,471 75,471 75,471 75,471 75,471 75,471 75,471 75,471 75,471 75,471 75,471 75,471 75,471 75,471 75,471 75,471 75,471 75,471 75,471 75,471 75,471 75,471 75,471 75,471 75,471 75,471 75,471 75,471 75,471 75,471 75,471 75,471 75,471 75,471 75,471 75,471 75,471 75,471 75,471 75,471 75,471 75,471 75,471 75,471 75,471 75,471 75,471 75,471 75,471 75,471 75,471 75,471 75,471 75,471 75,471 75,471 75,471 75,471 75,471 75,471 75,471 75,471 75,471 75,471 75,471 75,471 75,471 75,471 75,471 75,471 75,471 75,471 75,471 75,471 75,471 75,471 75,471 75,471 75,471 75,471 75,471 75,471 75,471 75,471 75,471 75,471 75,471 75,471 75,471 75,471 75,471 75,471 75,471 75,471 75,471 75,471 75,471 75,471 75,471 75,471 75,471 75,471 75,471 75,471 75,471 75,471 75,471 75,471 75,471 75,471 75,471 75,471 75,471 75,471 75,471 75,471 75,471 75,471 75,471 75,471 75,471 75,471 75,471 75,471 75,471 75,471 75,471 75,471 75,471 75,471 75,471 75,471 75,471 75,471 75,471 75,471 75,471 75,471 75,471 75,471 75,471 75,471 75,471 75,471 75,471 75,471 75,471 75,471 75,471 75,471 75,471 75,471 75,471 75,471 75,471 75,471 75,471 75,471 75,471 75,471 75,471 75,471 75,471 75,471 75,471 75,471 75,471 75,471 75,471 75,471 75,471 75,471 75,471 75,471 75,471 75,471 75,471 75,471 75,471 75,471 75,471 75,471 75,471 75,471 75,471 75,471 75,471 75,471 75,471 75,471 7			DI 44000 Medicaid Constant Childrents Montal Health		7 457 070	0.700.400
PL11007 - Indian Health Services Caseload			PLT1006 - Medicaid Caseload - Children's Mental Health	Endoral Fund		
State Special Fund 22,796 75,471						
PL11008 - CHIP Caseload						
PL11008 - CHIP Caseload						
PL11008 - CHIP Caseload			PL11007 - Indian Health Services Caseload			
Federal Fund General Fund General Fund General Fund General Fund State Special Fund 1,143,839 1,605,996				Federal Fund	2,431,146	3,534,592
Federal Fund General Fund General Fund General Fund General Fund State Special Fund 1,143,839 1,605,996			PL 11008 - CHIP Caseload		8 948 058	12 507 107
PL11009 - CHIP SSR Fund Adjustment			Orm Oddolodd	Federal Fund		
State Special Fund 1,143,839 1,605,996						
State Special Fund 0 0 0						
State Special Fund 0 0 0			D		_	_
PL11010 - Medicaid Organ Transplants 3,075,977 3,033,060 Federal Fund 5,075,977 2,033,060 State Special Fund 1,000,000 1,000,000 PL11011 - Healthy Montana Kids Plan 52,572,441 56,018,986 Federal Fund 35,178,639 37,420,017 State Special Fund 17,393,802 18,598,969 PL11034 - Big Sky Rx Base Adjustment - Biennial 3,200,000 3,200,000 PL11035 - Pharmassist Program 234,980 234,980 PL11039 - Hospital Utilization Fee 13,071,802 14,950,769 Federal Fund 8,822,159 10,021,500 State Special Fund 4,249,643 4,929,269 PL11041 - CHIP - FMAP Rate Increase 0 0 0			PL11009 - CHIP SSR Fund Adjustment	Ctoto Consid Food		
Federal Fund 2,075,977 2,033,060 State Special Fund 1,000,000 1,000,000 1,000,000				State Special Fund	U	0
Federal Fund 2,075,977 2,033,060 State Special Fund 1,000,000 1,000,000 1,000,000			PL11010 - Medicaid Organ Transplants		3.075.977	3.033.060
State Special Fund 1,000,000 1,000,000 1,000,000 1,000,000 1,000,000 1,000,000 1,000,000 1,000,000 1,000,000 1,000,000 1,000,000 1,000,000 1,000,000 1,000,000 1,000,000 1,000,000 1,000,000 1,000,000 1,000,000 1,000,000 1,000,000 1,000,000 1,000,000 1,000,000 1,000,000 1,000,000 1,000,000 1,000,000 1,000,000 1,000,000 1,000,000 1,000,000 1,000,000 1,000,000 1,000,000 1,000,000 1,000,000 1,000,000 1,000,000 1,000,000 1,000,000 1,000,000 1,000,000 1,000,000 1,000,000 1,000,000 1,000,000 1,000,000 1,000,000 1,000,000 1,000,000 1,000,000 1,000,000 1,000,000 1,000,000 1,000,000 1,000,000 1,000,000 1,000,000 1,000,000 1,000,000 1,000,000 1,000,000 1,000,000 1,000,000 1,000,000 1,000,000 1,000,000 1,000,000 1,000,000 1,000,000 1,000,000 1,000,000 1,000,000 1,000,000 1,000,000 1,000,000 1,000,000 1,000,000 1,000,000 1,000,000 1,000,000 1,000,000 1,000,000 1,000,000 1,000,000 1,000,000 1,000,000 1,000,000 1,000,000 1,000,000 1,000,000 1,000,000 1,000,000 1,000,000 1,000,000 1,000,000 1,000,000 1,000,000 1,000,000 1,000,000 1,000,000 1,000,000 1,000,000 1,000,000 1,000,000 1,000,000 1,000,000 1,000,000 1,000,000 1,000,000 1,000,000 1,000,000 1,000,000 1,000,000 1,000,000 1,000,000 1,000,000 1,000,000 1,000,000 1,000,000 1,000,000 1,000,000 1,000,000 1,000,000 1,000,000 1,000,000 1,000,000 1,000,000 1,000,000 1,000,000 1,000,000 1,000,000 1,000,000 1,000,000 1,000,000 1,000,000 1,000,000 1,000,000 1,000,000 1,000,000 1,000,000 1,000,000 1,000,000 1,000,000 1,000,000 1,000,000 1,000,000 1,000,000 1,000,000 1,000,000 1,000,000 1,000,000 1,000,000 1,000,000 1,000,000 1,000,000 1,000,000 1,000,000 1,000,000 1,000,000 1,000,000 1,000,000 1,000,000 1,000,000 1,000,000 1,000,000 1,000,000 1,000,0				Federal Fund		
PL11011 - Healthy Montana Kids Plan 52,572,441 56,018,986 Federal Fund State Special Fund 35,178,639 37,420,017 State Special Fund 17,393,802 18,598,969 PL11034 - Big Sky Rx Base Adjustment - Biennial 3,200,000 3,200,000 State Special Fund 3,200,000 3,200,000 PL11035 - Pharmassist Program 234,980 234,980 State Special Fund 234,980 234,980 PL11039 - Hospital Utilization Fee 13,071,802 14,950,769 Federal Fund State Special Fund 8,822,159 10,021,500 State Special Fund 4,249,643 4,929,269 PL11041 - CHIP - FMAP Rate Increase 0 0						
Federal Fund State Special Fund State Special Fund 17,393,802 18,598,969						
State Special Fund 17,393,802 18,598,969 PL11034 - Big Sky Rx Base Adjustment - Biennial 3,200,000 3,200,000 State Special Fund 3,200,000 3,200,000 PL11035 - Pharmassist Program 234,980 234,980 State Special Fund 234,980 234,980 PL11039 - Hospital Utilization Fee 13,071,802 14,950,769 Federal Fund 8,822,159 10,021,500 State Special Fund 4,249,643 4,929,269 PL11041 - CHIP - FMAP Rate Increase 0 0			PL11011 - Healthy Montana Kids Plan	Endowl End		
PL11034 - Big Sky Rx Base Adjustment - Biennial 3,200,000 3,200,000 State Special Fund 3,200,000 3,200,000 PL11035 - Pharmassist Program 234,980 234,980 State Special Fund 234,980 234,980 PL11039 - Hospital Utilization Fee 13,071,802 14,950,769 Federal Fund 8,822,159 10,021,500 State Special Fund 4,249,643 4,929,269 PL11041 - CHIP - FMAP Rate Increase 0 0						
PL11035 - Pharmassist Program 234,980 234,980 State Special Fund 234,980 234,980 PL11039 - Hospital Utilization Fee 13,071,802 14,950,769 Federal Fund State Special Fund 8,822,159 10,021,500 State Special Fund 4,249,643 4,929,269 PL11041 - CHIP - FMAP Rate Increase 0 0				otate opecial Fund	17,383,002	10,080,808
PL11035 - Pharmassist Program 234,980 234,980 State Special Fund 234,980 234,980 PL11039 - Hospital Utilization Fee 13,071,802 14,950,769 Federal Fund State Special Fund 8,822,159 10,021,500 A,249,643 4,249,643 4,929,269 PL11041 - CHIP - FMAP Rate Increase 0 0			PL11034 - Big Sky Rx Base Adjustment - Biennial		3,200,000	3,200,000
PL11039 - Hospital Utilization Fee 13,071,802 14,950,769 Federal Fund State Special Fund 8,822,159 10,021,500 State Special Fund 4,249,643 4,929,269 PL11041 - CHIP - FMAP Rate Increase 0 0				State Special Fund		3,200,000
PL11039 - Hospital Utilization Fee 13,071,802 14,950,769 Federal Fund State Special Fund 8,822,159 10,021,500 State Special Fund 4,249,643 4,929,269 PL11041 - CHIP - FMAP Rate Increase 0 0						
PL11039 - Hospital Utilization Fee 13,071,802 14,950,769 Federal Fund 8,822,159 10,021,500 State Special Fund 4,249,643 4,929,269 PL11041 - CHIP - FMAP Rate Increase 0 0			PL11035 - Pharmassist Program	Otata Occasi i E		
Federal Fund 8,822,159 10,021,500 State Special Fund 4,249,643 4,929,269				State Special Fund	234,980	234,980
Federal Fund 8,822,159 10,021,500 State Special Fund 4,249,643 4,929,269			PL11039 - Hospital Utilization Fee		13.071.802	14.950.769
State Special Fund 4,249,643 4,929,269 PL11041 - CHIP - FMAP Rate Increase 0 0				Federal Fund		
			PLA4044 OUR FMAR Bots loss		-	_
Federal Fund (235,282) (336,103)			PL11041 - CHIP - FMAP Rate Increase	Forderel First		_
	I			reuerai rund	(235,282)	(336,103)

Section	Agency	Program OTO	DP Name	Fund Type	FY 2010	FY 2011
				General Fund	109,939	160,464
				State Special Fund	125,343	175,639
			PL11042 - PRTF Reimbursement To Include State Plan Services		474,630	474,630
				Federal Fund General Fund	320,328 154,302	318,144 156,486
				Gonorai i una		
			PL7101 - Fuel Inflation Reduction	Federal Fund	(21)	(24) (16)
				General Fund	(14) (7)	(8)
		HUMAN AND COM	MUNITY SERVICES		235,625,178	244,704,104
	-	Ongoin	ng		235,625,178	244,704,104
			Adjusted Base	Federal Fund	209,652,048 177,263,403	209,736,326 177,308,541
				General Fund	31,172,676	31,211,500
				State Special Fund	1,215,969	1,216,285
			NP20004 - Child Care Administration		52,693	52,764
				Federal Fund	52,693	52,764
			NP20009 - TANF Second-Chance Homes		300,000	300,000
				Federal Fund	300,000	300,000
			NP20013 - IHSB Contract Monitoring and Preparation		77,006	77,034
				Federal Fund	77,006	77,034
			NP20017 - Family Economic Security Grant Program		2,000,000	2,000,000
			Nr 20017 - Family Economic Security Grant Program	Federal Fund	2,000,000	2,000,000
			NP20020 Paduation of Child Care Market Pete Incress		(290.025)	(DEE 74E)
			NP20020 - Reduction of Child Care Market Rate Increase	General Fund	(280,925) (280,925)	(855,745) (855,745)
						,
			NP8101 - Increasing 4% Vacancy Savings to 7%	Federal Fund	(697,327) (373,722)	(699,751) (374,964)
				General Fund	(320,672)	(321,839)
				State Special Fund	(2,933)	(2,948)
			PL20001 - Child and Adult Care Food Program PL Adj		500,000	750,000
				Federal Fund	500,000	750,000
			PL20002 - Child Care FPI, Market Rate, Caseload, Inc.		949,321	2,231,230
				General Fund	949,321	2,231,230
			PL20005 - TANF Cash Benefit Increase		1,800,235	2,342,084
				Federal Fund	1,800,235	2,342,084
			PL20006 - OPA Offices and Central Office Rent Increases		362,413	316,622
			1 E20000 - Of A Offices and Central Office Rent Increases	Federal Fund	183,381	160,211
				General Fund	177,184	154,796
				State Special Fund	1,848	1,615
			PL20007 - Field Eligibility Staff Increase		317,306	587,672
1				Federal Fund General Fund	168,778 146,995	297,162
1				State Special Fund	1,533	287,683 2,827
1			DI 20008 - SNAD/Food Stamp Panafite	•		
			PL20008 - SNAP/Food Stamp Benefits	Federal Fund	19,101,129 19,101,129	26,358,501 26,358,501
1			Di 20044 Child Core for Worldon Corestel - 7 1 2			
			PL20011 - Child Care for Working Caretaker Relatives	Federal Fund	466,704 466,704	485,072 485,072
1						
1			PL20015 - IHSB Present Law Increases	Federal Fund	1,010,000 950,000	1,010,000 950,000
1				State Special Fund	60,000	60,000
1			PL20018 - Restore Overtime/Holidays Worked		30,000	30,000
			- LEGGIO - NESIGIE OVERLINIE/HONIdayS WOINEU	Federal Fund	16,662	16,662
1				General Fund	13,200	13,200
1				State Special Fund	138	138
1			PL7101 - Fuel Inflation Reduction		(15,425)	(17,705)
1				Federal Fund General Fund	(14,529) (894)	(16,677) (1,025)
				State Special Fund	(2)	(3)
1	1	PUBLIC HEALTH 8	& SAFETY DIVISION		64,846,658	66,454,323
1	-	Ongoin			64,846,658	66,454,323
			Adjusted Base	Fadami Fini	60,739,742	60,784,004
				Federal Fund General Fund	41,245,413 2,887,242	41,257,286 2,891,974
•				Constant unu	2,001,212	2,501,014

Section	Agency	Program	ото	DP Name	Fund Type	FY 2010	FY 2011
					State Special Fund	16,607,087	16,634,744
				NP70004 - Emergency Dept/Hosp Discharge Data Surveillance	State Special Fund	150,000 150,000	150,000 150,000
				NETTOOR For I had below Brown for Brown	514115 Sp 551411 1 4111		
				NP70005 - Establish Injury Prevention Program	State Special Fund	125,000 125,000	125,000 125,000
				NP70007 - Cont. 2009 Bien. Funds: Offset Contraceptive Costs		500,000	500,000
				The second secon	General Fund	500,000	500,000
				NP70013 - National Laboratory Systems (NLS) Grant		199,542	199,542
					Federal Fund	199,542	199,542
				NP70014 - MT Health Professional Recruit/Reten Incentive Pgm		75,000	75,000
					State Special Fund	75,000	75,000
				NP70015 - Increased Funding for HIV Treatment		84,000	84,000
					State Special Fund	84,000	84,000
				NP70016 - Local WIC Farmer's Market Support	01-1-0	30,000	30,000
					State Special Fund	30,000	30,000
				NP70019 - Adolescent Immunization	State Special Fund	400,000 400,000	400,000 400,000
					otato opeciai i unu		
1				NP70021 - Nutrition and Physical Activity Program	Federal Fund	373,960 373,960	373,960 373,960
				ND70022 Postero Conoral Fund for Bublic Hookh Labo		330,000	330,000
				NP70022 - Restore General Fund for Public Health Labs	General Fund	330,000	330,000
				NP70023 - Family Planning Waiver - Biennial		0	500,000
				N 70025 - 1 annly 1 anning waver - Dictima	Federal Fund	0	500,000
				NP8101 - Increasing 4% Vacancy Savings to 7%		(333,755)	(334,723)
				g a g a g a g a g a g a g a g a g a g a	Federal Fund	(209,468)	(210,090)
					General Fund State Special Fund	(33,814) (90,473)	(33,897) (90,736)
				PL70001 - Increased Federal Spending Authority For WIC		1,979,255	3,043,708
				12.0001 moreacca reactal openang namenty reliving	Federal Fund	1,979,255	3,043,708
				PL70003 - Increased Authority for Children's Special Health		200,000	200,000
					State Special Fund	200,000	200,000
				PL70008 - Adolescent Immunization Outreach Program		57,486	57,486
					Federal Fund	57,486	57,486
				PL70011 - Authority for Laboratory to Cover Increased Expens	0	125,000	125,000
					State Special Fund	125,000	125,000
				PL70020 - Reduce Environmental Lab Base Budget	General Fund	(349,990) (349,990)	(349,990) (349,990)
					General Fullu	,	, , ,
				PL70100 - Newborn Screening Follow-Up Program	State Special Fund	161,980 161,980	161,980 161,980
1				PL7101 - Fuel Inflation Reduction	F wind		
1				1 Et 101 - 1 del lilliadion reduction	Federal Fund	(562) (242)	(644) (275)
1					General Fund State Special Fund	(108) (212)	(126) (243)
		OHALITY A	CCIID A	NCE DIVISION	,		
			Ongoin	•		9,150,703 9,150,703	9,166,546 9,166,546
				Adjusted Base	Federal Fund	9,006,933 6,063,099	9,024,475 6,073,721
1					General Fund	2,810,148	2,817,009
1					State Special Fund	133,686	133,745
1				NP80002 - FTE For Medical Marijuana Program	State Special Fund	25,043 25,043	25,049 25,049
1					otato opecial Fullu		
				NP80009 - Lien and Estate Funding	Federal Fund	183,000 91,500	183,000 91,500
1					State Special Fund	91,500	91,500
				NP80010 - Data Systems Maintenance		0	46,800
1					Federal Fund General Fund	0	23,400 23,400
				ND90044 CHIMES Enhancements			
ı				NP80011 - CHIMES Enhancements		58,500	0

			HB 2 Detailed Agency Budgets			
Section	Agency Program	ОТО	DP Name	Fund Type	FY 2010	FY 2011
	5 , 30			Federal Fund	29,250	0
				General Fund	29,250	0
				General Fullu	29,200	U
			NID9404 Increasing 40/ Vecency Sovings to 70/		(24E 620)	(246 402)
			NP8101 - Increasing 4% Vacancy Savings to 7%		(215,620)	(216,102)
				Federal Fund	(123,593)	(125,119)
				General Fund	(89,297)	(88,251)
				State Special Fund	(2,730)	(2,732)
			PL7101 - Fuel Inflation Reduction		(169)	(194)
				Federal Fund	(76)	(87)
				General Fund	(93)	(107)
			PL80001 - Annualization FTE Utilization		13,748	13,753
				Federal Fund	13,748	13,753
					-,	-,
			PL80006 - Address CMS Task Orders and Workload		59,000	59,000
			1 E00000 Padarooo Omo Pada Ordoro dria Workload	Federal Fund	59,000	59,000
				rederal Fullu	59,000	39,000
			DI 90007 DEDM Eunding		0	0
			PL80007 - PERM Funding		0	0
				Federal Fund	(56,175)	(12,754)
				General Fund	56,175	12,754
			PL80008 - Rent Funding		20,268	30,765
Ī				Federal Fund	10,457	15,860
Ī				General Fund	9,589	14,568
Ī				State Special Fund	222	337
Ī						
Ī	SENIOR & I	LONG-T	ERM CARE		264,227,275	266,067,796
Ī		Ongoin			264,187,275	266,027,796
	•	Unguli	Adjusted Base		237,154,867	237,213,322
Ī			Aujusted Base	Fodoral Fired		
Ī				Federal Fund	157,454,057	157,470,441
				General Fund	50,176,735	50,221,745
				State Special Fund	29,524,075	29,521,136
			NP22102 - MVH Dom/Nursing Wing Facility Upgrades		165,000	165,000
				State Special Fund	165,000	165,000
			NP22105 - MT Vets Home Safety Officer		55,470	55,488
				State Special Fund	55,470	55,488
						33, 133
			NP22112 - New APS Field Staff		146,784	238,058
			THE ZETTE HOW AT O FICIA OLAN	State Special Fund		•
				State Special Fund	146,784	238,058
			NIDOCALE MENALULA NAME ONA PETE		000 074	004.544
			NP22115 - MT Vets Home New CNAs FTE		223,874	224,514
				State Special Fund	223,874	224,514
			NP22117 - MVH Additional Aggregate RNs		183,095	183,790
				State Special Fund	183,095	183,790
				•	,	,
			NP22118 - MVH Additional Aggregate LPNs		30,561	30,656
				State Special Fund	30,561	30,656
Ī				otato opoolal i uliu	30,301	50,050
Ī			NP22119 - MVH Additional Aggregate CNAs		134,655	135,114
Ī			141 22 110 - INTH Additional Aggregate ONAS	State Special Ford		
1				State Special Fund	134,655	135,114
Ī			NIDOGGOO MIVIL A JUSTian LA CONTROL A SUCCESSION DE LOS		440.000	447.545
Ī			NP22120 - MVH Additional Aggregate Activity Positions		110,656	111,017
				State Special Fund	110,656	111,017
Ī						
Ī			NP22122 - MVH Wage Increases Based On Wage Survey		33,525	134,090
				State Special Fund	33,525	134,090
Ī				•	•	
1			NP22223 - Additional Funding for SLTC HCBS		5,529,160	5,456,203
1			<u> </u>	Federal Fund	3,529,160	3,456,203
				General Fund	2,000,000	2,000,000
Ī				Jonata i unu	_,000,000	_,000,000
1			NP8101 - Increasing 4% Vacancy Savings to 7%		(129,446)	(129,863)
			C.C. Morodoning 470 recently durings to 170	Federal Fund		
Ī					(36,729)	(36,836)
Ī				General Fund	(91,161)	(91,462)
Ī				State Special Fund	(1,556)	(1,565)
1			PLOCOS Mantana Vatanania Han C. C		05	0=0 00=
Ī			PL22201 - Montana Veteran's Home Contingency Fund		250,000	250,000
				State Special Fund	250,000	250,000
1						
Ī			PL22202 - Healthcare for Healthcare Workers		5,130,000	5,130,000
Ī				Federal Fund	3,462,237	3,438,639
				General Fund	917,763	0
Ī				State Special Fund	750,000	1,691,361
1					,	,== 1,001
			PL22203 - Dept of Transportation Cars		20,006	26,908
1				Federal Fund		
1				Federal Fund	10,003	13,454
I				General Fund	10,003	13,454
1						

				HB 2 Detailed Agency Budgets			
Section	Agency	Program	ОТО	DP Name	Fund Type	FY 2010	FY 2011
				PL22205 - Nursing Home IGT Adjustment	Federal Fund	(302,357)	137,799 2,902
					State Special Fund	(267,145) (35,212)	134,897
				PL22206 - Annualize Nursing Home Provider Increase		3,581,868	3,594,297
				TELEGO PARTICULES TOTAL TOTAL MOTORS	Federal Fund	2,459,266	2,459,266
					General Fund	1,097,351	1,109,780
					State Special Fund	25,251	25,251
				PL22207 - Annualize Home Based Provider Increase		750,184	750,184
					Federal Fund	513,951	513,951
					General Fund	217,738	217,738
					State Special Fund	18,495	18,495
				PL22208 - Annualize Community Based Waiver Increase		724,808	724,808
					Federal Fund	492,362	490,767
					General Fund	253,509	255,104
					State Special Fund	(21,063)	(21,063)
				PL22209 - Annualize Aging Services Provider Increase		226,310	226,310
					General Fund	226,310	226,310
				PL22210 - MVH Restore Overtime/Holidays Worked.		380,165	389,160
					State Special Fund	380,165	389,160
1				PL22211 - State Supplemental Payments		37,825	91,833
1					General Fund	37,825	91,833
1				PL22212 - Annualize Waiver and Fund Switch		550,112	550,112
1					Federal Fund	373,691	372,481
					General Fund	(234,307)	(233,097)
					State Special Fund	410,728	410,728
				PL22213 - Annualize IGT Offset Funding		845,412	845,412
					General Fund	845,412	845,412
				PL22214 - Home Based Caseload		4 111 406	6,134,225
				PLZZZ14 - HOIIIE Based Caseload	Federal Fund	4,111,496 2,774,849	4,111,771
					General Fund	1,336,647	2,022,454
				DI 20045 Numain a Harra Canada ad Adinastra ant		2 570 204	2 662 045
				PL22215 - Nursing Home Caseload Adjustment	Fodoral Fund	3,578,394	2,663,915
					Federal Fund General Fund	2,415,058 1,163,336	1,785,622 878,293
				DI 2004C Medicaid Number Llaws FMAD Adjustment			0
				PL22216 - Medicaid Nursing Home FMAP Adjustment	Federal Fund	0 (1,001,433)	(1.254.129)
					General Fund	1,001,433	(1,354,138) 1,354,138
				PL22217 - Medicaid Waiver FMAP Adjustment		0	0
					Federal Fund	(204,504)	(276,529)
					General Fund	204,504	276,529
				PL22218 - Home Based Medicaid FMAP Adj		0	0
1					Federal Fund General Fund	(203,817) 203,817	(275,601) 275,601
1					General Fullu	203,017	ا ۱۵٫۵۱
				PL22219 - Operating Costs Adjustments		253,594	285,116
					Federal Fund General Fund	173,297	197,379 87,737
					General Fullu	80,297	01,131
				PL22220 - Increase in Federal Aging Grants		153,895	153,895
1					Federal Fund	153,895	153,895
				PL22222 - MVH Operating Expenses		263,650	263,650
1					State Special Fund	263,650	263,650
1				PL7101 - Fuel Inflation Reduction		(6,288)	(7,217)
					Federal Fund	(1,337)	(1,549)
					General Fund	(2,309)	(2,653)
					State Special Fund	(2,642)	(3,015)
			ото			40,000	40,000
1				NP22114 - EMVH Facility Painting and Upgrades - OTO	State Consider Cont	40,000	40,000
1					State Special Fund	40,000	40,000
		TECHNOL		RVICES DIVISION		21,591,459	20,816,634
1			Ongoir	•		20,841,459	20,816,634
				Adjusted Base	Fadard Ford	20,685,826	20,702,424
					Federal Fund General Fund	11,469,089 8,129,200	11,477,384 8,136,180
					State Special Fund	1,087,537	1,088,860
					Claid Opoolal I ulid	.,007,007	1,000,000
-							•

0 (' A B B B	PR Name	From J. Trans	EV 0040	EV 0044
0 , 0	DP Name	Fund Type	FY 2010	FY 2011
1	NP8101 - Increasing 4% Vacancy Savings to 7%	Federal Fund	(121,410)	(121,869)
		General Fund	(63,110) (48,597)	(63,342) (48,790)
		State Special Fund	(9,703)	(9,737)
		•	,	
	NP90227 - NEDSS Base System (NBS)		86,930	84,430
		Federal Fund	45,403	44,098
		General Fund State Special Fund	37,754 3,773	36,668 3,664
		Otate Opecial Fund	3,773	3,004
	PL90102 - TSD Office Rent COL Increases		131,964	127,666
		Federal Fund	69,024	67,002
		General Fund	52,901	50,911 9,753
		State Special Fund	10,039	9,753
	PL90104 - USB Device Encryption		34,166	0
'		Federal Fund	17,254	0
		General Fund	14,558	0
		State Special Fund	2,354	0
	PL90528 - Restore overtime/hol worked		23,983	23,983
	Table 1 Total Control of the Control	Federal Fund	12,914	12,914
		General Fund	9,126	9,126
		State Special Fund	1,943	1,943
ото			750,000	0
	NP90600 - Health Information Technology - OTO Biennial		750,000	0
,		General Fund	750,000	0
			-	
C - Natural Resources and Transportation Department of Agriculture	· · · · · · · · · · · · · · · · · · ·		766,850,009 17,691,100	771,241,319 17,075,410
AGRICULTURAL DE	VELOPMENT DIV.		6,564,471	6,577,598
Ongoing			6,264,471	6,277,598
	Adjusted Base		4,431,069	4,436,029
		Federal Fund	15,260	15,259
		General Fund Proprietary	446,705 426,747	446,933 428,163
		State Special Fund	3,542,357	3,545,674
		Otato Opoolai i ana	0,0 12,001	0,0 10,01 1
	NP5009 - State Grain Lab Funding Switch		0	0
		General Fund	125,000	125,000
		State Special Fund	(125,000)	(125,000)
	NP5010 - Increase Wheat and Barley Authority		1,204,543	1,204,559
		State Special Fund	1,204,543	1,204,559
		·	, ,	
	NP8101 - Increasing 4% Vacancy Savings to 7%		(53,490)	(53,580)
		General Fund	(10,456)	(10,462)
		Proprietary State Special Fund	(9,995) (33,039)	(10,012) (33,106)
		Otato Opoolai i ana	(00,000)	(00,100)
	PL5001 - Program 50 Base Budget Adjustments		684,100	692,600
		Federal Fund		05.000
			25,000	25,000
1		General Fund	24,000	24,000
		Proprietary	24,000 50,150	24,000 50,150
			24,000	24,000
	PL7101 - Fuel Inflation Reduction	Proprietary State Special Fund	24,000 50,150	24,000 50,150
	PL7101 - Fuel Inflation Reduction	Proprietary State Special Fund General Fund	24,000 50,150 584,950 (1,751) (24)	24,000 50,150 593,450 (2,010) (27)
	PL7101 - Fuel Inflation Reduction	Proprietary State Special Fund	24,000 50,150 584,950 (1,751)	24,000 50,150 593,450 (2,010)
	PL7101 - Fuel Inflation Reduction	Proprietary State Special Fund General Fund	24,000 50,150 584,950 (1,751) (24) (1,727)	24,000 50,150 593,450 (2,010) (27) (1,983)
ото	PL7101 - Fuel Inflation Reduction PL5006 - GTA Act Coal Severance Tax -OTO	Proprietary State Special Fund General Fund	24,000 50,150 584,950 (1,751) (24)	24,000 50,150 593,450 (2,010) (27)
ото		Proprietary State Special Fund General Fund	24,000 50,150 584,950 (1,751) (24) (1,727) 300,000	24,000 50,150 593,450 (2,010) (27) (1,983)
<u>ото</u>	PL5006 - GTA Act Coal Severance Tax -OTO	Proprietary State Special Fund General Fund State Special Fund	24,000 50,150 584,950 (1,751) (24) (1,727) 300,000 300,000 300,000	24,000 50,150 593,450 (2,010) (27) (1,983) 300,000 300,000
OTO AGRICULTURAL SC	PL5006 - GTA Act Coal Severance Tax -OTO	Proprietary State Special Fund General Fund State Special Fund	24,000 50,150 584,950 (1,751) (24) (1,727) 300,000 300,000 300,000 9,676,985	24,000 50,150 593,450 (2,010) (27) (1,983) 300,000 300,000 9,317,809
OTO AGRICULTURAL SC Ongoing	PL5006 - GTA Act Coal Severance Tax -OTO	Proprietary State Special Fund General Fund State Special Fund	24,000 50,150 584,950 (1,751) (24) (1,727) 300,000 300,000 300,000 9,676,985 8,993,485	24,000 50,150 593,450 (2,010) (27) (1,983) 300,000 300,000 300,000 9,317,809 8,984,309
OTO AGRICULTURAL SC Ongoing	PL5006 - GTA Act Coal Severance Tax -OTO	Proprietary State Special Fund General Fund State Special Fund	24,000 50,150 584,950 (1,751) (24) (1,727) 300,000 300,000 300,000 9,676,985	24,000 50,150 593,450 (2,010) (27) (1,983) 300,000 300,000 9,317,809
OTO AGRICULTURAL SC Ongoing	PL5006 - GTA Act Coal Severance Tax -OTO	Proprietary State Special Fund General Fund State Special Fund State Special Fund Federal Fund General Fund	24,000 50,150 584,950 (1,751) (24) (1,727) 300,000 300,000 300,000 9,676,985 8,993,485 8,446,019 2,205,183 312,641	24,000 50,150 593,450 (2,010) (27) (1,983) 300,000 300,000 9,317,809 8,984,309 8,458,588 2,207,116 313,128
OTO AGRICULTURAL SC Ongoing	PL5006 - GTA Act Coal Severance Tax -OTO	Proprietary State Special Fund General Fund State Special Fund State Special Fund Federal Fund	24,000 50,150 584,950 (1,751) (24) (1,727) 300,000 300,000 300,000 9,676,985 8,993,485 8,446,019 2,205,183	24,000 50,150 593,450 (2,010) (27) (1,983) 300,000 300,000 9,317,809 8,984,309 8,458,588 2,207,116
OTO AGRICULTURAL SC Ongoing	PL5006 - GTA Act Coal Severance Tax -OTO EIENCES DIV. Adjusted Base	Proprietary State Special Fund General Fund State Special Fund State Special Fund Federal Fund General Fund	24,000 50,150 584,950 (1,751) (24) (1,727) 300,000 300,000 300,000 9,676,985 8,993,485 8,446,019 2,205,183 312,641 5,928,195	24,000 50,150 593,450 (2,010) (27) (1,983) 300,000 300,000 9,317,809 8,984,309 8,458,588 2,207,116 313,128 5,938,344
OTO AGRICULTURAL SC Ongoing	PL5006 - GTA Act Coal Severance Tax -OTO	Proprietary State Special Fund General Fund State Special Fund State Special Fund Federal Fund General Fund State Special Fund	24,000 50,150 584,950 (1,751) (24) (1,727) 300,000 300,000 300,000 9,676,985 8,993,485 8,446,019 2,205,183 312,641 5,928,195 420,541	24,000 50,150 593,450 (2,010) (27) (1,983) 300,000 300,000 9,317,809 8,984,309 8,458,588 2,207,116 313,128 5,938,344 420,565
OTO AGRICULTURAL SC Ongoing	PL5006 - GTA Act Coal Severance Tax -OTO EIENCES DIV. Adjusted Base	Proprietary State Special Fund General Fund State Special Fund State Special Fund Federal Fund General Fund	24,000 50,150 584,950 (1,751) (24) (1,727) 300,000 300,000 300,000 9,676,985 8,993,485 8,446,019 2,205,183 312,641 5,928,195	24,000 50,150 593,450 (2,010) (27) (1,983) 300,000 300,000 9,317,809 8,984,309 8,458,588 2,207,116 313,128 5,938,344
OTO AGRICULTURAL SC Ongoing	PL5006 - GTA Act Coal Severance Tax -OTO EIENCES DIV. Adjusted Base	Proprietary State Special Fund General Fund State Special Fund State Special Fund Federal Fund General Fund State Special Fund State Special Fund	24,000 50,150 584,950 (1,751) (24) (1,727) 300,000 300,000 300,000 9,676,985 8,993,485 8,446,019 2,205,183 312,641 5,928,195 420,541	24,000 50,150 593,450 (2,010) (27) (1,983) 300,000 300,000 9,317,809 8,984,309 8,458,588 2,207,116 313,128 5,938,344 420,565
OTO AGRICULTURAL SC Ongoing	PL5006 - GTA Act Coal Severance Tax -OTO EIENCES DIV. Adjusted Base NP3003 - Continue Noxious Weed Trust Fund Grants Increase	Proprietary State Special Fund General Fund State Special Fund State Special Fund Federal Fund General Fund State Special Fund State Special Fund Federal Fund Federal Fund	24,000 50,150 584,950 (1,751) (24) (1,727) 300,000 300,000 300,000 9,676,985 8,993,485 8,446,019 2,205,183 312,641 5,928,195 420,541 420,541 (114,329) (3,133)	24,000 50,150 593,450 (2,010) (27) (1,983) 300,000 300,000 300,000 9,317,809 8,984,309 8,458,588 2,207,116 313,128 5,938,344 420,565 420,565 (114,642) (3,134)
OTO AGRICULTURAL SC Ongoing	PL5006 - GTA Act Coal Severance Tax -OTO EIENCES DIV. Adjusted Base NP3003 - Continue Noxious Weed Trust Fund Grants Increase	Proprietary State Special Fund General Fund State Special Fund State Special Fund Federal Fund General Fund State Special Fund State Special Fund Federal Fund General Fund General Fund	24,000 50,150 584,950 (1,751) (24) (1,727) 300,000 300,000 300,000 9,676,985 8,993,485 8,446,019 2,205,183 312,641 5,928,195 420,541 420,541 (114,329) (3,133) (5,519)	24,000 50,150 593,450 (2,010) (27) (1,983) 300,000 300,000 300,000 9,317,809 8,984,309 8,458,588 2,207,116 313,128 5,938,344 420,565 420,565 (114,642) (3,134) (5,531)
OTO AGRICULTURAL SC Ongoing	PL5006 - GTA Act Coal Severance Tax -OTO EIENCES DIV. Adjusted Base NP3003 - Continue Noxious Weed Trust Fund Grants Increase	Proprietary State Special Fund General Fund State Special Fund State Special Fund Federal Fund General Fund State Special Fund State Special Fund Federal Fund Federal Fund	24,000 50,150 584,950 (1,751) (24) (1,727) 300,000 300,000 300,000 9,676,985 8,993,485 8,446,019 2,205,183 312,641 5,928,195 420,541 420,541 (114,329) (3,133)	24,000 50,150 593,450 (2,010) (27) (1,983) 300,000 300,000 300,000 9,317,809 8,984,309 8,458,588 2,207,116 313,128 5,938,344 420,565 420,565 (114,642) (3,134)
AGRICULTURAL SC Ongoing	PL5006 - GTA Act Coal Severance Tax -OTO EIENCES DIV. Adjusted Base NP3003 - Continue Noxious Weed Trust Fund Grants Increase	Proprietary State Special Fund General Fund State Special Fund State Special Fund Federal Fund General Fund State Special Fund State Special Fund Federal Fund General Fund General Fund	24,000 50,150 584,950 (1,751) (24) (1,727) 300,000 300,000 300,000 9,676,985 8,993,485 8,446,019 2,205,183 312,641 5,928,195 420,541 420,541 (114,329) (3,133) (5,519)	24,000 50,150 593,450 (2,010) (27) (1,983) 300,000 300,000 300,000 9,317,809 8,458,588 2,207,116 313,128 5,938,344 420,565 (114,642) (3,134) (5,531) (105,977)
AGRICULTURAL SC Ongoing	PL5006 - GTA Act Coal Severance Tax -OTO EIENCES DIV. Adjusted Base NP3003 - Continue Noxious Weed Trust Fund Grants Increase NP8101 - Increasing 4% Vacancy Savings to 7%	Proprietary State Special Fund General Fund State Special Fund State Special Fund Federal Fund General Fund State Special Fund State Special Fund Federal Fund General Fund General Fund	24,000 50,150 584,950 (1,751) (24) (1,727) 300,000 300,000 300,000 9,676,985 8,993,485 8,446,019 2,205,183 312,641 5,928,195 420,541 420,541 (114,329) (3,133) (5,519) (105,677)	24,000 50,150 593,450 (2,010) (27) (1,983) 300,000 300,000 300,000 9,317,809 8,984,309 8,458,588 2,207,116 313,128 5,938,344 420,565 420,565 (114,642) (3,134) (5,531)

Section	Agency	Program	ОТО	DP Name	Fund Type	FY 2010	FY 2011
				PL7101 - Fuel Inflation Reduction		(9,846)	(11,302)
					Federal Fund	(2,731)	(3,136)
					General Fund	(424)	(485)
					State Special Fund	(6,691)	(7,681)
			ОТО	NP3005 - Invasive Species Advisory Council Bien/OTO		683,500	333,500
				NF3005 - IIIVASIVE Species Advisory Council Bien/OTO	General Fund	333,500 333,500	333,500 333,500
				PL3002 - Analytical Lab Equipment - Bien - OTO		350,000	0
				12002 Analytical East Equipment Stoti O10	State Special Fund	350,000	0
		CENTRAL	MANAG	SEMENT DIVISION		1,449,644	1,180,003
		OLIVITORE	Ongoir			1,219,644	1,180,003
				Adjusted Base	- · · · · ·	1,180,632	1,141,586
					Federal Fund General Fund	138,956 123,425	138,988 83,663
					Proprietary	145,847	145,875
					State Special Fund	772,404	773,060
				NP1503 - Network Administrator		54,774	54,791
					General Fund	54,774	54,791
				NP6101 - Fixed Cost Workers Comp Mgmt Program Allocation		3,784	3,281
					Federal Fund	283	250
					General Fund	844	693
					Proprietary State Special Fund	245 2,412	215 2,123
				NIP9404 Ingressing 49/ Vacancy Sovings to 79/		(20 501)	(20 602)
				NP8101 - Increasing 4% Vacancy Savings to 7%	Federal Fund	(29,501) (3,561)	(29,603) (3,563)
					General Fund	(2,138)	(2,227)
					Proprietary	(3,734)	(3,740)
					State Special Fund	(20,068)	(20,073)
				PL1501 - Program 15 Base Budget Adjustments		10,000	10,000
					Federal Fund	10,000	10,000
				PL7101 - Fuel Inflation Reduction		(45)	(52)
					Federal Fund	(6)	(6)
					General Fund Proprietary	(3) (7)	(4) (6)
					State Special Fund	(29)	(36)
			ото			230,000	0
				NP1504 - Grant Application Management System - Bien - OTO	01 1 0 1 1 5 1	60,000	0
					State Special Fund	60,000	0
				NP1505 - Content Management System for AGR.MT.GOV -Bien-OTO		50,000	0
					Federal Fund State Special Fund	10,000 40,000	0
						,	
				NP1506 - Web Based AG Product Registration System-Bien- OTO	State Special Fund	120,000 120,000	0 0
	_				State Openial Fund		
	Departme	ent of Enviro		al Quality EMENT PROGRAM		65,319,744 2,432,972	64,303,998 2,444,186
			Ongoir			2,432,972	2,444,186
				Adjusted Base		2,060,667	2,063,577
					Federal Fund General Fund	322,889 419,421	323,867 420,134
					State Special Fund	1,318,357	1,319,576
				NP8101 - Increasing 4% Vacancy Savings to 7%		(27,414)	(27,495)
				and the same of th	Federal Fund	(7,323)	(7,349)
					General Fund	(9,626)	(9,648)
					State Special Fund	(10,465)	(10,498)
				PL1001 - Non Proprietary Operations Adjustments	Fadaval F and	399,787	408,182
					Federal Fund General Fund	183,265 17,047	186,183 18,566
					State Special Fund	199,475	203,433
				PL7101 - Fuel Inflation Reduction		(68)	(78)
					Federal Fund	(5)	(8)
					General Fund State Special Fund	(45) (18)	(49) (21)
					otato opediai Fuliu		
		ENFORCE				1,409,099 1,409,099	1,421,390 1,421,390
			Ongoir	ng Adjusted Base		1,409,099 1,345,012	1,421,390
					Federal Fund	301,686	302,352

		HB 2 Detailed Agency Budgets			
Section	Agency Program OTO	DP Name	Fund Type	FY 2010	FY 2011
Jection	Agency Flogram OTO	Di Name	* * * * * * * * * * * * * * * * * * * *		
			General Fund	578,086	579,367
			State Special Fund	465,240	466,265
		NP8101 - Increasing 4% Vacancy Savings to 7%		(32,266)	(32,352)
			Federal Fund	(7,236)	(7,256)
			General Fund	(13,868)	(13,905)
			State Special Fund	(11,162)	(11,191)
		PL3002 - Enforcement Operations Adjustments		96,385	105,795
			Federal Fund	21,619	23,730
			General Fund	41,425	45,469
			State Special Fund	33,341	36,596
		PL7101 - Fuel Inflation Reduction		(32)	(37)
			Federal Fund	(7)	(8)
			General Fund	(14)	(17)
			State Special Fund	(11)	(12)
	PERMITTING & C	OMPLIANCE DIV.		26,897,010	26,961,941
	Ongoi	ina		26,797,010	26,861,941
		Adjusted Base		22,796,061	22,842,070
		,	Federal Fund		6,296,233
				6,310,911	
1			General Fund	1,177,162	1,180,157
1			State Special Fund	15,307,988	15,365,680
			•		
		NP5010 - Swift Gulch Treatment System Operating Expenses		50,000	50,000
1		The Community of the Control of the	Conoral First		
			General Fund	50,000	50,000
Ī		NP8101 - Increasing 4% Vacancy Savings to 7%		(425,899)	(427,197)
			Federal Fund	(122,626)	(122,274)
			General Fund	(24,829)	(24,915)
					V /
			State Special Fund	(278,444)	(280,008)
		PL5003 - Air Regulatory Assistance BIEN		250,000	250,000
			State Special Fund	250,000	250,000
			Otato Oposiai i aria	200,000	200,000
		DI 5004 Area Course MACT Registration		420.020	120 005
		PL5004 - Area Source MACT Registration		130,820	129,895
			State Special Fund	130,820	129,895
		PL5006 - ARMB Student Intern Funding		94,946	94,946
			State Special Fund	94,946	94,946
			State Special Fullu	34,340	34,340
		PL5018 - Permitting & Compliance Operations Adjustments		1,583,073	1,594,512
			Federal Fund	533,493	525,404
			General Fund	110,169	110,083
			State Special Fund	939,411	959,025
		PL5019 - Hard Rock-Major Facility Siting Act Projs-BIEN-RST		1,750,000	1,750,000
			Federal Fund	50,000	50,000
			State Special Fund	1,700,000	1,700,000
			State Special Faria	1,1 00,000	1,1 00,000
		DI FOOA - Dell's Wester Occurring Orests		F70 000	F00 000
		PL5021 - Public Water Supply Staff		570,000	580,000
Ī			General Fund	570,000	580,000
		PL7101 - Fuel Inflation Reduction		(1,991)	(2,285)
			Federal Fund		
				(703)	(807)
Ī			General Fund	(172)	(198)
Ī			State Special Fund	(1,116)	(1,280)
	ото			100,000	100,000
	<u> </u>	NP5011 - Whitefish Lake Monitoring - Bien/OTO		25,000	25,000
		John Trintenen Lake monitoring - Dien/OTO	Congret Fire 1		
			General Fund	25,000	25,000
		PL5002 - Air Online Permit & Compliance Reporting BIEN/OTO		75,000	75,000
			State Special Fund	75,000	75,000
			Claid Openial I und	70,000	, 5,000
	DETDO TANK SE	LEASE COMP. BOARD		700 700	700 045
	PETRO TANK RE	LEASE COMP. BOARD		729,722	733,945
	Ongoi	ing		729,722	733,945
		Adjusted Base		562,322	563,176
Ī			State Special Fund	562,322	563,176
			State Special Fullu	302,322	303,176
		NIBOARA Incorporation 40/ N		***	***
Ī		NP8101 - Increasing 4% Vacancy Savings to 7%		(10,880)	(10,908)
			State Special Fund	(10,880)	(10,908)
			-1 2	(-,===/	(2,230)
		PL 0001 - Patroloum Board Subroaction Operation Adjustments		178,280	181,677
		PL9001 - Petroleum Board Subrogation Operation Adjustments			
			State Special Fund	178,280	181,677
	PLAN.PREVENT	& ASSIST.DIV.		13,270,851	13,119,012
i	Ongoi			13,270,851	13,119,012
i		Adjusted Base		11,053,975	11,077,989
i			Federal Fund	6,676,023	6,693,067
1			General Fund	3,056,289	3,060,408
=				. ,	,

	HB 2 Detailed Agency Budgets			
Section Agency Program OTO	DP Name	Fund Type	FY 2010	FY 2011
		State Special Fund	1,321,663	1,324,514
	NP2004 - Technical Assistance for Waste Water Treatment Sys		98,897	101,250
		State Special Fund	98,897	101,250
	ND			
	NP2051 - State Buildings Energy Conservation Program - BIEN	State Special Fund	808,842 808,842	612,749 612,749
		State Opecial I unu	000,042	012,743
	NP8101 - Increasing 4% Vacancy Savings to 7%		(182,461)	(183,171)
		Federal Fund	(111,662)	(112,104)
		General Fund State Special Fund	(43,485) (27,314)	(43,649) (27,418)
			(=:,=::)	(=1,110)
	PL2005 - Planning Division Operations Adjustments	· - · - · - · · · · · · · · · · · ·	1,492,896	1,511,683
		Federal Fund General Fund	1,456,369 (37,119)	1,458,903 (35,801)
		State Special Fund	73,646	88,581
	PL7101 - Fuel Inflation Reduction	Endowl End	(1,298)	(1,488)
		Federal Fund General Fund	(772) (426)	(888) (487)
		State Special Fund	(100)	(113)
DEMEDIATIONS	IVICION		20 500 000	40.000.501
REMEDIATION D Ongo			20,580,090 13,506,090	19,623,524 13,559,524
Oligo	Adjusted Base		10,174,985	10,189,382
		Federal Fund	7,381,443	7,390,339
1		State Special Fund	2,793,542	2,799,043
	NP4016 - Remediation New Leased Vehicles		14,814	17,507
		Federal Fund	14,814	17,507
	ND0404 Incompalate 40/ Manager Co. 1 To 72/		(400 440)	
	NP8101 - Increasing 4% Vacancy Savings to 7%	Federal Fund	(129,419) (67,627)	(129,824) (67,831)
		State Special Fund	(67,627) (61,792)	(67,831) (61,993)
	PL4002 - Remediation Operations Adjustments	Fadaral F : 1	446,803	483,714
		Federal Fund State Special Fund	169,086 277,717	191,365 292,349
		State Special Fund	211,111	202,049
	PL4012 - CECRA Accelerated Remediation Base Adjustment	_	3,000,000	3,000,000
		State Special Fund	3,000,000	3,000,000
	PL7101 - Fuel Inflation Reduction		(1,093)	(1,255)
		Federal Fund	(769)	(884)
		State Special Fund	(324)	(371)
ото			7,074,000	6,064,000
<u> </u>	NP4015 - Joint DEQ-DNRC Reliance Refinery - BIEN-OTO-RST		4,500,000	4,500,000
		State Special Fund	4,500,000	4,500,000
	PL4005 - Basin Creek Mine Closure Plan BIEN - OTO		750,000	0
	- L-1000 - Dasiii Greek mille Glosure Flair DIEN - UTU	State Special Fund	750,000 750,000	0
		Time openial i and		J
	PL4006 - Beal Mountain Mine Closure BIEN-OTO	0	260,000	0
		State Special Fund	260,000	0
	PL4009 - KRY Remediation Oversight - BIEN - RST - OTO		1,200,000	1,200,000
1		State Special Fund	1,200,000	1,200,000
	DI 4044 Accelerated Remodiation CECRA City DIENIPOTICE		204.000	204.000
1	PL4011 - Accelerated Remediation CECRA Sites BIEN/RST/OTO	State Special Fund	364,000 364,000	364,000 364,000
		State Openial Fulla		·
Department of Livestock	DIMOION		11,026,804	11,242,307
ANIMAL HEALTH			1,992,172 1,868,072	2,181,420 2,155,420
Ongo	Adjusted Base		1,868,072 1,578,025	2,155,420 1,583,670
		Federal Fund	942,341	946,017
		State Special Fund	635,684	637,653
	NP404 - Bison Federal Funds		(135,132)	(135,153)
		Federal Fund	(135,132)	(135,153)
	NP408 - Animal Health - Administrative Support	State Special First	34,517	31,732
1		State Special Fund	34,517	31,732
1	NP409 - Brucellosis Herd Plan		419,447	705,274
		State Special Fund	419,447	705,274
	NP8101 - Increasing 4% Vacancy Savings to 7%		(24,059)	(24,194)
	At O 10 1 4 microading 4/0 vacancy davings to 1 /0	Federal Fund	(2 4,039) (17,647)	(24,194) (17,775)
1		State Special Fund	(6,412)	(6,419)
		*		

		HB 2 Detailed Agency Budgets			
Section	Agency Program OTO	DP Name	Fund Type	FY 2010	FY 2011
		PL405 - Animal Health - Out of State Travel		1,874	1,874
		PL405 - Allilliai Health - Out of State Travel	State Special Fund	1,874 1,874	1,874
				1,01	
		PL406 - Animal Health - Overtime	0: - 0	1,402	1,402
			State Special Fund	1,402	1,402
		PL7101 - Fuel Inflation Reduction		(8,002)	(9,185)
			Federal Fund	(3,517)	(4,029)
			State Special Fund	(4,485)	(5,156)
	ото			124,100	26,000
		NP407 - Animal Health System Development - OTO/Bien		98,100	0
			General Fund	98,100	0
		PL403 - Animal Health - Vehicle Replacements - OTO		26,000	26,000
		1 L403 - Allilliai Health - Vehicle Replacements - 010	State Special Fund	26,000	26,000
				-,	-,
		CEMENT DIVISION		3,319,486	3,330,323
	Ongoi	ng Adjusted Base		3,044,410 3,064,987	3,051,516 3,076,303
		Adjustou Buso	General Fund	3,056	3,056
			State Special Fund	3,061,931	3,073,247
		ND8101 - Increasing 49/ Vacancy Sovings to 79/		(OD 777)	(00 0E 7)
		NP8101 - Increasing 4% Vacancy Savings to 7%	General Fund	(80,777) (85)	(80,957) (85)
			State Special Fund	(80,692)	(80,872)
			,	,	
		PL605 - Brands - Overtime	Otata Occasion 5	80,523	80,523
			State Special Fund	80,523	80,523
		PL606 - Brands - Out of State Travel		6,947	6,947
			State Special Fund	6,947	6,947
		PLT404 Footballed on Production		(07.070)	(04.000)
		PL7101 - Fuel Inflation Reduction	General Fund	(27,270) (28)	(31,300) (31)
			State Special Fund	(27,242)	(31,269)
			_		
	<u>0T0</u>	NP601 - Brands - Ten Year Rerecord - OTO		275,076	278,807
		NFOUT - Brailds - Tell Tear Refecord - OTO	State Special Fund	0 0	179,981 179,981
			State Special Fullu	U	179,901
		NP604 - Brands - System Upgrade - OTO/Bien		172,350	11,100
			General Fund	172,350	11,100
		PL602 - Brands - Vehicle Replacement - OTO		87,726	87,726
			State Special Fund	87,726	87,726
		PL603 - Brands - Firearm Replacement - OTO	Otata Onasial Frank	15,000	0
			State Special Fund	15,000	0
	CENTRALIZED SE	ERVICES PROGRAM		2,179,260	2,129,029
	Ongoi			2,167,760	2,129,029
		Adjusted Base	Canadalfaat	2,157,600	2,119,726
			General Fund State Special Fund	71,775 2,085,825	71,686 2,048,040
			State Openial I uliu	2,000,020	2,040,040
		NP110 - Database Hosting	_	7,040	7,040
			State Special Fund	7,040	7,040
		NP6101 - Fixed Cost Workers Comp Management Program Allocat		4,695	4,071
		5.5. 1.200 5551 TETROID Somp management i Togram Allocat	General Fund	1,080	936
			State Special Fund	3,615	3,135
		ND9101 Ingressing 40/ Vecaney Savings to 70/		(24 400)	(24 E70)
		NP8101 - Increasing 4% Vacancy Savings to 7%	General Fund	(34,490) (1,948)	(34,572) (1,950)
			State Special Fund	(32,542)	(32,622)
			,		
		PL101 - Department P.C. Replacements	Otata On colol 5	9,177	9,177
			State Special Fund	9,177	9,177
		PL103 - Board of Livestock Per Diem		3,950	3,950
			State Special Fund	3,950	3,950
		DI 404 Out of Clote Tenual Fu Office		0.004	0.001
		PL104 - Out of State Travel Ex. Officer	State Special Fund	3,021 3,021	3,021 3,021
			State Special Fullu	3,021	3,021
		PL105 - Board of Horse Racing Per Diem		900	900
			State Special Fund	900	900
		PL106 - Milk Control Board Per Diem		700	700
		man come. Data i oi bioni	State Special Fund	700	700
•			openal i una	700	700

Section	Agency	Program	ОТО	DP Name	Fund Type	FY 2010	FY 2011
				PL107 - Milk Control Board Contract Attorney		22,650	22,650
					State Special Fund	22,650	22,650
				PL108 - Predator Control - Base Adjustment		(7,369)	(7,369)
					State Special Fund	(7,369)	(7,369)
				PL109 - Per Diem-Livestock Loss Reduction Mitigation Board		900	900
					General Fund	900	900
				PL7101 - Fuel Inflation Reduction		(1,014)	(1,165)
					General Fund State Special Fund	(13) (1,001)	(15) (1,150)
					Ciaio Operiai i and		
			ото	PL102 - I.T. Staff Training - OTO		11,500 11,500	0
				•	State Special Fund	11,500	0
		DIAGNOST	TIC LAB	ORATORY PROGRAM		1,980,331	2,036,836
			Ongoir			1,937,439	2,036,836
				Adjusted Base	Federal Fund	1,749,430 10,045	1,752,198 10,044
					General Fund	447,963 1,291,422	447,927
					State Special Fund		1,294,227
1				NP312 - Lab Funding Shortfall	State Special Fund	0 0	0 0
1					State Special Fulld		
				NP313 - Lab Molecular Technologist - FTE	State Special Fund	46,098 46,098	46,121 46,121
					State Special Fund	40,090	
				NP315 - Brucellosis Herd Plan	State Special Fund	26,853 26,853	26,865 26,865
					otate opecial i unu		
				NP8101 - Increasing 4% Vacancy Savings to 7%	Federal Fund	(34,557) (190)	(34,620) (192)
					General Fund	(8,528)	(8,543)
					State Special Fund	(25,839)	(25,885)
				PL301 - Diagnostic Lab Increase GF		2,099	8,896
					General Fund	2,099	8,896
				PL303 - Lab Recharges	01-1- 0	4,458	8,298
					State Special Fund	4,458	8,298
				PL304 - Lab Supplies	Otata Canadal Frank	131,672	214,734
					State Special Fund	131,672	214,734
				PL305 - Lab Maintenance Contract	State Special Fund	5,488	8,488
					State Special Fund	5,488	8,488
				PL310 - Lab Overtime	State Special Fund	1,730 1,730	1,730 1,730
					State Special Fund		
				PL311 - Out of State Travel -Lab	State Special Fund	4,454 4,454	4,454 4,454
					otate opecial i unu		
				PL7101 - Fuel Inflation Reduction	Federal Fund	(286) (2)	(328) (2)
					General Fund	(77)	(88)
					State Special Fund	(207)	(238)
			ОТО	NP314 - Remodel PCR Area - OTO		42,892 17,500	0
				NI 314 - Remouel FOR Area - UTU	State Special Fund	1 7,500 17,500	0
				PL302 - Lab Novell Server- RST/OTO		13,250	0
				1 L302 - Lab Novell Server- NS1/OTO	State Special Fund	13,250	0
				PL307 - Milk Lab Incubator-OTO	•	1,442	0
				- EGG - Milk Edd Moddator-OTO	State Special Fund	1,442	0
				PL308 - Storage Container-OTO		3,200	0
				. 2000 Clorage Container-OTO	State Special Fund	3,200	0
				PL309 - Air conditioning - Lab Server-OTO		7,500	0
				In continuing Lab control of c	State Special Fund	7,500	0
		MEAT/POL	JLTRY II	NSPECTION		1,206,733	1,211,307
			Ongoir	ng		1,189,233	1,193,807
				Adjusted Base	Federal Fund	1,198,918 596,251	1,203,662 598,626
1					ı Guciai Fuilü	0 3 0,201	J90,020

			HB 2 Detailed Agency Budgets			
Section	Agency Program	OTO	DP Name	Fund Type	FY 2010	FY 2011
	.gy . rogium	•	- 	General Fund	596,251	598,626
Ī						
				State Special Fund	6,416	6,410
			NP8101 - Increasing 4% Vacancy Savings to 7%		(29,006)	(29,094)
				Federal Fund	(14,503)	(14,547)
				General Fund	(14,503)	(14,547)
				Conordin und	(14,000)	(11,011)
			PL1002 - Meat Inspection - Lab Sampling		2,776	2,776
			1 E 1002 - Meat Inspection - East Camping	Endowl End		
				Federal Fund	1,388	1,388
				General Fund	1,388	1,388
			PL1003 - Meat Inspecition - Out of State Travel		3,147	3,147
				Federal Fund	1,574	1,574
				General Fund	1,573	1,573
					.,	.,
			PL1004 - PHPCIS - Maintenance Contracts & Service		13,953	13,953
			1 E1004 1 III Olo Illumitentino Contracto a Colvice	Federal Fund		
					6,976	6,976
				General Fund	6,977	6,977
			PL7101 - Fuel Inflation Reduction		(555)	(637)
I				Federal Fund	(276)	(317)
I				General Fund	(276)	(317)
I				State Special Fund	(3)	(3)
I				p	(5)	(3)
		ото			17,500	17,500
I			PL1001 - Meat Inspection - Computers-OTO		17,500	17,500
I			meat mepotition companies of c	Federal Fund	•	
					8,750 8,750	8,750
				General Fund	8,750	8,750
	MILK & EC				348,822	353,392
I		Ongoin	g		322,822	327,392
I			Adjusted Base		332,805	334,133
				Federal Fund	0	0
				State Special Fund	332,805	334,133
				State Special Fullu	332,003	334,133
			NDE02 Mills 9 East Funding Switch		•	0
			NP503 - Milk & Egg Funding Switch		0	0
				Federal Fund	35,000	35,000
I				State Special Fund	(35,000)	(35,000)
					,	
Ī			NP8101 - Increasing 4% Vacancy Savings to 7%		(8,819)	(8,843)
Ī			<u> </u>	Federal Fund	(545)	(547)
Ī				State Special Fund	(8,274)	(8,296)
I			DI FOO MAIL O France Out COLD To 1			
			PL502 - Milk & Egg - Out of State Travel		2,181	5,941
I				State Special Fund	2,181	5,941
			PL7101 - Fuel Inflation Reduction		(3,345)	(3,839)
				State Special Fund	(3,345)	(3,839)
				State Special Fullu	(3,343)	(3,039)
		ото			26,000	26,000
		010	PL501 - Milk & Egg Bureau Vehicle Replacement - OTO			·
			PLSUT - MIIK & Egg Bureau Venicie Replacement - OTO		26,000	26,000
				State Special Fund	26,000	26,000
I				_		
	Department of Trans				549,388,489	554,866,407
I	AERONAL	JTICS PR	OGRAM		3,050,117	899,877
I		Ongoin	ng		3,050,117	899,877
			Adjusted Base		2,499,217	2,504,696
Ī				Federal Fund	601,343	601,305
				State Special Fund	1,897,874	1,903,391
				otato openiai i unu	1,001,014	1,000,001
			NP6101 - Fixed Cost Workers Comp Mant Program		245	200
Ī			NP6101 - Fixed Cost Workers Comp Mgmt Program	0: : 0 : : = :	345	299
				State Special Fund	345	299
I			NP8101 - Increasing 4% Vacancy Savings to 7%		(19,701)	(19,806)
				State Special Fund	(19,701)	(19,806)
				-1	(-): = :/	(2,220)
I			PL4003 - OT/Differential		1,950	1,950
Ī			. 2.000 3 (/billorollata)	State Special Fund		
				State Special Fund	1,950	1,950
Ī						
			PL4006 - Training Reduction		(3,942)	(3,942)
				State Special Fund	(3,942)	(3,942)
						ĺ
			PL4007 - Aeronautic Grants - BIEN		352,907	(447,093)
				State Special Fund		
				State Special Fund	352,907	(447,093)
			DI 4000 Assessatio Logge DIEN		454 000	/0.4E .0=
			PL4008 - Aeronautic Loans - BIEN		454,207	(345,495)
				State Special Fund	454,207	(345,495)
				•	•	
			PL4009 - Pavement Preservation System - BIEN		166,000	(84,000)
			The state of the s	State Special Fund		
				State Special Fund	166,000	(84,000)
			PI 4040 Ctata Cristians Pierr PIPM		407 100	(400 ====
I			PL4010 - State System Plan - BIEN		197,422	(102,578)

Plate Plat	Section	Agency	Program	ОТО	DP Name	Fund Type	FY 2010	FY 2011
Federal Fund Graph								
Seas Special Fund (57,10) (62,106)					PL4011 - Aeronautics Division Cost Reduction		(73,920)	(78,931)
PL4015 - Aeronautics Division Airport Adjustment								
Federal Fund (497,084) (497,084) (497,084) (497,084) (497,084) (31,500) (31,500) (31,500) (31,500) (31,500) (31,500) (31,500) (31,500) (31,500) (31,500) (31,500) (31,500) (31,500) (31,500) (31,500) (31,500) (31,500) (31,500) (31,500) (31,500) (31,500) (31,500) (31,500) (31,500) (31,500) (31,500) (31,500) (31,500) (31,500) (31,500) (31,500) (31,500) (31,500) (31,500) (31,500) (31,500) (31,500) (31,500) (31,500) (31,500) (31,500) (31,500) (31,500) (31,500) (31,500) (31,500) (31,500) (31,500) (31,500) (31,500) (31,500) (31,500) (31,500) (31,500) (31,500) (31,500) (31,500) (31,500) (31,500) (31,500) (31,500) (31,500) (31,500) (31,500) (31,500) (31,500) (31,500) (31,500) (31,500) (31,500) (31,500) (31,500) (31,500) (31,500) (31,500) (31,500) (31,500) (31,500) (31,500) (31,500) (31,500) (31,500) (31,500) (31,500) (31,500) (31,500) (31,500) (31,500) (31,500) (31,500) (31,500) (31,500) (31,500) (31,500) (31,500) (31,500) (31,500) (31,500) (31,500) (31,500) (31,500) (31,500) (31,500) (31,500) (31,500) (31,500) (31,500) (31,500) (31,500) (31,500) (31,500) (31,500) (31,500) (31,500) (31,500) (31,500) (31,500) (31,500) (31,500) (31,500) (31,500) (31,500) (31,500) (31,500) (31,500) (31,500) (31,500) (31,500) (31,500) (31,500) (31,500) (31,500) (31,500) (31,500) (31,500) (31,500) (31,500) (31,500) (31,500) (31,500) (31,500) (31,500) (31,500) (31,500) (31,500) (31,500) (31,500) (31,500) (31,500) (31,500) (31,500) (31,500) (31,500) (31,500) (31,500) (31,500) (31,500) (31,500) (31,500) (31,500) (31,500) (31,500) (31,500) (31,500) (31,500) (31,500) (31,500) (31,500) (31,500) (31,500) (31,500) (31,500) (31,500) (31,500) (31,500) (31,500) (31,500) (31,500) (31,500)						State Special Fund	(57,110)	
State Special Fund					PL4015 - Aeronautics Division Airport Adjustment	Federal Fund		
State Special Fund 15,749 25,43,465 25,51,602 25,51,602 25,51,602 25,51,602 25,51,602 25,51,602 25,51,602 25,51,602 25,51,602 25,51,602 25,51,602 25,51,602 25,51,602 25,51,602 25,51,602 25,51,602 25,51,602 25,51,602 25,51,602 25,51,602 25,51,602 25,51,602 25,51,602 25,51,602 25,51,602 25,51,602 25,51,602 25,51,602 25,51,602 25,51,602 25,51,602 25,51,602 25,51,602 25,51,602 25,51,602 25,51,602 25,51,602 25,51,602 25,51,602 25,51,602 25,51,602 25,51,602 25,51,602 25,51,602 25,51,602 25,51,602 25,51,602 25,51,602 25,51,602 25,51,602 25,51,602 25,51,602 25,51,602 25,51,602 25,51,602 25,51,602 25,51,602 25,51,602 25,51,602 25,51,602 25,51,602 25,51,602 25,51,602 25,51,602 25,51,602 25,51,602 25,51,602 25,51,602 25,51,602 25,51,602 25,51,602 25,51,602 25,51,602 25,51,602 25,51,602 25,51,602 25,51,602 25,51,602 25,51,602 25,51,602 25,51,602 25,51,602 25,51,602 25,51,602 25,51,602 25,51,602 25,51,602 25,51,602 25,51,602 25,51,602 25,51,602 25,51,602 25,51,602 25,51,602 25,51,602 25,51,602 25,51,602 25,51,602 25,51,602 25,51,602 25,51,602 25,51,602 25,51,602 25,51,602 25,51,602 25,51,602 25,51,602 25,51,602 25,51,602 25,51,602 25,51,602 25,51,602 25,51,602 25,51,602 25,51,602 25,51,602 25,51,602 25,51,602 25,51,602 25,51,602 25,51,602 25,51,602 25,51,602 25,51,602 25,51,602 25,51,602 25,51,602 25,51,602 25,51,602 25,51,602 25,51,602 25,51,602 25,51,602 25,51,602 25,51,602 25,51,602 25,51,602 25,51,602 25,51,602 25,51,602 25,51,602 25,51,602 25,51,602 25,51,602 25,51,602 25,51,602 25,51,602 25,51,602 25,51,602 25,51,602 25,51,602 25,51,602 25,51,602 25,51,602 25,51,602 25,51,602 25,51,602 25,51,602 25,51,602 25,51,602 25,51,602 25,51,602 25,51,602 25,51,602 25,51,602 25,51,602 25,51,602							the state of the s	
State Special Fund					PL7101 - Fuel Inflation Reduction		(5,784)	(6,639)
25,64,465 25,571,730						State Special Fund		
Adjusted Base			GENERAL	OPERA	TIONS PROGRAM		25,643,495	25,521,029
NP6101 - Fixed Cost Workers Comp Management Program Allocat				Ongoir				<u> </u>
NP6101 - Fixed Cost Workers Comp Management Program Allocat					Aujusieu Dase	Federal Fund		
NP8101 - Increasing 4% Vacancy Savings to 7%						State Special Fund	23,997,242	23,830,519
NP8101 - Increasing 4% Vacancy Savings to 7% Federal Fund (104, 286) (405,752) Federal Fund (111, 402) (111, 440) (111, 440) (111, 440) (111, 440) (111, 440) (111, 440) (111, 440) (111, 440) (111, 440) (111, 440) (111, 440) (111, 440) (111, 440) (111, 440) (111, 440) (111, 440) (111, 440) (111, 440) (111, 440) (111, 440) (111, 440) (111, 440) (111, 440) (111, 440) (111, 440) (111, 440) (111, 440) (111, 440) (111, 440) (111, 440) (111, 440) (111, 440) (111, 440) (111, 440) (111, 440) (111, 440) (111, 440) (111, 440) (111, 440) (111, 440) (111, 440) (111, 440) (111, 440) (111, 440) (111, 440) (111, 440) (111, 440) (111, 440) (111, 440) (111, 440) (111, 440) (111, 440) (111, 440) (111, 440) (111, 440) (111, 440) (111, 440) (111, 440) (111, 440) (111, 440) (111, 440) (111, 440) (111, 440) (111, 440) (111, 440) (111, 440) (111, 440) (111, 440) (111, 440) (111, 440) (111, 440) (111, 440) (111, 440) (111, 440) (111, 440) (111, 440) (111, 440) (111, 440) (111, 440) (111, 440) (111, 440) (111, 440) (111, 440) (111, 440) (111, 440) (111, 440) (111, 440) (111, 440) (111, 440) (111, 440) (111, 440) (111, 440) (111, 440) (111, 440) (111, 440) (111, 440) (111, 440) (111, 440) (111, 440) (111, 440) (111, 440) (111, 440) (111, 440) (111, 440) (111, 440) (111, 440) (111, 440) (111, 440) (111, 440) (111, 440) (111, 440) (111, 440) (111, 440) (111, 440) (111, 440) (111, 440) (111, 440) (111, 440) (111, 440) (111, 440) (111, 440) (111, 440) (111, 440) (111, 440) (111, 440) (111, 440) (111, 440) (111, 440) (111, 440) (111, 440) (111, 440) (111, 440) (111, 440) (111, 440) (111, 440) (111, 440) (111, 440) (111, 440) (111, 440) (111, 440) (111, 440) (111, 440) (111, 440) (111, 440) (111, 440) (111, 440) (111, 440) (111, 440) (111,					NP6101 - Fixed Cost Workers Comp Management Program Allocat		68,507	59,399
Federal Fund State Special Fund (392,884 (394,308) (394,308) (394,308) (394,308) (394,308) (394,308) (394,308) (394,308) (394,308) (394,308) (394,308) (394,308) (394,308) (394,308) (394,308) (394,308) (394,308) (394,308) (394,308) (394,308) (394,308) (394,308) (394,308) (394,308) (394,308) (394,308) (394,308) (394,308) (394,308) (394,308) (394,308) (394,308) (394,308) (394,308) (394,308) (394,308) (394,308) (394,308) (394,308) (394,308) (394,308) (394,308) (394,308) (394,308) (394,308) (394,308) (394,308) (394,308) (394,308) (394,308) (394,308) (394,308) (394,308) (394,308) (394,308) (394,308) (394,308) (394,308) (394,308) (394,308) (394,308) (394,308) (394,308) (394,308) (394,308) (394,308) (394,308) (394,308) (394,308) (394,308) (394,308) (394,308) (394,308) (394,308) (394,308) (394,308) (394,308) (394,308) (394,308) (394,308) (394,308) (394,308) (394,308) (394,308) (394,308) (394,308) (394,308) (394,308) (394,308) (394,308) (394,308) (394,308) (394,308) (394,308) (394,308) (394,308) (394,308) (394,308) (394,308) (394,308) (394,308) (394,308) (394,308) (394,308) (394,308) (394,308) (394,308) (394,308) (394,308) (394,308) (394,308) (394,308) (394,308) (394,308) (394,308) (394,308) (394,308) (394,308) (394,308) (394,308) (394,308) (394,308) (394,308) (394,308) (394,308) (394,308) (394,308) (394,308) (394,308) (394,308) (394,308) (394,308) (394,308) (394,308) (394,308) (394,308) (394,308) (394,308) (394,308) (394,308) (394,308) (394,308) (394,308) (394,308) (394,308) (394,308) (394,308) (394,308) (394,308) (394,308) (394,308) (394,308) (394,308) (394,308) (394,308) (394,308) (394,308) (394,308) (394,308) (394,308) (394,308) (394,308) (394,308) (394,308) (394,308) (394,308) (394,						State Special Fund	68,507	59,399
State Special Fund (392,884) (394,309)					NP8101 - Increasing 4% Vacancy Savings to 7%		(404,286)	(405,752)
PL1001 - Equipment Rental State Special Fund 3,065 2,311	1							
State Special Fund	1					otato opooidi i uiiu		
PL1002 - Overtime/Differential Federal Fund 6,666 6,666 6,666 6,666 6,666 6,666 6,666 6,666 6,666 6,666 6,666 6,666 6,666 6,666 6,666 6,666 6,666 6,666 6,666 6,666 6,666 6,666 6,666 6,666 6,666 6,666 6,666 6,666 6,666 6,666 6,666 6,666 6,666 6,666 6,666 6,666 6,666 6,666 6,666 6,666 6,666 6,666 6,666 6,666 6,666 6,666 6,666 6,666 6,666 6,666 6,666 6,666 6,666 6,666 6,666 6,666 6,666 6,666 6,666 6,666 6,666 6,666 6,666 6,666 6,666 6,666 6,666 6,666 6,666 6,666 6,666 6,666 6,666 6,666 6,666 6,666 6,666 6,666 6,666 6,666 6,666 6,666 6,666 6,666 6,666 6,666 6,666 6,666 6,666 6,666 6,666 6,666 6,666 6,666 6,666 6,666 6,666 6,666 6,666 6,666 6,666 6,666 6,666 6,666 6,666 6,666 6,666 6,666 6,666 6,666 6,666 6,666 6,666 6,666 6,666 6,666 6,666 6,666 6,666 6,666 6,666 6,666 6,666 6,666 6,666 6,666 6,666 6,666 6,666 6,666 6,666 6,666 6,666 6,666 6,666 6,666 6,666 6,666 6,666 6,666 6,666 6,666 6,666 6,666 6,666 6,666 6,666 6,666 6,666 6,666 6,666 6,666 6,666 6,666 6,666 6,666 6,666 6,666 6,666 6,666 6,666 6,666 6,666 6,666 6,666 6,666 6,666 6,666 6,666 6,666 6,666 6,666 6,666 6,666 6,666 6,666 6,666 6,666 6,666 6,666 6,666 6,666 6,666 6,666 6,666 6,666 6,666 6,666 6,666 6,666 6,666 6,666 6,666 6,666 6,666 6,666 6,666 6,666 6,666 6,666 6,666 6,666 6,666 6,666 6,666 6,666 6,666 6,666 6,666 6,666 6,666 6,666 6,666 6,666 6,666 6,666 6,666 6,666 6,666 6,666 6,666 6,666 6,666 6,666 6,666 6,666 6,666 6,666 6,666 6,666 6,666 6,666 6,666 6,666 6,666 6,666 6,666 6,666 6,666 6,666 6,666 6,666 6,666 6,666 6,666 6,666 6,666 6,666 6,666 6,66	1				PL1001 - Equipment Rental	State Special Fund		
Federal Fund	1					otato opecial Fullu		
State Special Fund	1				PL1002 - Overtime/Differential	Federal Fund		
State Special Fund (1,754) (1,754)								
State Special Fund (1,754) (1,754)					PL1101 - Office Equipment Cost Reduction		(1.754)	(1.754)
State Special Fund (8,600) (8,600) (8,600) (8,600) 45,000 45,000 45,000 45,000 45,000 45,000 45,000 45,000 45,000 45,000 45,000 45,000 45,000 45,000 45,000 45,000 45,000 45,000 45,000 45,000 45,000 45,000 45,000 45,000 45,000 45,000 45,000 45,000 45,000 45,000 45,000 45,000 45,000 45,000 45,000 45,000 45,000 45,000 45,000 45,000 45,000 45,000 45,000 45,000 45,000 45,000 45,000 45,000 45,000 45,000 45,000 45,000 45,000 45,000 45,000 45,000 45,000 45,000 45,000 45,000 45,000 45,000 45,000 45,000 45,000 45,000 45,000 45,000 45,000 45,000 45,000 45,000 45,000 45,000 45,000 45,000 45,000 45,000 45,000 45,000 45,000 45,000 45,000 45,000 45,000 45,000 45,000 45,000 45,000 45,000 45,000 45,000 45,000 45,000 45,000 45,000 45,000 45,000 45,000 45,000 45,000 45,000 45,000 45,000 45,000 45,000 45,000 45,000 45,000 45,000 45,000 45,000 45,000 45,000 45,000 45,000 45,000 45,000 45,000 45,000 45,000 45,000 45,000 45,000 45,000 45,000 45,000 45,000 45,000 45,000 45,000 45,000 45,000 45,000 45,000 45,000 45,000 45,000 45,000 45,000 45,000 45,000 45,000 45,000 45,000 45,000 45,000 45,000 45,000 45,000 45,000 45,000 45,000 45,000 45,000 45,000 45,000 45,000 45,000 45,000 45,000 45,000 45,000 45,000 45,000 45,000 45,000 45,000 45,000 45,000 45,000 45,000 45,000 45,000 45,000 45,000 45,000 45,000 45,000 45,000 45,000 45,000 45,000 45,000 45,000 45,000 45,000 45,000 45,000 45,000 45,000 45,000 45,000 45,000 45,000 45,000 45,000 45,000 45,000 45,000 45,000 45,000 45,000 45,000 45,000 45,000 45,000 45,000 45,000 45,000 45,000 45,000 45,000 45,000 45,000 45,000 45,000 45,000 45,000 45,000 45,						State Special Fund		
State Special Fund (8,600) (8,600) (8,600) (8,600) 45,000 45,000 45,000 45,000 45,000 45,000 45,000 45,000 45,000 45,000 45,000 45,000 45,000 45,000 45,000 45,000 45,000 45,000 45,000 45,000 45,000 45,000 45,000 45,000 45,000 45,000 45,000 45,000 45,000 45,000 45,000 45,000 45,000 45,000 45,000 45,000 45,000 45,000 45,000 45,000 45,000 45,000 45,000 45,000 45,000 45,000 45,000 45,000 45,000 45,000 45,000 45,000 45,000 45,000 45,000 45,000 45,000 45,000 45,000 45,000 45,000 45,000 45,000 45,000 45,000 45,000 45,000 45,000 45,000 45,000 45,000 45,000 45,000 45,000 45,000 45,000 45,000 45,000 45,000 45,000 45,000 45,000 45,000 45,000 45,000 45,000 45,000 45,000 45,000 45,000 45,000 45,000 45,000 45,000 45,000 45,000 45,000 45,000 45,000 45,000 45,000 45,000 45,000 45,000 45,000 45,000 45,000 45,000 45,000 45,000 45,000 45,000 45,000 45,000 45,000 45,000 45,000 45,000 45,000 45,000 45,000 45,000 45,000 45,000 45,000 45,000 45,000 45,000 45,000 45,000 45,000 45,000 45,000 45,000 45,000 45,000 45,000 45,000 45,000 45,000 45,000 45,000 45,000 45,000 45,000 45,000 45,000 45,000 45,000 45,000 45,000 45,000 45,000 45,000 45,000 45,000 45,000 45,000 45,000 45,000 45,000 45,000 45,000 45,000 45,000 45,000 45,000 45,000 45,000 45,000 45,000 45,000 45,000 45,000 45,000 45,000 45,000 45,000 45,000 45,000 45,000 45,000 45,000 45,000 45,000 45,000 45,000 45,000 45,000 45,000 45,000 45,000 45,000 45,000 45,000 45,000 45,000 45,000 45,000 45,000 45,000 45,000 45,000 45,000 45,000 45,000 45,000 45,000 45,000 45,000 45,000 45,000 45,000 45,000 45,000 45,000 45,000 45,000 45,000 45,000 45,					PL1301 - Training Reduction		(8.600)	(8,600)
State Special Fund					- Talling Roadollon	State Special Fund		
State Special Fund					PL 1302 - District Health & Safety Specialists		45.000	45.000
PL1402 - Tribal Refund FTE 39,487 39,905					- 1001 District roading operations	State Special Fund		
State Special Fund 52,590 84,383 PL1402 - Tribal Refund FTE 39,487 39,905 39,905 PL1404 - Fuel Tax Evasion Travel 10,250 10,250 10,250 10,250 10,250 10,250 10,250 10,250 10,250 10,250 10,250 10,250 10,250 10,250 10,250 10,250 10,250 10,250 10,250 10,250 10,250 10,250 10,250 10,250 10,250 10,250 10,250 10,250 10,250 10,250 10,250 10,250 10,250 10,250 10,250 10,250 10,250 10,250 10,250 10,250 10,250 10,250 10,250 10,250 10,250 10,250 10,250 10,250 10,250 10,250 10,250 10,250 10,250 10,250 10,250 10,250 10,250 10,250 10,250 10,250 10,250 10,250 10,250 10,250 10,250 10,250 10,250 10,250 10,250 10,250 10,250 10,250 10,250 10,250 10,250 10,250 10,250 10,250 10,250 10,250 10,250 10,250 10,250 10,250 10,250 10,250 10,250 10,250 10,250 10,250 10,250 10,250 10,250 10,250 10,250 10,250 10,250 10,250 10,250 10,250 10,250 10,250 10,250 10,250 10,250 10,250 10,250 10,250 10,250 10,250 10,250 10,250 10,250 10,250 10,250 10,250 10,250 10,250 10,250 10,250 10,250 10,250 10,250 10,250 10,250 10,250 10,250 10,250 10,250 10,250 10,250 10,250 10,250 10,250 10,250 10,250 10,250 10,250 10,250 10,250 10,250 10,250 10,250 10,250 10,250 10,250 10,250 10,250 10,250 10,250 10,250 10,250 10,250 10,250 10,250 10,250 10,250 10,250 10,250 10,250 10,250 10,250 10,250 10,250 10,250 10,250 10,250 10,250 10,250 10,250 10,250 10,250 10,250 10,250 10,250 10,250 10,250 10,250 10,250 10,250 10,250 10,250 10,250 10,250 10,250 10,250 10,250 10,250 10,250 10,250 10,250 10,250 10,250 10,250 10,250 10,250 10,250 10,250 10,250 10,250 10,250 10,250 10,250 10,250 10,250 10,250 10,250 10,250 10,250 10,250 10,250 10,250 10,250					Pl 1401 - Merchant Credit Card Fees		52,590	84.383
State Special Fund 39,487 39,905					121401 Moronan Groat Gara 1000	State Special Fund		
State Special Fund 39,487 39,905					Pl 1402 - Tribal Refund FTF		39.487	39.905
PL1503 - Computer Services Contract 202,357 225,108 PL1506 - IT Maintenance Costs 40,952 40,952 PL7101 - Fuel Inflation Reduction 500 (57) PL7101 - Fuel Inflation Reduction 600 (57) Federal Fund (47) (54) HIGHWAYS & ENGINEERING 363,835,617 373,033,397 Ongoing 363,835,617 373,033,397 Adjusted Base 356,848,062 Pederal Fund 278,031,714 278,577,114 Federal Fund 278,031,714 278,577,114 State Special Fund (1,991,451) (1,998,365) Federal Fund (1,991,451) (1,998,365) Federal Fund 9,085,782 17,006,422 Federal Fund 9,085,782 17,006,422 Federal Fund 1,352,846 2,532,206 PL211 - Contractor Payments/State Funded Construction 5 tate Special Fund (3,826,896) (3,826,896) PL214 - Equipment Rental 430,762 309,534 Federal Fund 5 tate Special Fund 30,762 309,534 Federal Fund 5 tate Special Fund 5 tate Special Fund 1,352,846 2,532,206 PL214 - Equipment Rental 6 tate Special Fund 7 tate Special F						State Special Fund		
PL1503 - Computer Services Contract 202,357 225,108 PL1506 - IT Maintenance Costs 40,952 40,952 PL7101 - Fuel Inflation Reduction 500 (57) PU7101 - Fuel Inflation Reduction 500 (57					Pl 1404 - Fuel Tax Evasion Travel		10.250	10.250
State Special Fund 202,357 225,108					TETAGE FUNCTION EVALUATION	Federal Fund		
State Special Fund 202,357 225,108					Pl 1503 - Computer Services Contract		202.357	225.108
NP8101 - Increasing 4% Vacancy Savings to 7% Federal Fund State Special Fund State Sp					- I - I - I - I - I - I - I - I - I - I	State Special Fund		
NP8101 - Increasing 4% Vacancy Savings to 7% Federal Fund State Special Fund State Sp					PL 1506 - IT Maintenance Costs		40.952	40.952
HIGHWAYS & ENGINEERING 363,835,617 373,033,397 375,033,397 375,033,397 375,033,397 375,033,397 375,033,397 375,033,397 375,033,397 375,033,397 375,033,397 375,033,397 375,033,397 375,033,397 375,033,397 375,033,397 375,031,714 278,577,114 278,577,114 278,577,114 278,577,114 278,577,114 278,577,115 78,270,948 375,270,948 375,270,948 375,270,948 375,270,948 375,270,948 375,270,948 375,270,948 375,270,948 375,270,948 375,270,948 375,270,948 375,270,948 375,270,948 375,270,948 375,270,948 375,270,948 375,270,948 375,270,948 375,270,948 375,270,948 375,270,948 375,270,948 375,270,948 375,270,948 375,270,948 375,270,948 375,270,948 375,270,948 375,270,948 375,270,948 375,270,948 375,270,948 375,270,948 375,270,948 375,270,948 375,270,948 375,270,948 375,270,948 375,270,948 375,270,948 375,270,948 375,270,948 375,270,948 375,270,948 375,270,948 375,270,948 375,270,948 375,270,948 375,270,948 375,270,948 375,270,948 375,270,948 375,270,948 375,270,948 375,270,948 375,270,948 375,270,948 375,270,948 375,270,948 375,270,948 375,270,948 375,270,948 375,270,948 375,270,948 375,270,948 375,270,948 375,270,948 375,270,948 375,270,948 375,270,948 375,270,948 375,270,948 375,270,948 375,270,948 375,270,948 375,270,948 375,270,948 375,270,948 375,270,948 375,270,948 375,270,948 375,270,948 375,270,948 375,270,948 375,270,948 375,270,948 375,270,948 375,270,948 375,270,948 375,270,948 375,270,948 375,270,948 375,270,948 375,270,948 375,270,948 375,270,948 375,270,948 375,270,948 375,270,948 375,270,948 375,270,948 375,270,948 375,270,948 375,270,948 375,270,948 375,270,948 375,270,948 375,270,948 375,270,948 375,270,948 375,270,948 375,270,948 375,270,948 375,270,948 375,270,948 375,270,948 375,270,948 375,270,948 375,270,948 375,270,948 375,					12 maintenance code	State Special Fund		
HIGHWAYS & ENGINEERING 363,835,617 373,033,397	1				PL7101 - Fuel Inflation Reduction		(50)	(57)
HIGHWAYS & ENGINEERING 363,835,617 373,033,397 Ongoing 363,835,617 373,033,397 Adjusted Base 356,619,029 356,848,062 Federal Fund 518 528,031,714 278,577,114 518 528,031,714 278,577,114 518 528,031,714 528,577,114 518 528,031,714 528,577,114 528,577,114 528,577,114 528,577,114 528,577,114 528,577,114 528,577,114 528,577,114 528,577,114 528,577,114 528,577,114 528,577,114 528,577,114 528,577,114 528,577,114 528,577,114 528,577,114 528,577,114 528,577,114 528,577,114 528,577,114 528,577,114 528,577,114 528,577,114 528,577,114 528,577,114 528,577,114 528,577,114 528,577,114 528,577,114 528,577,114 528,577,114 528,577,114 528,577,114 528,577,114 528,577,114 528,577,114 528,577,114 528,577,114 528,577,114 528,577,114 528,577,114 528,577,114 528,577,114 528,577,114 528,577,114 528,577,114 528,577,114 528,577,114 528,577,114 528,577,114 528,577,114 528,577,114 528,577,114 528,577,114 528,577,114 528,577,114 528,577,114 528,577,114 528,577,114 528,577,114 528,577,114 528,577,114 528,577,114 528,577,114 528,577,114 528,577,114 528,577,114 528,577,114 528,577,114 528,577,114 528,577,114 528,577,114 528,577,114 528,577,114 528,577,114 528,577,114 528,577,114 528,577,114 528,577,114 528,577,114 528,577,114 528,577,114 528,577,114 528,577,114 528,577,114 528,577,114 528,577,114 528,577,114 528,577,114 528,577,114 528,577,114 528,577,114 528,577,114 528,577,114 528,577,114 528,577,114 528,577,114 528,577,114 528,577,114 528,577,114 528,577,114 528,577,114 528,577,114 528,577,114 528,577,114 528,577,114 528,577,114 528,577,114 528,577,114 528,577,114 528,577,114 528,577,114 528,577,114 528,577,114 528,577,114 528,577,114 528,577,114 528,577,114 528,577,114 528,577,114 528,577,114 528,577,114 528,577,114 528,577,114 528,577,114 528,577,	1						(3)	(3)
Ongoing 363,835,617 373,033,397 Adjusted Base 356,619,029 356,848,062 278,031,714 278,577,114 Federal Fund Federal Fund 78,587,315 78,270,948 NP8101 - Increasing 4% Vacancy Savings to 7% (1,991,451) (1,998,365) Federal Fund (949,335) (949,017) State Special Fund (1,042,116) (1,049,348) PL210 - Contractor Payments/Federal Aid 10,438,628 19,538,628 Federal Fund 9,085,782 17,006,422 State Special Fund 1,352,846 2,532,206 PL211 - Contractor Payments/State Funded Construction (3,826,896) (3,826,896) State Special Fund (3,826,896) (3,826,896) PL214 - Equipment Rental 430,762 309,534 Federal Fund 211,720 152,136	1					State Special Fund	(47)	(54)
Adjusted Base Federal Fund State Special Fund State	1		HIGHWAY				<u> </u>	
Federal Fund State Special Fund 78,587,315 78,270,948	1			Ongoir	•			
NP8101 - Increasing 4% Vacancy Savings to 7%					· injustion Buot		278,031,714	278,577,114
Federal Fund State Special Fund State Special Fund (1,042,116) (1,049,348)						State Special Fund	78,587,315	78,270,948
State Special Fund (1,042,116) (1,049,348)	1				NP8101 - Increasing 4% Vacancy Savings to 7%			
PL210 - Contractor Payments/Federal Aid 10,438,628 19,538,628 Federal Fund State Special Fund 9,085,782 17,006,422 State Special Fund 1,352,846 2,532,206 PL211 - Contractor Payments/State Funded Construction (3,826,896) (3,826,896) State Special Fund (3,826,896) (3,826,896) PL214 - Equipment Rental 430,762 309,534 Federal Fund 211,720 152,136	1							
Federal Fund 9,085,782 17,006,422 1352,846 2,532,206	1					State Opeoidi i unu		
State Special Fund 1,352,846 2,532,206	1				PL210 - Contractor Payments/Federal Aid	Federal Fund		
PL214 - Equipment Rental State Special Fund (3,826,896) (3,826,896) PL214 - Equipment Rental 430,762 309,534 Federal Fund 211,720 152,136	1							
PL214 - Equipment Rental State Special Fund (3,826,896) (3,826,896) PL214 - Equipment Rental 430,762 309,534 Federal Fund 211,720 152,136	1				PL 211 - Contractor Payments/State Funded Construction		(3 826 896)	(3 826 806)
Federal Fund 211,720 152,136	1				- ELTT - Contractor i ayments/otate i unded Construction	State Special Fund		
Federal Fund 211,720 152,136	1				PI 214 - Equipment Rental			
	1				1 E217 - Equipment Nemal	Federal Fund		
	1					State Special Fund	219,042	

Section Agency Program OTO	DP Name	Fund Type	FY 2010	FY 2011
	PL215 - OT/Differential		2,832,525	2,832,525
		Federal Fund	1,360,745	1,360,745
		State Special Fund	1,471,780	1,471,780
	PL216 - Training Reduction		(119,924)	(119,924)
		State Special Fund	(119,924)	(119,924)
	PL222 - Westlaw Internet License		10,000	10,000
		State Special Fund	10,000	10,000
	PL223 - Program Reductions		(536,000)	(536,000)
		State Special Fund	(536,000)	(536,000)
	PL7101 - Fuel Inflation Reduction		(21,056)	(24,167)
		Federal Fund State Special Fund	(16,416) (4,640)	(18,866) (5,301)
MAINTENANCE DD	00044			
MAINTENANCE PRO Ongoing			121,828,161 121,828,161	120,619,507 120,619,507
<u></u>	Adjusted Base		104,427,369	104,671,962
		Federal Fund State Special Fund	5,007,452 99,419,917	5,005,436 99,666,526
	NP301 - State Special Revenue Funding Switch	State Special Fund	0 0	0 0
	ND0404 houseston 40/ V	epoolar und		
	NP8101 - Increasing 4% Vacancy Savings to 7%	State Special Fund	(1,415,738) (1,415,738)	(1,422,609) (1,422,609)
		Ciale Openial I alia		
	PL301 - OT/Differential	State Special Fund	2,589,439 2,589,439	2,589,439 2,589,439
		Ciale Openial I alia		
	PL302 - Equipment Rental	State Special Fund	2,095,978 2,095,978	1,580,227 1,580,227
		Ciale Openial I alia		
	PL303 - Training Reduction	State Special Fund	(30,628) (30,628)	(30,628) (30,628)
		State Openial Fund		
	PL306 - Variable Message Signs	Federal Fund	946,535 757,228	0 0
		State Special Fund	189,307	0
	PL307 - US 93 Ravalli-Ronan Changes		167,221	167,889
		State Special Fund	167,221	167,889
	PL308 - Rest Areas - Maintenance & Supplies		153,075	168,061
		State Special Fund	153,075	168,061
	PL310 - City Contract Increases		113,018	113,558
	- Later City Community and City	State Special Fund	113,018	113,558
	PL311 - Mobile & Portable Handheld Radios		97,663	97,663
		State Special Fund	97,663	97,663
	PL312 - Winter Maintenance - Increased Cost of Chemical		600,000	600,000
		Federal Fund	522,000	522,000
		State Special Fund	78,000	78,000
	PL314 - Pavement Marking Program		1,894,091	1,894,091
		Federal Fund State Special Fund	1,647,859 246,232	1,647,859 246,232
		epoolar und		
	PL316 - Noxious Weed Program	State Special Fund	192,061 192,061	192,061 192,061
		2.2 2. 00.00. 00		
	PL318 - State Funded Construction - Program Transfer	State Special Fund	10,000,000 10,000,000	10,000,000 10,000,000
	PLT404 Fuel Indiana Part of	epoolar und		
	PL7101 - Fuel Inflation Reduction	Federal Fund	(1,923) (92)	(2,207) (106)
		State Special Fund	(1,831)	(2,101)
MOTOR CARRIER S	SERVICES DIV.		12,324,733	12,222,922
Ongoing	g		12,151,171	12,222,922
	Adjusted Base	Federal Fund	8,168,279 1,201,972	8,191,291 1,240,148
		State Special Fund	6,966,307	6,951,143
	NP2201 - Maximization Weigh Station I90 Corridor		453,376	453,552
		Federal Fund	68,006	68,033
I		State Special Fund	385,370	385,519

Continu America		HB 2 Detailed Agency Budgets			
Section Agency Program	n OTO	DP Name	Fund Type	FY 2010	FY 2011
		NP2207 - Border Enforcement Grant (BEG)		1,732,042	1,763,633
			Federal Fund	1,732,042	1,763,633
		NP2212 - MCS Enforcement Bureau Realignment		499,814	516,440
		-	State Special Fund	499,814	516,440
		NP8101 - Increasing 4% Vacancy Savings to 7%		(208,385)	(209,042)
			Federal Fund	(41,669)	(41,805)
			State Special Fund	(166,716)	(167,237)
		PL2202 - Montana-Wyoming Joint Port Project	State Special Fund	245,977 245,977	245,977
			State Special Fullu	245,977	245,977
		PL2205 - Unified Carrier Registration (UCR)	State Special Fund	1,027,574 1,027,574	1,027,574 1,027,574
			State Opecial I unu	1,027,374	
		PL2208 - Equipment Rental	Federal Fund	32,371 11,659	24,405 8,633
			State Special Fund	20,712	15,772
		PL2210 - OT/Differential		177,744	177,744
		TEETO ONDINGONIA	Federal Fund	44,220	44,220
			State Special Fund	133,524	133,524
		PL2211 - Training Adjustment		(12,355)	(12,355)
			State Special Fund	(12,355)	(12,355)
		PL2214 - Coutts Weight Station		16,798	16,798
			State Special Fund	16,798	16,798
		PL2215 - Motor Carrier Safety Assistance Program (MCSAP)		17,980	17,980
			Federal Fund State Special Fund	14,384 3,596	14,384 3,596
			Otate Opedian Tunu		
		PL2216 - Laptop Communication Aircard Maintenance	State Special Fund	0 0	8,976 8,976
			Otate Opedian Tunu		·
		PL7101 - Fuel Inflation Reduction	Federal Fund	(44)	(51) (8)
			State Special Fund	(6) (38)	(43)
	ото			(38)	
	ото	NP2206 - Performance Registration Info Systems Mgmt - OTO	State Special Fund	(38) 173,562 173,562	(43) 0 0
	ото	NP2206 - Performance Registration Info Systems Mgmt - OTO		(38)	(43)
RAIL, TR	RANSIT & I	PLANNING	State Special Fund	(38) 173,562 173,562 173,562 22,706,366	(43) 0 0 0 22,569,675
RAIL, TR		PLANNING	State Special Fund	(38) 173,562 173,562 173,562	(43) 0 0
RAIL, TR	RANSIT & I	PLANNING ng	State Special Fund Federal Fund Federal Fund	(38) 173,562 173,562 173,562 22,706,366 22,706,366 20,899,477 17,153,557	(43) 0 0 0 22,569,675 22,569,675 20,922,840 17,171,536
RAIL, TR	RANSIT & I	PLANNING ng	State Special Fund Federal Fund	(38) 173,562 173,562 173,562 22,706,366 22,706,366 20,899,477	22,569,675 22,569,675 20,922,840 17,171,536 3,751,304
RAIL, TR	RANSIT & I	PLANNING ng	Federal Fund Federal Fund Federal Fund State Special Fund	(38) 173,562 173,562 173,562 22,706,366 22,706,366 20,899,477 17,153,557 3,745,920 75,000	22,569,675 22,569,675 20,922,840 17,171,536 3,751,304 75,000
RAIL, TR	RANSIT & I	PLANNING ng Adjusted Base	State Special Fund Federal Fund Federal Fund	(38) 173,562 173,562 173,562 22,706,366 22,706,366 20,899,477 17,153,557 3,745,920	22,569,675 22,569,675 20,922,840 17,171,536 3,751,304
RAIL, TR	RANSIT & I	PLANNING ng Adjusted Base	Federal Fund Federal Fund State Special Fund State Special Fund	(38) 173,562 173,562 173,562 173,562 22,706,366 22,706,366 20,899,477 17,153,557 3,745,920 75,000 75,000 531,575	(43) 0 0 0 22,569,675 22,569,675 20,922,840 17,171,536 3,751,304 75,000 75,000 383,838
RAIL, TR	RANSIT & I	PLANNING ng Adjusted Base NP5005 - Rest Area Stipend NP5006 - Highway Traffic Safety Section 408	Federal Fund Federal Fund Federal Fund State Special Fund	(38) 173,562 173,562 173,562 173,562 22,706,366 22,706,366 20,899,477 17,153,557 3,745,920 75,000 75,000 531,575 531,575	(43) 0 0 0 22,569,675 22,569,675 20,922,840 17,171,536 3,751,304 75,000 75,000 383,838 383,838
RAIL, TR	RANSIT & I	PLANNING ng Adjusted Base NP5005 - Rest Area Stipend	Federal Fund Federal Fund State Special Fund State Special Fund Federal Fund	(38) 173,562 173,562 173,562 173,562 22,706,366 22,706,366 20,899,477 17,153,557 3,745,920 75,000 75,000 531,575 531,575 172,194	(43) 0 0 0 22,569,675 22,569,675 20,922,840 17,171,536 3,751,304 75,000 75,000 383,838 383,838 172,194
RAIL, TR	RANSIT & I	PLANNING ng Adjusted Base NP5005 - Rest Area Stipend NP5006 - Highway Traffic Safety Section 408 NP5008 - State Elderly & Disabled Transit Assistance	Federal Fund Federal Fund State Special Fund State Special Fund	(38) 173,562 173,562 173,562 173,562 22,706,366 22,706,366 20,899,477 17,153,557 3,745,920 75,000 75,000 531,575 531,575 172,194 172,194	(43) 0 0 0 22,569,675 22,569,675 20,922,840 17,171,536 3,751,304 75,000 75,000 383,838 383,838 172,194
RAIL, TR	RANSIT & I	PLANNING ng Adjusted Base NP5005 - Rest Area Stipend NP5006 - Highway Traffic Safety Section 408	Federal Fund Federal Fund State Special Fund State Special Fund Federal Fund State Special Fund	(38) 173,562 173,562 173,562 173,562 22,706,366 22,706,366 20,899,477 17,153,557 3,745,920 75,000 75,000 531,575 531,575 172,194 172,194 8,995	(43) 0 0 0 22,569,675 22,569,675 20,922,840 17,171,536 3,751,304 75,000 75,000 383,838 383,838 172,194 172,194 995
RAIL, TR	RANSIT & I	PLANNING ng Adjusted Base NP5005 - Rest Area Stipend NP5006 - Highway Traffic Safety Section 408 NP5008 - State Elderly & Disabled Transit Assistance	Federal Fund Federal Fund State Special Fund State Special Fund Federal Fund	(38) 173,562 173,562 173,562 173,562 22,706,366 22,706,366 20,899,477 17,153,557 3,745,920 75,000 75,000 531,575 531,575 172,194 172,194	(43) 0 0 0 22,569,675 22,569,675 20,922,840 17,171,536 3,751,304 75,000 75,000 383,838 383,838 172,194
RAIL, TR	RANSIT & I	PLANNING ng Adjusted Base NP5005 - Rest Area Stipend NP5006 - Highway Traffic Safety Section 408 NP5008 - State Elderly & Disabled Transit Assistance NP5009 - TRANSCAD Software	Federal Fund Federal Fund State Special Fund State Special Fund Federal Fund State Special Fund Federal Fund	(38) 173,562 173,562 173,562 173,562 22,706,366 22,706,366 20,899,477 17,153,557 3,745,920 75,000 75,000 75,000 531,575 531,575 172,194 172,194 8,995 7,196 1,799	(43) 0 0 0 22,569,675 22,569,675 20,922,840 17,171,536 3,751,304 75,000 75,000 383,838 383,838 172,194 172,194 995 796 199
RAIL, TR	RANSIT & I	PLANNING ng Adjusted Base NP5005 - Rest Area Stipend NP5006 - Highway Traffic Safety Section 408 NP5008 - State Elderly & Disabled Transit Assistance	Federal Fund Federal Fund State Special Fund State Special Fund Federal Fund State Special Fund Federal Fund Federal Fund Federal Fund Federal Fund Federal Fund	(38) 173,562 173,562 173,562 173,562 22,706,366 22,706,366 20,899,477 17,153,557 3,745,920 75,000 75,000 531,575 531,575 172,194 172,194 8,995 7,196 1,799 37,059 29,647	(43) 0 0 0 0 22,569,675 22,569,675 20,922,840 17,171,536 3,751,304 75,000 75,000 383,838 383,838 172,194 172,194 995 796 199 37,059 29,647
RAIL, TR	RANSIT & I	PLANNING ng Adjusted Base NP5005 - Rest Area Stipend NP5006 - Highway Traffic Safety Section 408 NP5008 - State Elderly & Disabled Transit Assistance NP5009 - TRANSCAD Software	Federal Fund Federal Fund State Special Fund	(38) 173,562 173,562 173,562 173,562 173,562 22,706,366 22,706,366 20,899,477 17,153,557 3,745,920 75,000 75,000 75,000 531,575 531,575 172,194 172,194 8,995 7,196 1,799 37,059	(43) 0 0 0 22,569,675 22,569,675 20,922,840 17,171,536 3,751,304 75,000 75,000 383,838 383,838 172,194 172,194 995 796 199 37,059
RAIL, TR	RANSIT & I	PLANNING ng Adjusted Base NP5005 - Rest Area Stipend NP5006 - Highway Traffic Safety Section 408 NP5008 - State Elderly & Disabled Transit Assistance NP5009 - TRANSCAD Software	Federal Fund Federal Fund State Special Fund State Special Fund State Special Fund State Special Fund Federal Fund State Special Fund Federal Fund State Special Fund	(38) 173,562 173,562 173,562 173,562 173,562 22,706,366 22,706,366 20,899,477 17,153,557 3,745,920 75,000 75,000 531,575 531,575 172,194 172,194 8,995 7,196 1,799 37,059 29,647 7,412 29,560	(43) 0 0 0 0 22,569,675 22,569,675 20,922,840 17,171,536 3,751,304 75,000 75,000 383,838 383,838 172,194 172,194 995 796 199 37,059 29,647 7,412 29,560
RAIL, TR	RANSIT & I	PLANNING ng Adjusted Base NP5005 - Rest Area Stipend NP5006 - Highway Traffic Safety Section 408 NP5008 - State Elderly & Disabled Transit Assistance NP5009 - TRANSCAD Software NP5010 - Traffic Data Collection Support	Federal Fund Federal Fund State Special Fund State Special Fund Federal Fund State Special Fund Federal Fund Federal Fund Federal Fund Federal Fund Federal Fund	(38) 173,562 173,562 173,562 173,562 173,562 22,706,366 22,706,366 20,899,477 17,153,557 3,745,920 75,000 75,000 75,000 531,575 531,575 172,194 172,194 8,995 7,196 1,799 37,059 29,647 7,412 29,560 23,648	(43) 0 0 0 22,569,675 22,569,675 20,922,840 17,171,536 3,751,304 75,000 75,000 383,838 383,838 172,194 172,194 995 796 199 37,059 29,647 7,412 29,560 23,648
RAIL, TR	RANSIT & I	PLANNING ng Adjusted Base NP5005 - Rest Area Stipend NP5006 - Highway Traffic Safety Section 408 NP5008 - State Elderly & Disabled Transit Assistance NP5009 - TRANSCAD Software NP5010 - Traffic Data Collection Support NP5012 - Weigh-In-Motion (WIM) Support	Federal Fund Federal Fund State Special Fund State Special Fund State Special Fund State Special Fund Federal Fund Federal Fund State Special Fund Federal Fund Federal Fund Federal Fund Federal Fund Federal Fund Federal Fund	(38) 173,562 173,562 173,562 173,562 173,562 22,706,366 22,706,366 20,899,477 17,153,557 3,745,920 75,000 75,000 531,575 531,575 172,194 172,194 8,995 7,196 1,799 37,059 29,647 7,412 29,560 23,648 5,912	(43) 0 0 0 0 22,569,675 22,569,675 20,922,840 17,171,536 3,751,304 75,000 75,000 383,838 383,838 172,194 172,194 995 796 199 37,059 29,647 7,412 29,560 23,648 5,912
RAIL, TR	RANSIT & I	PLANNING ng Adjusted Base NP5005 - Rest Area Stipend NP5006 - Highway Traffic Safety Section 408 NP5008 - State Elderly & Disabled Transit Assistance NP5009 - TRANSCAD Software NP5010 - Traffic Data Collection Support	Federal Fund Federal Fund State Special Fund State Special Fund State Special Fund State Special Fund Federal Fund Federal Fund State Special Fund Federal Fund Federal Fund Federal Fund Federal Fund Federal Fund Federal Fund	(38) 173,562 173,562 173,562 173,562 173,562 22,706,366 22,706,366 20,899,477 17,153,557 3,745,920 75,000 75,000 531,575 531,575 172,194 172,194 8,995 7,196 1,799 37,059 29,647 7,412 29,560 23,648 5,912 13,333	(43) 0 0 0 0 22,569,675 22,569,675 20,922,840 17,171,536 3,751,304 75,000 75,000 383,838 383,838 172,194 172,194 995 796 199 37,059 29,647 7,412 29,560 23,648 5,912 13,333
RAIL, TR	RANSIT & I	PLANNING ng Adjusted Base NP5005 - Rest Area Stipend NP5006 - Highway Traffic Safety Section 408 NP5008 - State Elderly & Disabled Transit Assistance NP5009 - TRANSCAD Software NP5010 - Traffic Data Collection Support NP5012 - Weigh-In-Motion (WIM) Support	Federal Fund State Special Fund Federal Fund State Special Fund Federal Fund State Special Fund Federal Fund State Special Fund	(38) 173,562 173,562 173,562 173,562 173,562 22,706,366 22,706,366 20,899,477 17,153,557 3,745,920 75,000 75,000 531,575 531,575 172,194 172,194 8,995 7,196 1,799 37,059 29,647 7,412 29,560 23,648 5,912	(43) 0 0 0 0 22,569,675 22,569,675 20,922,840 17,171,536 3,751,304 75,000 75,000 383,838 383,838 172,194 172,194 995 796 199 37,059 29,647 7,412 29,560 23,648 5,912
RAIL, TR	RANSIT & I	PLANNING ng Adjusted Base NP5005 - Rest Area Stipend NP5006 - Highway Traffic Safety Section 408 NP5008 - State Elderly & Disabled Transit Assistance NP5009 - TRANSCAD Software NP5010 - Traffic Data Collection Support NP5012 - Weigh-In-Motion (WIM) Support	Federal Fund Federal Fund State Special Fund State Special Fund State Special Fund State Special Fund Federal Fund	(38) 173,562 173,562 173,562 173,562 173,562 22,706,366 22,706,366 20,899,477 17,153,557 3,745,920 75,000 75,000 531,575 531,575 172,194 172,194 8,995 7,196 1,799 37,059 29,647 7,412 29,560 23,648 5,912 13,333 12,000	90 0 0 0 0 0 0 0 0 0 0 0 0 0 0 0 0 0 0
RAIL, TR	RANSIT & I	PLANNING Adjusted Base NP5005 - Rest Area Stipend NP5006 - Highway Traffic Safety Section 408 NP5008 - State Elderly & Disabled Transit Assistance NP5009 - TRANSCAD Software NP5010 - Traffic Data Collection Support NP5012 - Weigh-In-Motion (WIM) Support	Federal Fund State Special Fund Federal Fund Federal Fund Federal Fund State Special Fund	(38) 173,562 173,562 173,562 173,562 173,562 22,706,366 22,706,366 20,899,477 17,153,557 3,745,920 75,000 75,000 531,575 531,575 172,194 172,194 8,995 7,196 1,799 37,059 29,647 7,412 29,560 23,648 5,912 13,333 12,000 1,333 (155,215) (118,151)	(43) 0 0 0 0 22,569,675 22,569,675 20,922,840 17,171,536 3,751,304 75,000 75,000 383,838 383,838 172,194 172,194 995 796 199 37,059 29,647 7,412 29,560 23,648 5,912 13,333 12,000 1,333 (155,904) (118,678)
RAIL, TR	RANSIT & I	PLANNING Adjusted Base NP5005 - Rest Area Stipend NP5006 - Highway Traffic Safety Section 408 NP5008 - State Elderly & Disabled Transit Assistance NP5009 - TRANSCAD Software NP5010 - Traffic Data Collection Support NP5012 - Weigh-In-Motion (WIM) Support	Federal Fund State Special Fund State Special Fund State Special Fund State Special Fund Federal Fund State Special Fund	(38) 173,562 173,562 173,562 173,562 22,706,366 22,706,366 22,706,366 20,899,477 17,153,557 3,745,920 75,000 75,000 531,575 531,575 172,194 172,194 8,995 7,196 1,799 37,059 29,647 7,412 29,560 23,648 5,912 13,333 12,000 1,333 (155,215)	(43) 0 0 0 0 22,569,675 22,569,675 20,922,840 17,171,536 3,751,304 75,000 75,000 383,838 383,838 172,194 172,194 995 796 199 37,059 29,647 7,412 29,560 23,648 5,912 13,333 12,000 1,333 (155,904)

Section	Agency	Program	Ω T Ω				
	, .go,	riogram	010	DP Name	Fund Type	FY 2010	FY 2011
					State Special Fund	(540)	(540)
				PL5002 - Equipment Rental		14,746	11,118
				- 10002	Federal Fund	10,665	8,041
					State Special Fund	4,081	3,077
				PL5003 - OT/Differential	Federal Fund	29,089 10,942	29,089 10,942
					State Special Fund	18,147	18,147
						,	
				PL5004 - Bus Purchases (Federal)		1,051,099	1,051,099
					Federal Fund	1,051,099	1,051,099
				PL7101 - Fuel Inflation Reduction		(6)	(6)
				12701 I del limatori reddotori	Federal Fund	(5)	(5)
					State Special Fund	(1)	(1)
					_		
				onservation		52,020,801	52,168,093
	1	CENTRALI		RVICES DIV.		3,680,815 3,670,815	3,588,712 3,578,712
			Ongoin	Adjusted Base		3,704,759	3,591,449
					Federal Fund	150,000	125,000
					General Fund	2,717,100	2,628,790
					State Special Fund	837,659	837,659
I				NP2102 - Natural Resources Operations Acct - Funding Switch		0	0
				NP2102 - Natural Resources Operations Acct - Funding Switch	General Fund	249,000	249,000
I					State Special Fund	(249,000)	(249,000
I							
				NP6101 - Fixed Cost Workers Comp Management Program Allocat		1,636	1,418
					General Fund	1,636	1,418
				NP8101 - Increasing 4% Vacancy Savings to 7%		(84,291)	(84,575)
				The order - increasing 470 vacancy davings to 170	General Fund	(84,291)	(84,575)
					Johnstein Tama	(0.,20.)	(0.,0.0)
				PL2101 - Centralized Services Operating Adjustment		48,942	70,685
					Federal Fund	34,517	41,836
					General Fund State Special Fund	9,176	20,831 8,018
					State Special Fullu	5,249	0,010
				PL7101 - Fuel Inflation Reduction		(004)	(OCE
						(231)	(200
					Federal Fund	(2 31) (9)	-
					General Fund	(9) (170)	(9 (195
				2. 1. 2. 7 doi militari noddolloll		(9)	(9 (195
			ото	and the second s	General Fund	(9) (170) (52)	(9 (195 (61
			ото		General Fund	(9) (170)	(9 (195 (61
			ото	NP2151 - Centralized Services Legal Imaging - OTO	General Fund	(9) (170) (52)	(9 (195 (61 10,000 10,000
			ото		General Fund State Special Fund	(9) (170) (52) 10,000 10,000	(9 (195 (61 10,000 10,000 5,000
		CONSERV		NP2151 - Centralized Services Legal Imaging - OTO	General Fund State Special Fund Federal Fund	(9) (170) (52) 10,000 10,000 5,000 5,000	(9 (195) (61) 10,000 10,000 5,000
		CONSERV	ATION/R	NP2151 - Centralized Services Legal Imaging - OTO	General Fund State Special Fund Federal Fund	(9) (170) (52) 10,000 10,000 5,000 5,000 5,222,858	(9 (195) (61) 10,000 10,000 5,000 5,000 5,257,376
		CONSERV		NP2151 - Centralized Services Legal Imaging - OTO	General Fund State Special Fund Federal Fund	(9) (170) (52) 10,000 10,000 5,000 5,000	(9 (195 (61 10,000 10,000 5,000 5,000 5,257,376 5,057,376
	,	CONSERV.	ATION/R	NP2151 - Centralized Services Legal Imaging - OTO ESOURCE DEV DIV	General Fund State Special Fund Federal Fund	(9) (170) (52) 10,000 10,000 5,000 5,000 5,222,858 5,022,858	(9 (195 (61 10,000 10,000 5,000 5,000 5,257,376 5,057,376 4,699,840
	,	CONSERV.	ATION/R	NP2151 - Centralized Services Legal Imaging - OTO ESOURCE DEV DIV	General Fund State Special Fund Federal Fund General Fund Federal Fund General Fund	(9) (170) (52) 10,000 10,000 5,000 5,000 5,000 5,022,858 4,692,279 265,949 1,408,551	(9 (195 (61 10,000 10,000 5,000 5,000 5,257,376 4,699,840 265,949 1,414,671
	,	CONSERV	ATION/R	NP2151 - Centralized Services Legal Imaging - OTO ESOURCE DEV DIV	General Fund State Special Fund Federal Fund General Fund Federal Fund	(9) (170) (52) 10,000 10,000 5,000 5,000 5,222,858 4,692,279 265,949	(9 (195 (61 10,000 10,000 5,000 5,000 5,257,376 4,699,840 265,949 1,414,671
	,	CONSERV.	ATION/R	NP2151 - Centralized Services Legal Imaging - OTO EESOURCE DEV DIV 9 Adjusted Base	General Fund State Special Fund Federal Fund General Fund Federal Fund General Fund	(9) (170) (52) 10,000 10,000 5,000 5,000 5,222,858 5,022,858 4,692,279 265,949 1,408,551 3,017,779	(9 (195 (61 10,000 10,000 5,000 5,000 5,257,376 4,699,840 265,949 1,414,671 3,019,220
	,	CONSERV.	ATION/R	NP2151 - Centralized Services Legal Imaging - OTO ESOURCE DEV DIV	General Fund State Special Fund Federal Fund General Fund Federal Fund General Fund	(9) (170) (52) 10,000 10,000 5,000 5,000 5,000 5,022,858 4,692,279 265,949 1,408,551	(9 (195 (61 10,000 10,000 5,000 5,000 5,257,376 4,699,840 265,949 1,414,671 3,019,220
	,	CONSERV.	ATION/R	NP2151 - Centralized Services Legal Imaging - OTO EESOURCE DEV DIV 9 Adjusted Base	General Fund State Special Fund Federal Fund General Fund General Fund General Fund State Special Fund	(9) (170) (52) 10,000 10,000 5,000 5,000 5,222,858 4,692,279 265,949 1,408,551 3,017,779	(9 (195 (61 10,000 10,000 5,000 5,000 5,257,376 4,699,840 265,949 1,414,671 3,019,220
	,	CONSERV	ATION/R	NP2151 - Centralized Services Legal Imaging - OTO EESOURCE DEV DIV 9 Adjusted Base NP2308 - State Special Revenue Funding Switch	General Fund State Special Fund Federal Fund General Fund General Fund State Special Fund General Fund	(9) (170) (52) 10,000 10,000 5,000 5,000 5,022,858 4,692,279 265,949 1,408,551 3,017,779 0 0 0	(9 (195 (61 10,000 10,000 5,000 5,000 5,257,376 4,699,840 265,949 1,414,671 3,019,220
		CONSERV	ATION/R	NP2151 - Centralized Services Legal Imaging - OTO EESOURCE DEV DIV 9 Adjusted Base	General Fund State Special Fund Federal Fund General Fund General Fund State Special Fund State Special Fund	(9) (170) (52) 10,000 10,000 5,000 5,000 5,000 5,222,858 4,692,279 265,949 1,408,551 3,017,779 0 0 978	(9 (195 (61 10,000 10,000 5,000 5,000 5,257,376 4,699,840 265,949 1,414,671 3,019,220 0
	,	CONSERV	ATION/R	NP2151 - Centralized Services Legal Imaging - OTO EESOURCE DEV DIV 9 Adjusted Base NP2308 - State Special Revenue Funding Switch	General Fund State Special Fund Federal Fund General Fund General Fund State Special Fund General Fund	(9) (170) (52) 10,000 10,000 5,000 5,000 5,022,858 4,692,279 265,949 1,408,551 3,017,779 0 0 0	(9 (195 (61 10,000 10,000 5,000 5,000 5,257,376 4,699,840 265,949 1,414,671 3,019,220 0
		CONSERV	ATION/R	NP2151 - Centralized Services Legal Imaging - OTO ESOURCE DEV DIV 9 Adjusted Base NP2308 - State Special Revenue Funding Switch NP6101 - Fixed Cost Workers Comp Management Program Allocat	General Fund State Special Fund Federal Fund General Fund General Fund State Special Fund State Special Fund	(9) (170) (52) 10,000 10,000 5,000 5,000 5,000 5,222,858 4,692,279 265,949 1,408,551 3,017,779 0 0 0 978 978	(9 (195 (61 10,000 10,000 5,000 5,000 5,257,376 4,699,840 265,949 1,414,671 3,019,220 0 0 0 848 848
		CONSERV	ATION/R	NP2151 - Centralized Services Legal Imaging - OTO EESOURCE DEV DIV 9 Adjusted Base NP2308 - State Special Revenue Funding Switch	General Fund State Special Fund Federal Fund General Fund General Fund State Special Fund State Special Fund	(9) (170) (52) 10,000 10,000 5,000 5,000 5,000 5,222,858 4,692,279 265,949 1,408,551 3,017,779 0 0 978	(9 (195 (61 10,000 10,000 5,000 5,000 5,257,376 4,699,840 265,949 1,414,671 3,019,220 0 0 848 848 (49,981
		CONSERV	ATION/R	NP2151 - Centralized Services Legal Imaging - OTO ESOURCE DEV DIV 9 Adjusted Base NP2308 - State Special Revenue Funding Switch NP6101 - Fixed Cost Workers Comp Management Program Allocat	General Fund State Special Fund Federal Fund General Fund General Fund State Special Fund State Special Fund State Special Fund	(9) (170) (52) 10,000 10,000 5,000 5,000 5,022,858 4,692,279 265,949 1,408,551 3,017,779 0 0 0 978 978 978 (49,758)	(9 (195 (61 10,000 10,000 5,000 5,000 5,257,376 4,699,840 265,949 1,414,671 3,019,220 0 0 0 848 848 (49,981 (12,637
		CONSERV	ATION/R	NP2151 - Centralized Services Legal Imaging - OTO RESOURCE DEV DIV 9 Adjusted Base NP2308 - State Special Revenue Funding Switch NP6101 - Fixed Cost Workers Comp Management Program Allocat NP8101 - Increasing 4% Vacancy Savings to 7%	General Fund State Special Fund Federal Fund General Fund General Fund State Special Fund State Special Fund General Fund General Fund State Special Fund	(9) (170) (52) 10,000 10,000 5,000 5,000 5,000 5,222,858 4,692,279 265,949 1,408,551 3,017,779 0 0 0 978 978 (49,758) (12,566) (37,192)	(9 (195 (61 10,000 10,000 5,000 5,000 5,057,376 4,699,840 265,949 1,414,671 3,019,220 0 0 0 848 848 (49,981 (12,637 (37,344
		CONSERV	ATION/R	NP2151 - Centralized Services Legal Imaging - OTO ESOURCE DEV DIV 9 Adjusted Base NP2308 - State Special Revenue Funding Switch NP6101 - Fixed Cost Workers Comp Management Program Allocat	General Fund Federal Fund General Fund General Fund State Special Fund General Fund State Special Fund General Fund State Special Fund General Fund	(9) (170) (52) 10,000 10,000 5,000 5,000 5,000 5,222,858 4,692,279 265,949 1,408,551 3,017,779 0 0 0 978 978 978 (49,758) (12,566) (37,192) 61,000	(9 (195 (61) 10,000 10,000 5,000 5,000 5,057,376 4,699,840 265,949 1,414,671 3,019,220 0 0 0 848 848 (49,981 (12,637 (37,344
		CONSERV	ATION/R	NP2151 - Centralized Services Legal Imaging - OTO RESOURCE DEV DIV 9 Adjusted Base NP2308 - State Special Revenue Funding Switch NP6101 - Fixed Cost Workers Comp Management Program Allocat NP8101 - Increasing 4% Vacancy Savings to 7%	General Fund State Special Fund Federal Fund General Fund General Fund State Special Fund General Fund General Fund State Special Fund General Fund Federal Fund Federal Fund Federal Fund	(9) (170) (52) 10,000 10,000 5,000 5,000 5,000 5,222,858 5,022,858 4,692,279 265,949 1,408,551 3,017,779 0 0 0 978 978 978 (49,758) (12,566) (37,192) 61,000 30,000	(9) (195) (61) 10,000 10,000 5,000 5,000 5,000 5,057,376 4,699,840 265,949 1,414,671 3,019,220 0 0 848 848 (49,981) (12,637 (37,344) 88,700 30,000
		CONSERV	ATION/R	NP2151 - Centralized Services Legal Imaging - OTO RESOURCE DEV DIV 9 Adjusted Base NP2308 - State Special Revenue Funding Switch NP6101 - Fixed Cost Workers Comp Management Program Allocat NP8101 - Increasing 4% Vacancy Savings to 7%	General Fund Federal Fund General Fund General Fund State Special Fund General Fund State Special Fund General Fund State Special Fund General Fund	(9) (170) (52) 10,000 10,000 5,000 5,000 5,000 5,222,858 4,692,279 265,949 1,408,551 3,017,779 0 0 0 978 978 978 (49,758) (12,566) (37,192) 61,000	(9 (195 (61) 10,000 5,000 5,000 5,000 5,057,376 4,699,840 265,949 1,414,671 3,019,220 0 0 848 848 (49,981 (12,637 (37,344 88,700 30,000 15,545
		CONSERV	ATION/R	NP2151 - Centralized Services Legal Imaging - OTO RESOURCE DEV DIV 9 Adjusted Base NP2308 - State Special Revenue Funding Switch NP6101 - Fixed Cost Workers Comp Management Program Allocat NP8101 - Increasing 4% Vacancy Savings to 7%	General Fund State Special Fund Federal Fund General Fund General Fund State Special Fund State Special Fund General Fund State Special Fund Federal Fund Federal Fund State Special Fund	(9) (170) (52) 10,000 10,000 5,000 5,000 5,000 5,022,858 4,692,279 265,949 1,408,551 3,017,779 0 0 0 978 978 (49,758) (12,566) (37,192) 61,000 30,000 8,340	(9 (195 (61) 10,000 5,000 5,000 5,000 5,057,376 4,699,840 265,949 1,414,671 3,019,220 0 0 848 848 (49,981 (12,637 (37,344 88,700 30,000 15,545
		CONSERV	ATION/R	NP2151 - Centralized Services Legal Imaging - OTO RESOURCE DEV DIV 9 Adjusted Base NP2308 - State Special Revenue Funding Switch NP6101 - Fixed Cost Workers Comp Management Program Allocat NP8101 - Increasing 4% Vacancy Savings to 7%	General Fund Federal Fund General Fund General Fund State Special Fund General Fund State Special Fund General Fund General Fund Federal Fund State Special Fund Federal Fund State Special Fund	(9) (170) (52) 10,000 10,000 5,000 5,000 5,000 5,022,858 4,692,279 265,949 1,408,551 3,017,779 0 0 0 978 978 (49,758) (12,566) (37,192) 61,000 30,000 8,340 22,660 9,000	(9 (195 (61 10,000 10,000 5,000 5,000 5,000 5,057,376 4,699,840 265,949 1,414,671 3,019,220 0 0 0 0 0 848 848 (49,981 (12,637 (37,344 88,700 30,000 15,545 43,155
		CONSERV	ATION/R	NP2151 - Centralized Services Legal Imaging - OTO RESOURCE DEV DIV 9 Adjusted Base NP2308 - State Special Revenue Funding Switch NP6101 - Fixed Cost Workers Comp Management Program Allocat NP8101 - Increasing 4% Vacancy Savings to 7% PL2301 - CARDD Operating Adjustment	General Fund State Special Fund Federal Fund General Fund General Fund State Special Fund State Special Fund General Fund State Special Fund Federal Fund Federal Fund State Special Fund	(9) (170) (52) 10,000 10,000 5,000 5,000 5,000 5,022,858 4,692,279 265,949 1,408,551 3,017,779 0 0 0 978 978 (49,758) (12,566) (37,192) 61,000 30,000 8,340 22,660	(9 (195 (61 10,000 10,000 5,000 5,000 5,000 5,057,376 4,699,840 265,949 1,414,671 3,019,220 0 0 0 0 848 848 (49,981 (12,637 (37,344 88,700 30,000 15,545 43,155
		CONSERV	ATION/R	NP2151 - Centralized Services Legal Imaging - OTO ESOURCE DEV DIV 9 Adjusted Base NP2308 - State Special Revenue Funding Switch NP6101 - Fixed Cost Workers Comp Management Program Allocat NP8101 - Increasing 4% Vacancy Savings to 7% PL2301 - CARDD Operating Adjustment PL2302 - Montana Grass Conservation Commission (MGCC)	General Fund Federal Fund General Fund General Fund State Special Fund General Fund State Special Fund General Fund General Fund Federal Fund State Special Fund Federal Fund State Special Fund	(9) (170) (52) 10,000 10,000 5,000 5,000 5,000 5,022,858 4,692,279 265,949 1,408,551 3,017,779 0 0 0 978 978 978 (49,758) (12,566) (37,192) 61,000 30,000 8,340 22,660 9,000	(9 (195 (61) 10,000 5,000 5,000 5,000 5,007,376 4,699,840 265,949 1,414,671 3,019,220 0 0 848 848 (49,981 (12,637 (37,344 88,700 30,000 15,545 43,155 9,000
		CONSERV	ATION/R	NP2151 - Centralized Services Legal Imaging - OTO RESOURCE DEV DIV 9 Adjusted Base NP2308 - State Special Revenue Funding Switch NP6101 - Fixed Cost Workers Comp Management Program Allocat NP8101 - Increasing 4% Vacancy Savings to 7% PL2301 - CARDD Operating Adjustment	General Fund Federal Fund General Fund General Fund State Special Fund State Special Fund General Fund State Special Fund General Fund State Special Fund State Special Fund State Special Fund Federal Fund State Special Fund State Special Fund State Special Fund	(9) (170) (52) 10,000 10,000 5,000 5,000 5,000 5,022,858 4,692,279 265,949 1,408,551 3,017,779 0 0 0 978 978 (49,758) (12,566) (37,192) 61,000 30,000 8,340 22,660 9,000 9,000 48,000	(9 (195 (61) 10,000 5,000 5,000 5,000 5,057,376 4,699,840 265,949 1,414,671 3,019,220 0 0 848 848 (49,981 (12,637 (37,344 88,700 30,000 15,545 43,155 9,000 9,000
		CONSERV	ATION/R	NP2151 - Centralized Services Legal Imaging - OTO ESOURCE DEV DIV 9 Adjusted Base NP2308 - State Special Revenue Funding Switch NP6101 - Fixed Cost Workers Comp Management Program Allocat NP8101 - Increasing 4% Vacancy Savings to 7% PL2301 - CARDD Operating Adjustment PL2302 - Montana Grass Conservation Commission (MGCC)	General Fund Federal Fund General Fund General Fund State Special Fund General Fund State Special Fund General Fund General Fund Federal Fund State Special Fund Federal Fund State Special Fund	(9) (170) (52) 10,000 10,000 5,000 5,000 5,000 5,022,858 4,692,279 265,949 1,408,551 3,017,779 0 0 0 978 978 978 (49,758) (12,566) (37,192) 61,000 30,000 8,340 22,660 9,000	(9) (195) (61) 10,000 10,000 5,000 5,000 5,000 5,057,376 4,699,840 265,949 1,414,671 3,019,220 0 0 848 848 (49,981) (12,637 (37,344) 88,700 30,000
		CONSERV	ATION/R	NP2151 - Centralized Services Legal Imaging - OTO ESOURCE DEV DIV 9 Adjusted Base NP2308 - State Special Revenue Funding Switch NP6101 - Fixed Cost Workers Comp Management Program Allocat NP8101 - Increasing 4% Vacancy Savings to 7% PL2301 - CARDD Operating Adjustment PL2302 - Montana Grass Conservation Commission (MGCC)	General Fund Federal Fund General Fund General Fund State Special Fund State Special Fund General Fund State Special Fund General Fund State Special Fund State Special Fund State Special Fund Federal Fund State Special Fund State Special Fund State Special Fund	(9) (170) (52) 10,000 10,000 5,000 5,000 5,000 5,022,858 4,692,279 265,949 1,408,551 3,017,779 0 0 0 978 978 (49,758) (12,566) (37,192) 61,000 30,000 8,340 22,660 9,000 9,000 48,000	10,000 5,000 5,000 5,000 5,257,376 4,699,840 265,949 1,414,671 3,019,220 0 0 848 848 (49,981] (12,637 (37,344] 88,700 30,000 15,545 43,155 9,000 9,000 48,000

Section	Agono	Drogram	OTO	HB 2 Detailed Agency Budgets DP Name	Fund Type	FY 2010	FY 2011
Section	Agency	Program	010	PL2305 - Regional Water Systems	rund Type	64,000	64,000
					State Special Fund	64,000	64,000
				PL7101 - Fuel Inflation Reduction		(2,641)	(3,031)
					Federal Fund	(185)	(213)
					General Fund State Special Fund	(688) (1,768)	(792) (2,026)
			ото			200,000	200,000
				PL2307 - Conservation District Grants - OTO	State Special Fund	200,000 200,000	200,000 200,000
					State Opecial Fund		
		FORESTR	Y/TRUS1 Ongoin	r LANDS DIV.		27,441,889 27,293,889	27,558,366 27,493,366
			Origoni	Adjusted Base		26,134,159	26,237,395
					Federal Fund	1,282,982	1,285,653
					General Fund State Special Fund	9,695,814 15,155,363	9,746,189 15,205,553
					Ctate Opeolar : and		
				NP3503 - Engine Crew Extension	General Fund	242,143 242,143	242,210 242,210
					General Fund		
				NP3504 - Aviation Crew Coverage Extension	General Fund	265,756	265,991
					General Fund	265,756	265,991
				NP6101 - Fixed Cost Workers Comp Management Program Allocat		12,035	10,437
					General Fund State Special Fund	6,903 5,132	5,986 4,451
				NP8101 - Increasing 4% Vacancy Savings to 7%	0	(525,970)	(527,875)
					General Fund State Special Fund	(202,921) (323,049)	(203,592) (324,283)
				PLOTO4 Francis Or continue A Produces	•		
				PL3501 - Forestry Operating Adjustment	Federal Fund	367,970	412,031 33,969
					General Fund	34,310 224,759	249,520
					State Special Fund	108,901	128,542
				PL3521 - Trust Land Management Operating Adjustment		24,482	27,401
					State Special Fund	24,482	27,401
				PL3523 - Forest Improvement Projects and Monitoring		200,000	200,000
				1 2323 - 1 orest improvement 1 rojects and monitoring	State Special Fund	200,000	200,000
				DI 2552 Booters Trust I and Magnet Contract Harvesting Boos		420.000	490,000
				PL3552 - Restore Trust Land Mngmt Contract Harvesting Base	State Special Fund	420,000 420,000	490,000
				PL3553 - Land Banking Base Restoration Private Funds - BIEN	State Special Fund	122,000 122,000	122,000 122,000
					otate opecial i unu		
				PL3554 - Land Exchange Base Restoration Private Funds	Ctata Canadal Frank	150,000	150,000
					State Special Fund	150,000	150,000
				PL7101 - Fuel Inflation Reduction		(118,686)	(136,224)
					Federal Fund General Fund	(8,442)	(9,662)
					State Special Fund	(61,550) (48,694)	(70,776) (55,786)
			OTO				
			ото	NP3522 - Trust Land Management Database Upgrade - OTO		148,000 65,000	65,000 65,000
					State Special Fund	65,000	65,000
				NP3524 - Forest Management Software Integration - OTO		83,000	0
					State Special Fund	83,000	0
		OIL & GAS	CONSE	ERVATION DIV.		2,158,728	2,174,062
			Ongoin			2,101,228	2,116,562
			-	Adjusted Base	Otata On a late	1,992,510	1,995,796
					State Special Fund	1,992,510	1,995,796
				NP2206 - Underground Injection Control (UIC) Funding Change		134,942	134,942
					Federal Fund	134,942	134,942
				NP6101 - Fixed Cost Workers Comp Management Program Allocat		858	744
					State Special Fund	858	744
				NP8101 - Increasing 4% Vacancy Savings to 7%		(39,012)	(39,085)
				January Carrings 19 170	State Special Fund	(39,012)	(39,085)
				PL2201 - Oil & Gas Operating Adjustment		18,246	31,414
				1 E2201 - On & Gas Operating Aujustinent	State Special Fund	18,246 18,246	31,414
j					-1	-,	- 1,

Section	Agency	Program	OTO	DP Name	Fund Type	FY 2010	FY 2011
OCCHOIL	Agency	riograni	010	PL7101 - Fuel Inflation Reduction	r unu rype	(6,316)	(7,249)
1					State Special Fund	(6,316)	(7,249)
1			ото			57,500	57,500
1				NP2204 - North American Prospect Exhibition-OTO		7,500	7,500
1					State Special Fund	7,500	7,500
1				PL2202 - Board of Oil & Gas Office Equipment-BIEN-OTO		50,000	50,000
					State Special Fund	50,000	50,000
		RESERVE	D WATE	R RIGHTS COMP COM		30,000	0
		REGERVE	Ongoir			30,000	0
				Adjusted Base		721,319	725,697
					General Fund	721,319	725,697
				PL2501 - Reserved Water Rights Compact Commission Sunset		(691,319)	(725,697)
					General Fund	(691,319)	(725,697)
		WATER RI	ESOURC	CES DIVISION		13,486,511	13,589,577
			Ongoir			13,179,011	13,282,077
				Adjusted Base	Federal Fund	12,918,005 119,912	12,954,403 119,936
					General Fund	8,107,196	8,126,577
					State Special Fund	4,690,897	4,707,890
				NP6101 - Fixed Cost Workers Comp Management Program Allocat		6,305	5,466
1					General Fund	6,305	5,466
				NID0404 Ingressing 49/ Vecanov Sovings to 70/		(205.000)	(206.220)
1				NP8101 - Increasing 4% Vacancy Savings to 7%	Federal Fund	(295,088) (2,732)	(296,220) (2,738)
1					General Fund	(193,400)	(194,003)
					State Special Fund	(98,956)	(99,479)
				PL2402 - Water Resources Operating Adjustment		167,107	243,429
				, ,	General Fund	47,110	94,220
					State Special Fund	119,997	149,209
				PL2403 - Community Assistance Program Federal		50,000	50,000
					Federal Fund	50,000	50,000
				PL2404 - Reserved Water Rights Implementation		505,797	498,290
				1 EE-10-1 Resolved Water Rights Impromentation	General Fund	505,797	498,290
				DLOUES Water Division A Processor		(474.004)	(474.004)
				PL2451 - Water Rights Adjustment	State Special Fund	(171,924) (171,924)	(171,924) (171,924)
					State Special Fullu	(171,924)	(171,924)
				PL7101 - Fuel Inflation Reduction		(1,191)	(1,367)
					Federal Fund General Fund	(7) (905)	(8) (1,038)
					State Special Fund	(279)	(321)
			0.70			207 500	207 500
			010	NP2401 - State Water Projects Rehabilitation-BIEN-OTO		307,500 307,500	307,500 307,500
1				•	State Special Fund	307,500	307,500
1	Fieh W:	dlife, and Pa	arke			71,403,071	71,585,104
	risii, Wil			& EDUCATION DIVISION		3,621,815	3,630,068
1			Ongoir	ng		3,621,815	3,630,068
1				Adjusted Base	Federal Fund	3,599,293 729,043	3,607,738 729,582
					State Special Fund	2,870,250	2,878,156
				N-14-1		(== 00=)	
1				NP8101 - Increasing 4% Vacancy Savings to 7%	Federal Fund	(57,265) (7,175)	(57,425) (7,194)
					State Special Fund	(50,090)	(50,231)
				DI 7404 Fuel Inflation Deduction		(040)	
1				PL7101 - Fuel Inflation Reduction	Federal Fund	(213) (43)	(245) (49)
1					State Special Fund	(170)	(196)
				DI 004 - Deputetion Description		50.000	E0 000
1				PL801 - Regulation Production	State Special Fund	50,000 50,000	50,000 50,000
					Otate Opeolar i una	30,000	30,000
1				PL802 - Restore Communication and Education Ops Budget	0	30,000	30,000
					State Special Fund	30,000	30,000
1		ENFORCE	MENT D	IVISION		9,391,206	9,432,208
1			Ongoir			9,391,206	9,432,208
				Adjusted Base	Federal Fund	9,239,619 353,064	9,281,569 352,717
1					State Special Fund	8,886,555	8,928,852
1					·		

gency Program OTO	HB 2 Detailed Agency Budgets DP Name	Fund Type	FY 2010	FY 2011
	NP8101 - Increasing 4% Vacancy Savings to 7%	Entrad Entrad	(43,263)	(43,448
		Federal Fund State Special Fund	(2,071) (41,192)	(2,074) (41,374)
	PL401 - Warden Overtime		200,000	200,000
		Federal Fund State Special Fund	4,000 196,000	4,000 196,000
	PL7101 - Fuel Inflation Reduction		(5,150)	(5,913)
		Federal Fund State Special Fund	(845) (4,305)	(965) (4,948)
FIELD SERVICES	DIVISION		10,834,559	10,911,334
Ongoi	ng Adjusted Base		10,834,559 9,937,329	10,911,334 9,955,006
	Aujusteu dase	Federal Fund	472,250	472,782
		State Special Fund	9,465,079	9,482,224
	NP8101 - Increasing 4% Vacancy Savings to 7%	Otata Occadal Food	(76,567)	(76,894)
		State Special Fund	(76,567)	(76,894)
	PL201 - Block Management	State Special Fund	850,000 850,000	850,000 850,000
	PLOCO Towns and Large	отано органия анта		
	PL202 - Taxes and Leases	Federal Fund	94,991 19,865	149,291 30,949
		State Special Fund	75,126	118,342
	PL203 - Game Damage Herders		23,000	23,000
		State Special Fund	23,000	23,000
	PL204 - Aircraft Rate Adjustment	State Special Fund	6,299 6,299	11,496 11,496
		State Special Fullu		
	PL7101 - Fuel Inflation Reduction	Federal Fund	(493) (10)	(565) (12)
		State Special Fund	(483)	(553)
FISHERIES DIVIS			13,598,933	13,649,226
Ongoi	ng Adjusted Base		13,598,933 13,674,178	13,649,226 13,718,730
		Federal Fund	8,363,282	8,390,124
		State Special Fund	5,310,896	5,328,606
	NP301 - Invasive Species Program	Federal Fund	165,763 94,485	165,807 94,510
		State Special Fund	71,278	71,297
	NP8101 - Increasing 4% Vacancy Savings to 7%		(259,619)	(260,359)
		Federal Fund State Special Fund	(166,502) (93,117)	(166,983) (93,376)
	PL302 - Private Lands Fishing Access		25,000	25,000
	1 2002 1 Wate Lands Holling Access	State Special Fund	25,000	25,000
	PL304 - Aircraft Rate Adjustment		10,897	19,888
	·	Federal Fund	5,231	9,546
		State Special Fund	5,666	10,342
	PL7101 - Fuel Inflation Reduction	Federal Fund	(17,286) (10,907)	(19,840) (12,520)
		State Special Fund	(6,379)	(7,320)
	ERVICES DIVISION		4,672,874	4,678,518
INFORMATION SE Ongoi			4,672,874 4,672,874 4,694,710	4,678,518 4,678,518 4,704,341
	ng	Federal Fund State Special Fund	4,672,874	4,678,518 4,704,341 132,088
	ng Adjusted Base	Federal Fund	4,672,874 4,694,710 131,130 4,563,580	4,678,518 4,704,341 132,088 4,572,253
	ng	Federal Fund State Special Fund Federal Fund	4,672,874 4,694,710 131,130 4,563,580 (75,530) (7,464)	4,678,518 4,704,341 132,088 4,572,253 (75,816) (7,506)
	Adjusted Base NP8101 - Increasing 4% Vacancy Savings to 7%	Federal Fund State Special Fund	4,672,874 4,694,710 131,130 4,563,580 (75,530) (7,464) (68,066)	4,678,518 4,704,341 132,088 4,572,253 (75,816) (7,506) (68,310)
	ng Adjusted Base	Federal Fund State Special Fund Federal Fund	4,672,874 4,694,710 131,130 4,563,580 (75,530) (7,464)	4,678,518 4,704,341 132,088 4,572,253 (75,816) (7,506)
	Adjusted Base NP8101 - Increasing 4% Vacancy Savings to 7% PL103 - Core Technology Replacement	Federal Fund State Special Fund Federal Fund State Special Fund	4,672,874 4,694,710 131,130 4,563,580 (75,530) (7,464) (68,066) 53,700 53,700	4,678,518 4,704,341 132,088 4,572,253 (75,816) (7,506) (68,310) 50,000
	Adjusted Base NP8101 - Increasing 4% Vacancy Savings to 7%	Federal Fund State Special Fund Federal Fund State Special Fund	4,672,874 4,694,710 131,130 4,563,580 (75,530) (7,464) (68,066) 53,700	4,678,518 4,704,341 132,088 4,572,253 (75,816) (7,506) (68,310) 50,000
	Adjusted Base NP8101 - Increasing 4% Vacancy Savings to 7% PL103 - Core Technology Replacement PL7101 - Fuel Inflation Reduction	Federal Fund State Special Fund State Special Fund State Special Fund	4,672,874 4,694,710 131,130 4,563,580 (75,530) (7,464) (68,066) 53,700 53,700 (6)	4,678,518 4,704,341 132,088 4,572,253 (75,816) (7,506) (68,310) 50,000 50,000

			nb 2 Detailed Agency Budgets			
Section	Agency	Program OTO	DP Name	Fund Type	FY 2010	FY 2011
1				Federal Fund	118,944	102,329
				State Special Fund	10,039,501	9,954,299
			NP6101 - Fixed Cost Workers Comp Management Program Allocat	Federal Fired	26,094	22,625
				Federal Fund	6,002	5,204
				State Special Fund	20,092	17,421
			NP8101 - Increasing 4% Vacancy Savings to 7%		(168,351)	(168,889)
				Federal Fund	(1,289)	(1,293)
				State Special Fund	(167,062)	(167,596)
			PL7101 - Fuel Inflation Reduction		(927)	(1,063)
				State Special Fund	(927)	(1,063)
			DI 002 Pastera Carreli & Bassus Bass		75 270	75 070
			PL902 - Restore Search & Rescue Base	State Special Fund	75,278	75,278
				State Special Fund	75,278	75,278
			PL903 - Commission Expense Adjustment		16,000	16,000
				State Special Fund	16,000	16,000
					-,	,,,,,,
			PL904 - Attorney General FTE		62,322	63,479
				State Special Fund	62,322	63,479
			PL905 - Energy Development Proposal	0: 4 0 1: =	100,000	100,000
				State Special Fund	100,000	100,000
			PI 906 - Area Office Pent Increases		25,000	25,000
1			PL906 - Area Office Rent Increases	State Special Fund	25,000	
				State Special Fund	25,000	25,000
		PARKS DIVISION			8,927,124	8,951,238
		Ongoir	na		8,927,124	8.951,238
1		<u> C.i.gon</u>	Adjusted Base		8,867,377	8,892,909
				Federal Fund	242,534	243,569
				State Special Fund	8,624,843	8,649,340
			NP8101 - Increasing 4% Vacancy Savings to 7%		(161,883)	(162,456)
				Federal Fund	(5,140)	(5,159)
				State Special Fund	(156,743)	(157,297)
			DI 601 Parks Maintenance and Operations Staff		00.005	00.000
			PL601 - Parks Maintenance and Operations Staff	State Crasic Food	99,925	99,968
				State Special Fund	99,925	99,968
			PL602 - FAS Management and Maintenance Staff		99,318	99,442
			1 2002 1 AO management and maintenance otan	State Special Fund	99,318	99,442
				State Special FullU	33,310	33,442
			PL604 - FAS Capital O&M from HB 5 to HB 2		175,000	175,000
				State Special Fund	175,000	175,000
				epensit wild	,000	5,000
			PL605 - Restore Parks Base Operations		44,230	44,230
				Federal Fund	29,000	29,000
				State Special Fund	15,230	15,230
			PLOSS Buston FAC Bus Co. 12			
			PL606 - Restore FAS Base Operations	Educate :	27,000	27,000
				Federal Fund	17,000	17,000
				State Special Fund	10,000	10,000
			PL607 - Parks Snowmobile Equipment - BIEN		(216,980)	(216,980)
			. 255. Tarko onovimosno Equipment - BIEM	State Special Fund	(216,980)	(216,980)
				Otato Opoliai i unu	(210,000)	(210,000)
			PL7101 - Fuel Inflation Reduction		(6,863)	(7,875)
				Federal Fund	(214)	(246)
				State Special Fund	(6,649)	(7,629)
		WILDLIFE DIVISIO			10,062,699	10,143,454
		Ongoir			10,062,699	10,143,454
			Adjusted Base	Fodoral Fired	9,767,971	9,800,257
				Federal Fund	4,662,659 5 105 312	4,678,422
				State Special Fund	5,105,312	5,121,835
			NP501 - State Wildlife Grants, Wildlife Bien		276,975	276,975
				Federal Fund	276,975	276,975
					2.0,070	2. 5,575
			NP8101 - Increasing 4% Vacancy Savings to 7%		(195,557)	(196,293)
				Federal Fund	(96,284)	(96,638)
				State Special Fund	(99,273)	(99,655)
			PL502 - Auction Accounts		91,000	91,000
				State Special Fund	91,000	91,000
			DI 500 Nomena Wildlife 5 or Port		05.000	05.00
			PL503 - Nongame Wildlife Funding	Otata Oriental E	25,000	25,000
				State Special Fund	25,000	25,000
I						

		HB 2 Detailed Agency Budgets			
Section	Agency Program OTO	DP Name PL504 - Migratory Bird Funding	Fund Type	FY 2010 40,000	FY 2011 40,000
			State Special Fund	40,000	40,000
		PL505 - Aircraft Rate Adjustment		60,151	109,776
			Federal Fund State Special Fund	29,474 30,677	53,790 55,986
		PL7101 - Fuel Inflation Reduction		(2,841)	(3,261)
			Federal Fund State Special Fund	(1,351) (1,490)	(1,550) (1,711)
D - Public	Safety and Justice			324,742,701	326,282,448
	Crime Control Division	M CURRORT CERVICE		9,119,524	8,995,975
	Ongo	M SUPPORT SERVICE		9,119,524 8,991,524	8,995,975 8,995,975
		Adjusted Base		8,509,780	8,512,332
			Federal Fund	6,053,648	6,053,623
			General Fund State Special Fund	2,389,051 67,081	2,391,629 67,080
		NP6101 - Fixed Cost Workers Comp Management Program Allocat		600	521
			Federal Fund	156	135
			General Fund	444	386
		PL101 - Board & Council Member Stipends		6,700	6,700
			Federal Fund General Fund	1,742 4,958	1,742 4,958
			General Fund		
		PL102 - Administrative Support Position	Federal Fund	18,117 18,117	18,121 18,121
			i odorar i dilu		
		PL103 - Detention Data Information System	General Fund	15,000 15,000	15,000 15,000
			Ocheral Fund		
		PL104 - Consolidate Agency Operating Costs	General Fund	0 0	0 0
			General i unu	O .	
		PL105 - Forensic Crime Lab Improvements	Federal Fund	14,000	14,000
			rederal rund	14,000	14,000
		PL106 - STOP Violence Against Women Grant	Federal Fund	10,000 10,000	10,000 10,000
			r cacrair and		
		PL107 - Criminal History Record Improvement Grant	Federal Fund	191,000 191,000	191,000 191,000
			. odorar i dila		
		PL108 - Domestic Violence Intervention Grant	State Special Fund	96,697 96,697	96,677 96,677
			otato oposiai i ana		
		PL109 - Juvenile Detention Center Reporting	General Fund	8,000 8,000	8,000 8,000
			Conorai i ana		,
		PL110 - Office Rent Increase	Federal Fund	121,630 35,273	123,624 35,851
			General Fund	85,141	86,537
			State Special Fund	1,216	1,236
	ото	ND444 NIDDO W.I. O. J. F. J.		128,000	C
		NP111 - NIBRS Web Stats Enhancement (Bien/OTO)	Federal Fund	128,000 64,000	0
			General Fund	64,000	Ö
	Department of Corrections			183,854,914	186,850,131
	ADMIN & FINANC			17,593,134 17,088,134	1 7,011,107 16,956,107
	Ongo	ong Adjusted Base		16,032,386	15,898,869
			General Fund	15,594,008	15,463,625
			Proprietary State Special Fund	84,598 353,780	81,632 353,612
		NDC404 Fixed Cost Workers Comm Management			
		NP6101 - Fixed Cost Workers Comp Management	General Fund	41,835 39,159	36,273 33,953
			Proprietary State Special Fund	2,389 287	2,071 249
		NP8101 - Increasing 4% Vacancy Savings to 7%	-,		(214,728
		THE OTOT ? INCIDENTING 4/0 VACCINCY SAVINGS to 1 /0	General Fund	(214,107) (205,973)	(206,582
			State Special Fund	(8,134)	(8,146
		PL101 - Powell County Contract Increase		7,433	7,433
1			General Fund	7,433	7,433

Costion Agency Drogram OTO				
Section Agency Program OTO	DP Name	Fund Type	FY 2010	FY 2011
	PL601 - Outside Medical Additional Authority	Conord Ford	649,138	651,511
		General Fund	649,138	651,511
	PL602 - Software Maintenance		67,439	67,917
		General Fund	67,439	67,917
	PL702 - Training Manuals		2,500	2,500
	•	State Special Fund	2,500	2,500
	DI 702 Forly Poturn to Work		20,000	20,000
	PL703 - Early Return to Work	State Special Fund	20,000 20,000	20,000 20,000
		5 5p 5		
	PL7101 - Fuel Inflation Reduction	Canada Fund	(484)	(556)
		General Fund	(484)	(556)
	PL802 - Board Member Per Diem		40,425	40,425
		General Fund	40,425	40,425
	PL806 - Annualization for BOPP Office Space		48,785	49,866
	• ***	General Fund	48,785	49,866
	DI 004 Annualization for Control Office Dant		202 704	200 507
	PL901 - Annualization for Central Office Rent	General Fund	392,784 392,784	396,597 396,597
		SSidi i dild		
ото	NDC01 DDEA Supplies (Pica/OTO)		505,000	55,000
	NP601 - PREA Supplies - (Bien/OTO)	General Fund	15,000 15,000	0 0
		SSidi i dild	10,000	
	NP604 - Research Electronic Records - OTO	015	10,000	0
		General Fund	10,000	0
	NP802 - BOPP Portable Equip/Computers - OTO		25,000	0
		General Fund	25,000	0
	NP902 - Collections Unit System - OTO		455,000	55,000
		State Special Fund	455,000	55,000
	UTV CORRECTIONS	,		
ADULT COMMUN Ongo	ITY CORRECTIONS		63,556,737 63,446,737	67,979,400 67,979,400
Oligo	Adjusted Base		54,525,692	54,606,486
		General Fund	53,998,469	54,079,263
			======	
		State Special Fund	527,223	527,223
	NP208 - Annualize Mental Health Meds and Services	State Special Fund	527,223 183,399	
	NP208 - Annualize Mental Health Meds and Services	State Special Fund General Fund		527,223
		•	183,399 183,399	527,223 183,399 183,399
	NP208 - Annualize Mental Health Meds and Services NP8101 - Increasing 4% Vacancy Savings to 7%	•	183,399	527,223 183,399
	NP8101 - Increasing 4% Vacancy Savings to 7%	General Fund	183,399 183,399 (464,542) (464,542)	527,223 183,399 183,399 (466,602) (466,602)
		General Fund General Fund	183,399 183,399 (464,542) (464,542) 710,862	527,223 183,399 183,399 (466,602) (466,602) 970,331
	NP8101 - Increasing 4% Vacancy Savings to 7%	General Fund	183,399 183,399 (464,542) (464,542)	527,223 183,399 183,399 (466,602) (466,602)
	NP8101 - Increasing 4% Vacancy Savings to 7%	General Fund General Fund General Fund	183,399 183,399 (464,542) (464,542) 710,862 710,862 854,038	527,223 183,399 183,399 (466,602) (466,602) 970,331 970,331 854,038
	NP8101 - Increasing 4% Vacancy Savings to 7% PL201 - Probation and Parole Population Growth	General Fund General Fund	183,399 183,399 (464,542) (464,542) 710,862 710,862	527,223 183,399 183,399 (466,602) (466,602) 970,331 970,331
	NP8101 - Increasing 4% Vacancy Savings to 7% PL201 - Probation and Parole Population Growth	General Fund General Fund General Fund	183,399 183,399 (464,542) (464,542) 710,862 710,862 854,038	527,223 183,399 183,399 (466,602) (466,602) 970,331 970,331 854,038
	NP8101 - Increasing 4% Vacancy Savings to 7% PL201 - Probation and Parole Population Growth PL203 - Annualize Treatment Beds	General Fund General Fund General Fund	183,399 183,399 (464,542) (464,542) 710,862 710,862 854,038 854,038	527,223 183,399 183,399 (466,602) (466,602) 970,331 970,331 854,038
	NP8101 - Increasing 4% Vacancy Savings to 7% PL201 - Probation and Parole Population Growth PL203 - Annualize Treatment Beds PL204 - Annualize Prerelease Beds	General Fund General Fund General Fund General Fund	183,399 183,399 (464,542) (464,542) 710,862 710,862 854,038 854,038 2,085,995 2,085,995	527,223 183,399 183,399 (466,602) (466,602) 970,331 970,331 854,038 854,038 2,085,995 2,085,995
	NP8101 - Increasing 4% Vacancy Savings to 7% PL201 - Probation and Parole Population Growth PL203 - Annualize Treatment Beds	General Fund General Fund General Fund General Fund	183,399 183,399 (464,542) (464,542) 710,862 710,862 854,038 854,038 2,085,995 2,085,995 2,472,875	527,223 183,399 183,399 (466,602) (466,602) 970,331 970,331 854,038 854,038 2,085,995 2,085,995 2,472,875
	NP8101 - Increasing 4% Vacancy Savings to 7% PL201 - Probation and Parole Population Growth PL203 - Annualize Treatment Beds PL204 - Annualize Prerelease Beds PL205 - Annualize Sex Offender Facility	General Fund General Fund General Fund General Fund	183,399 183,399 (464,542) (464,542) 710,862 710,862 854,038 854,038 2,085,995 2,085,995 2,472,875 2,472,875	527,223 183,399 183,399 (466,602) (466,602) 970,331 970,331 854,038 854,038 2,085,995 2,085,995 2,472,875
	NP8101 - Increasing 4% Vacancy Savings to 7% PL201 - Probation and Parole Population Growth PL203 - Annualize Treatment Beds PL204 - Annualize Prerelease Beds	General Fund General Fund General Fund General Fund General Fund General Fund	183,399 183,399 (464,542) (464,542) 710,862 710,862 854,038 854,038 2,085,995 2,085,995 2,472,875 2,472,875 1,226,984	527,223 183,399 183,399 (466,602) (466,602) 970,331 970,331 854,038 854,038 2,085,995 2,085,995 2,472,875 1,226,984
	NP8101 - Increasing 4% Vacancy Savings to 7% PL201 - Probation and Parole Population Growth PL203 - Annualize Treatment Beds PL204 - Annualize Prerelease Beds PL205 - Annualize Sex Offender Facility	General Fund General Fund General Fund General Fund	183,399 183,399 (464,542) (464,542) 710,862 710,862 854,038 854,038 2,085,995 2,085,995 2,472,875 2,472,875	527,223 183,399 183,399 (466,602) (466,602) 970,331 970,331 854,038 854,038 2,085,995 2,085,995 2,472,875
	NP8101 - Increasing 4% Vacancy Savings to 7% PL201 - Probation and Parole Population Growth PL203 - Annualize Treatment Beds PL204 - Annualize Prerelease Beds PL205 - Annualize Sex Offender Facility	General Fund General Fund General Fund General Fund General Fund General Fund	183,399 183,399 (464,542) (464,542) 710,862 710,862 854,038 854,038 2,085,995 2,085,995 2,472,875 2,472,875 1,226,984 1,226,984 0	527,223 183,399 183,399 (466,602) (466,602) 970,331 970,331 854,038 854,038 2,085,995 2,085,995 2,472,875 1,226,984
	NP8101 - Increasing 4% Vacancy Savings to 7% PL201 - Probation and Parole Population Growth PL203 - Annualize Treatment Beds PL204 - Annualize Prerelease Beds PL205 - Annualize Sex Offender Facility PL206 - Annualize Northwest Prerelease	General Fund General Fund General Fund General Fund General Fund General Fund	183,399 183,399 (464,542) (464,542) (464,542) 710,862 710,862 854,038 854,038 2,085,995 2,085,995 2,472,875 1,226,984 1,226,984	527,223 183,399 183,399 (466,602) (466,602) 970,331 970,331 854,038 854,038 2,085,995 2,472,875 2,472,875 1,226,984
	NP8101 - Increasing 4% Vacancy Savings to 7% PL201 - Probation and Parole Population Growth PL203 - Annualize Treatment Beds PL204 - Annualize Prerelease Beds PL205 - Annualize Sex Offender Facility PL206 - Annualize Northwest Prerelease PL207 - Annualize Additional Prerelease Beds	General Fund General Fund General Fund General Fund General Fund General Fund	183,399 183,399 183,399 (464,542) (464,542) 710,862 710,862 854,038 854,038 2,085,995 2,085,995 2,472,875 2,472,875 1,226,984 1,226,984 0	527,223 183,399 183,399 (466,602) (466,602) 970,331 970,331 854,038 854,038 2,085,995 2,085,995 2,472,875 1,226,984 1,226,984 489,100 489,100
	NP8101 - Increasing 4% Vacancy Savings to 7% PL201 - Probation and Parole Population Growth PL203 - Annualize Treatment Beds PL204 - Annualize Prerelease Beds PL205 - Annualize Sex Offender Facility PL206 - Annualize Northwest Prerelease	General Fund General Fund General Fund General Fund General Fund General Fund	183,399 183,399 (464,542) (464,542) 710,862 710,862 854,038 854,038 2,085,995 2,085,995 2,472,875 2,472,875 1,226,984 1,226,984 0	527,223 183,399 183,399 (466,602) (466,602) 970,331 970,331 854,038 854,038 2,085,995 2,085,995 2,472,875 2,472,875 1,226,984 1,226,984 489,100
	NP8101 - Increasing 4% Vacancy Savings to 7% PL201 - Probation and Parole Population Growth PL203 - Annualize Treatment Beds PL204 - Annualize Prerelease Beds PL205 - Annualize Sex Offender Facility PL206 - Annualize Northwest Prerelease PL207 - Annualize Additional Prerelease Beds	General Fund	183,399 183,399 183,399 (464,542) (464,542) 710,862 710,862 854,038 854,038 2,085,995 2,085,995 2,472,875 2,472,875 1,226,984 1,226,984 0 0 34,008 34,008	527,223 183,399 183,399 (466,602) (466,602) 970,331 970,331 854,038 854,038 2,085,995 2,472,875 2,472,875 1,226,984 1,226,984 489,100 489,100 34,008
	NP8101 - Increasing 4% Vacancy Savings to 7% PL201 - Probation and Parole Population Growth PL203 - Annualize Treatment Beds PL204 - Annualize Prerelease Beds PL205 - Annualize Sex Offender Facility PL206 - Annualize Northwest Prerelease PL207 - Annualize Additional Prerelease Beds	General Fund	183,399 183,399 183,399 (464,542) (464,542) 710,862 710,862 854,038 854,038 2,085,995 2,085,995 2,472,875 2,472,875 1,226,984 1,226,984 0 0 34,008 34,008 34,008 35,573	527,223 183,399 183,399 (466,602) (466,602) 970,331 970,331 854,038 854,038 2,085,995 2,472,875 2,472,875 1,226,984 1,226,984 489,100 489,100 34,008 34,008 38,807
	NP8101 - Increasing 4% Vacancy Savings to 7% PL201 - Probation and Parole Population Growth PL203 - Annualize Treatment Beds PL204 - Annualize Prerelease Beds PL205 - Annualize Sex Offender Facility PL206 - Annualize Northwest Prerelease PL207 - Annualize Additional Prerelease Beds	General Fund	183,399 183,399 183,399 (464,542) (464,542) 710,862 710,862 854,038 854,038 2,085,995 2,085,995 2,472,875 2,472,875 1,226,984 1,226,984 0 0 34,008 34,008	527,223 183,399 183,399 (466,602) (466,602) 970,331 970,331 854,038 854,038 2,085,995 2,472,875 2,472,875 1,226,984 1,226,984 489,100 489,100 34,008
	NP8101 - Increasing 4% Vacancy Savings to 7% PL201 - Probation and Parole Population Growth PL203 - Annualize Treatment Beds PL204 - Annualize Prerelease Beds PL205 - Annualize Sex Offender Facility PL206 - Annualize Northwest Prerelease PL207 - Annualize Additional Prerelease Beds	General Fund State Special Fund	183,399 183,399 183,399 (464,542) (464,542) (710,862 710,862 854,038 854,038 2,085,995 2,085,995 2,472,875 2,472,875 1,226,984 1,226,984 0 0 34,008 34,008 35,573 35,573 150,000	527,223 183,399 183,399 (466,602) (466,602) 970,331 970,331 854,038 854,038 2,085,995 2,085,995 2,472,875 1,226,984 1,226,984 489,100 489,100 34,008 34,008 38,807 38,807
	NP8101 - Increasing 4% Vacancy Savings to 7% PL201 - Probation and Parole Population Growth PL203 - Annualize Treatment Beds PL204 - Annualize Prerelease Beds PL205 - Annualize Sex Offender Facility PL206 - Annualize Northwest Prerelease PL207 - Annualize Additional Prerelease Beds PL210 - TSCTC Overtime PL211 - Spending Authority for GPS Monitoring	General Fund	183,399 183,399 183,399 (464,542) (464,542) 710,862 710,862 854,038 854,038 2,085,995 2,085,995 2,472,875 2,472,875 1,226,984 1,226,984 0 0 34,008 34,008 35,573 35,573	527,223 183,399 183,399 (466,602) (466,602) 970,331 970,331 854,038 854,038 2,085,995 2,085,995 2,472,875 1,226,984 1,226,984 1,226,984 489,100 489,100 34,008 34,008 38,807 38,807
	NP8101 - Increasing 4% Vacancy Savings to 7% PL201 - Probation and Parole Population Growth PL203 - Annualize Treatment Beds PL204 - Annualize Prerelease Beds PL205 - Annualize Sex Offender Facility PL206 - Annualize Northwest Prerelease PL207 - Annualize Additional Prerelease Beds PL210 - TSCTC Overtime PL211 - Spending Authority for GPS Monitoring	General Fund State Special Fund	183,399 183,399 183,399 (464,542) (464,542) (710,862 710,862 854,038 854,038 2,085,995 2,085,995 2,472,875 2,472,875 1,226,984 1,226,984 0 0 34,008 34,008 35,573 35,573 150,000	527,223 183,399 183,399 (466,602) (466,602) 970,331 970,331 854,038 854,038 2,085,995 2,085,995 2,472,875 1,226,984 1,226,984 489,100 489,100 34,008 34,008 38,807 38,807
	NP8101 - Increasing 4% Vacancy Savings to 7% PL201 - Probation and Parole Population Growth PL203 - Annualize Treatment Beds PL204 - Annualize Prerelease Beds PL205 - Annualize Sex Offender Facility PL206 - Annualize Northwest Prerelease PL207 - Annualize Additional Prerelease Beds PL210 - TSCTC Overtime PL211 - Spending Authority for GPS Monitoring PL212 - Spending Authority for Supervision Fees	General Fund State Special Fund	183,399 183,399 183,399 (464,542) (464,542) (710,862 710,862 854,038 854,038 2,085,995 2,085,995 2,472,875 2,472,875 1,226,984 1,226,984 0 0 34,008 34,008 35,573 35,573 150,000	527,223 183,399 183,399 (466,602) (466,602) (466,602) 970,331 970,331 854,038 854,038 2,085,995 2,472,875 2,472,875 1,226,984 489,100 489,100 34,008 34,008 38,807 38,807 150,000
	PL201 - Probation and Parole Population Growth PL203 - Annualize Treatment Beds PL204 - Annualize Prerelease Beds PL205 - Annualize Sex Offender Facility PL206 - Annualize Northwest Prerelease PL207 - Annualize Additional Prerelease Beds PL210 - TSCTC Overtime PL211 - Spending Authority for GPS Monitoring PL212 - Spending Authority for Supervision Fees	General Fund State Special Fund	183,399 183,399 183,399 (464,542) (464,542) 710,862 710,862 854,038 854,038 2,085,995 2,085,995 2,472,875 2,472,875 1,226,984 1,226,984 0 0 34,008 35,573 35,573 150,000 150,000	527,223 183,399 183,399 (466,602) (466,602) 970,331 970,331 854,038 854,038 2,085,995 2,085,995 2,472,875 1,226,984 489,100 489,100 34,008 34,008 38,807 150,000 150,000 963,600 963,600
	NP8101 - Increasing 4% Vacancy Savings to 7% PL201 - Probation and Parole Population Growth PL203 - Annualize Treatment Beds PL204 - Annualize Prerelease Beds PL205 - Annualize Sex Offender Facility PL206 - Annualize Northwest Prerelease PL207 - Annualize Additional Prerelease Beds PL210 - TSCTC Overtime PL211 - Spending Authority for GPS Monitoring PL212 - Spending Authority for Supervision Fees	General Fund State Special Fund	183,399 183,399 183,399 (464,542) (464,542) 710,862 710,862 854,038 854,038 2,085,995 2,085,995 2,472,875 2,472,875 1,226,984 1,226,984 0 0 34,008 34,008 35,573 35,573 150,000 150,000	527,223 183,399 183,399 (466,602) (466,602) (466,602) 970,331 970,331 854,038 854,038 2,085,995 2,472,875 2,472,875 1,226,984 489,100 489,100 34,008 34,008 38,807 38,807 150,000 150,000

				HB 2 Detailed Agency Budgets			
Section	Agency	Program	ОТО	DP Name PL216 - Additional START Beds	Fund Type	FY 2010 1,361,450	FY 2011 1,361,450
					General Fund	1,361,450	1,361,450
				PL218 - Additional Connections Corrections Beds	0 15 1	0	1,569,500
					General Fund	0	1,569,500
				PL220 - Annualize MASC	General Fund	273,340 273,340	273,340 273,340
					Contrain and		
				PL7101 - Fuel Inflation Reduction	General Fund	(2,937) (2,937)	(3,371) (3,371)
			ото			110,000	0
			010	NP209 - Watch East Repairs - (Bien/OTO)		110,000	0
					General Fund	110,000	0
		MONT CO		ONAL ENTERPRISES		7,694,332	4,734,212
			Ongoi	ng Adjusted Base		4,707,733 3,835,848	4,706,503 3,839,006
					Federal Fund	88,385	88,385
					General Fund Proprietary	2,016,371 417,765	2,019,529 417,765
					State Special Fund	1,313,327	1,313,327
				NP409 - Produce Farming Program - HB 2		98,442	94,282
					General Fund	98,442	94,282
				NP8101 - Increasing 4% Vacancy Savings to 7%	0	(31,020)	(31,094)
					General Fund Proprietary	(23,078) (7,942)	(23,129) (7,965)
				PL404 - Overtime and Inmate Payroll - HB 2		155,500	155,500
				. 2.0. Oronano ana minato i ayron - no 2	General Fund	69,000	69,000
					Proprietary State Special Fund	56,000 30,500	56,000 30,500
				DI 400 Added Authority Conteen CCD Vee Ed ICE UD 2			
				PL406 - Added Authority-Canteen-SSR, Voc Ed-ISF - HB 2	Proprietary	650,000 100,000	650,000 100,000
					State Special Fund	550,000	550,000
				PL7101 - Fuel Inflation Reduction		(1,037)	(1,191)
					Federal Fund General Fund	(69) (640)	(80) (736)
					Proprietary	(328)	(375)
			ото			2,986,599	27,709
				NP406 - Canteen - OTO	State Special Fund	28,000 28,000	0 0
				ND400 Produce Ferming Program IID 0			
				NP409 - Produce Farming Program - HB 2	General Fund	100,000 100,000	0 0
				PL402 - License Plate Renewal - HB 2 - OTO		2,858,599	27,709
				1 L402 - License Flate Kellewai - Hb 2 - 010	General Fund	2,858,599	27,709
		SECURE (CUSTOD	DY FACILITIES		75,269,935	77,488,037
			Ongoi	ng		75,079,935	77,488,037
				Adjusted Base	Federal Fund	66,040,211 38,808	66,208,297 38,808
					General Fund	65,901,403 100,000	66,069,489
					State Special Fund		100,000
				NP313 - Contract Beds Per Diem Increase	General Fund	199,219 199,219	398,438 398,438
				NIDO404 Juneausium 40/ Versus October 5			
				NP8101 - Increasing 4% Vacancy Savings to 7%	General Fund	(60,320) (60,320)	(60,481) (60,481)
				PL303 - Mental Health Contract Conversion			93,546
				r 2005 - Mental Fleatiti Contract Conversion	General Fund	98,533 98,533	93,546
				PL306 - MSP - Overtime Zero Based		1,771,993	1,771,993
					General Fund	1,771,993	1,771,993
				PL308 - MSP Inmate Pay Zero Based		302,400	302,400
				•	General Fund	202,400	202,400
					State Special Fund	100,000	100,000
				PL309 - MSP - Fines and Fees - Added Spending Authority	State Special Fund	20,000 20,000	20,000 20,000
					State Special Fulld		
				PL311 - Contract Beds - Annualization		4,115,370	5,328,630

				nb 2 Detailed Agency Budgets			
Section	Agency	Program	ОТО	DP Name	Fund Type General Fund	FY 2010	FY 2011
					General Fund	4,115,370	5,328,630
				PL312 - Contract Beds - Population Growth	General Fund	0 0	838,255 838,255
				Pl 244 Wed Down Europeian			
				PL314 - Work Dorm Expansion	General Fund	2,323,988 2,323,988	2,325,695 2,325,695
				PL316 - MWP Overtime - Zero Based		270,688	270,688
				PLS10 - IMWP OVERtillie - Zelo Baseu	General Fund	270,688	270,688
				PL317 - MWP Inmate Pay - Zero Based		47,090	47,090
				, , , , , , , , , , , , , , , , , , , ,	General Fund	47,090	47,090
				PL7101 - Fuel Inflation Reduction		(49,237)	(56,514)
					General Fund	(49,237)	(56,514)
			ото			190,000	0
				NP304 - MSP Equipment - OTO	General Fund	50,000 50,000	0 0
					General Fund		
				NP305 - MSP Video Equipment - (Bien/OTO)	General Fund	65,000 65,000	0 0
					Contrain		
				NP318 - MWP Maintenance and Supplies - (Bien/OTO)	General Fund	75,000 75,000	0 0
		VOUE:: 5=	D.46==		Constant and		
1		YOUTH SE	RVICES Ongoin	α		19,740,776 19,590,776	19,637,375 19,637,375
			Ongom	Adjusted Base		19,484,156	19,531,423
					Federal Fund General Fund	6,955 18,630,836	6,955 18,678,103
					State Special Fund	846,365	846,365
				NP501 - Juvenile Re-Entry		811,234	811,361
					General Fund	811,234	811,361
				NP5101 - JDIP Fund Reduction		(1,000,000)	(1,000,000)
					General Fund	(1,000,000)	(1,000,000)
				NP8101 - Increasing 4% Vacancy Savings to 7%		(66,426)	(66,694)
				, ,	General Fund	(66,426)	(66,694)
				PL502 - Youth Services Division Overtime - Zero Based		326,835	326,835
					General Fund	326,835	326,835
				PL503 - Youth Services Division Inmate Pay - Zero Based		38,554	38,554
					General Fund	38,554	38,554
				PL7101 - Fuel Inflation Reduction		(3,577)	(4,104)
					General Fund	(3,577)	(4,104)
			ото			150,000	0
				NP506 - Riverside Repairs - (Bien/OTO)	General Fund	150,000 150,000	0 0
					General Fund		
	Departme	ent of Justic		ES DIVISION		70,334,738 1,265,085	69,515,722 1,196,513
1			Ongoin	g		1,265,085	1,196,513
				Adjusted Base	General Fund	1,296,499 516,900	1,228,109 487,932
1					Proprietary	72,307	72,506
					State Special Fund	707,292	667,671
				NP6101 - Fixed Cost Workers Comp Management Program Allocat	Conord Ford	557	482
					General Fund Proprietary	233 6	201 6
					State Special Fund	318	275
				NP8101 - Increasing 4% Vacancy Savings to 7%		(31,971)	(32,078)
					General Fund Proprietary	(13,347)	(13,391) (370)
					State Special Fund	(368) (18,256)	(370)
		DIV. OF CE	RIMINAI	INVESTIGATIONS		10,432,297	9,955,597
		2 0. 0.	Ongoin	g		9,912,297	9,935,597
1				Adjusted Base	Federal Fund	9,662,919 1,133,377	9,689,231 1,134,581
					General Fund	5,115,078	5,133,387
					State Special Fund	3,414,464	3,421,263
				NP6101 - Fixed Cost Workers Comp Management Program Alloc		3,177	2,755
					-		

Section Agend	y Program	ото	DP Name	Fund Type	FY 2010	FY 2011
				Federal Fund	331	287
				General Fund State Special Fund	1,920 926	1,664 804
			NP8101 - Increasing 4% Vacancy Savings to 7%		(161,051)	(161,634
				Federal Fund	(8,833)	(8,838
				General Fund	(108,159)	(108,608
				State Special Fund	(44,059)	(44,188
			PL1802 - SVOR Program - FTE for Program	General Fund	56,001 56,001	53,323 53,323
			PL1806 - DCI - Base Adjustments		171,076	188,584
			- 1000 Po. Daoo / Najaonino inc	General Fund	118,152	134,400
				State Special Fund	52,924	54,184
			PL1807 - MLEA - Base Adjustments	State Special Fund	40,000 40,000	50,000 50,000
			DI 4009 MI EA Passado Managament Assistant	State Special Fullu		
			PL1808 - MLEA - Records Management Assistant	State Special Fund	65,286 65,286	42,573 42,573
			PL1811 - Child Sexual Abuse Program - FTE request		42,429	39,619
				General Fund	42,429	39,619
			PL1812 - Medicaid Fraud Control Unit - Base Adjustment	Federal Fund	49,213	51,983
				Federal Fund General Fund	36,910 12,303	38,987 12,996
			PI 1813 - SW Drug Task Force Rept Rutte Office	Ochorai i unu	12,303	10,869
			PL1813 - SW Drug Task Force Rent Butte Office	Federal Fund	10,869	10,869 10,869
			PL7101 - Fuel Inflation Reduction		(27,622)	(31,706
				Federal Fund	(2,756)	(3,158
				General Fund State Special Fund	(16,361) (8,505)	(18,788 (9,760
	<u>.</u>	ото			520,000	20,000
	-		NP1814 - Continue Meth Watch Program - Rest/Bein/OTO	Committee !	500,000	0
				General Fund	500,000	0
			PL1809 - Computer Crime Unit Equip Replacement - OTO	General Fund	20,000 20,000	20,000 20,000
	FORENSIC	SCIENC	CE DIVISION		3,731,832	3,764,278
		Ongoin			3,684,332	3,700,278
			Adjusted Base		3,952,929	3,969,595
				General Fund State Special Fund	3,650,191 302,738	3,666,945 302,650
			NP6101 - Fixed Cost Workers Comp Mgmt Program Allocation		1,207	1,046
				General Fund	1,207	1,046
			NP8101 - Increasing 4% Vacancy Savings to 7%	General Fund	(81,809)	(82,313
			PI 2001 Page Veer Adjustments for Pullding Maintenance	General Fullu	(81,809)	(82,313
			PL3201 - Base Year Adjustments for Building Maintenance	General Fund	95,445 95,445	95,445 95,445
			PL3202 - Remove Rent Expenditures on Building		(283,073)	(283,073
				General Fund	(283,073)	(283,073
			PL7101 - Fuel Inflation Reduction		(367)	(422
				General Fund State Special Fund	(339) (28)	(390 (32
		ото		State Special Fund	47,500	64,000
	_	J.U	PL3203 - Crime Lab Request for Equipment (Bien) - OTO	015	47,500	64,000
				General Fund	47,500	64,000
		CONTR Ongoin	ROL DIVISION		3,966,458 3,916,458	3,970,142 3,920,142
	=	J	Adjusted Base		3,883,364	3,889,727
				Proprietary State Special Fund	1,048,844 2,834,520	1,050,578 2,839,149
			NP6101 - Fixed Cost Workers Comp Management Program Alloc.	openial i una	1,598	1,385
			1. 010. Tived 00st fronters comp management riogram Anot.	Proprietary	431	374
				State Special Fund	1,167	1,011
			NP704 - Recycling Video Gambling Machines	State Special Fund	5,000 5,000	5,00 0 5,000

Section		HB 2 Detailed Agency Budgets			
	Agency Program OTO	DP Name	Fund Type	FY 2010	FY 2011
		NP8101 - Increasing 4% Vacancy Savings to 7%		(92,145)	(92,318)
		14 0 10 1 mid-basing 47% vasarioy savings to 17%	Proprietary	(27,643)	(27,695)
			State Special Fund	(64,502)	(64,623)
		PL701 - GCD Base Operating Expense Adjustments		55,500	56,900
		, , , , , , , , , , , , , , , , , , , ,	Proprietary	19,000	19,400
			State Special Fund	36,500	37,500
		PL703 - New Machine Tester FTE		71,433	68,966
			Proprietary	20,716	20,000
			State Special Fund	50,717	48,966
		PL7101 - Fuel Inflation Reduction		(8,292)	(9,518)
			Proprietary	(2,240)	(2,571)
			State Special Fund	(6,052)	(6,947)
	ото			50,000	50,000
		PL702 - Cont. OTO Approp - Gambling Database - (Bien/OTO)	State Special Fund	50,000 50,000	50,000 50,000
			State Special Fullu	50,000	50,000
	HIGHWAY PATRO			23,980,012	24,051,610
	Ongoi	ing Adjusted Base		23,980,012 23,866,219	24,051,610 23,972,211
			General Fund	198,213	199,439
			State Special Fund	23,668,006	23,772,772
		NP6101 - Fixed Cost Workers Comp Mgmt Program Allocation		8,704	7,547
		The second secon	State Special Fund	8,704	7,547
		DI 4204 Everytive Protection Overtime		90,000	90,000
		PL1304 - Executive Protection Overtime	General Fund	80,000 80,000	80,000 80,000
			Jonata Tuna		
		PL1308 - Increase in base budget for rent.	01-1- 0	250,000	250,000
			State Special Fund	250,000	250,000
		PL7101 - Fuel Inflation Reduction		(224,911)	(258,148)
			State Special Fund	(224,911)	(258,148)
	INFORMATION TE	ECHNOLOGY SERVICE		3,608,665	3,617,518
	Ongoi			3,608,665	3,617,518
		Adjusted Base	Federal Fund	3,679,146 2,268	3,688,627 2,268
			General Fund	3,540,977	3,550,418
			Proprietary	13,404	13,408
			State Special Fund	122,497	122,533
		NP6101 - Fixed Cost Workers Comp Mgmt Program Allocation		1,335	1,158
			General Fund	1,335	1,158
		NP8101 - Increasing 4% Vacancy Savings to 7%		(70,544)	(70,809)
			General Fund	(69,307)	(69,570)
			State Special Fund	(1,237)	(1,239)
		PL7101 - Fuel Inflation Reduction		(1,272)	(1,458)
			General Fund	(1,241)	(1,422)
			State Special Fund	(31)	(36)
		2 DIVIDION		6,196,799	6,210,499
	LEGAL SERVICES	S DIVISION			
	LEGAL SERVICES Ongoi	ing		6,196,799	6,210,499
			Federal Fund	6,228,788	6,243,144
		ing	Federal Fund General Fund	6,228,788 480,823 5,353,125	6,243,144 481,263 5,365,036
		ing		6,228,788 480,823	6,243,144 481,263
		ing Adjusted Base	General Fund	6,228,788 480,823 5,353,125	6,243,144 481,263 5,365,036
		ing	General Fund	6,228,788 480,823 5,353,125 394,840	6,243,144 481,263 5,365,036 396,845
		Adjusted Base NP6101 - Fixed Cost Workers Comp Mgmt Program Allocation	General Fund State Special Fund	6,228,788 480,823 5,353,125 394,840 1,880 1,880	6,243,144 481,263 5,365,036 396,845 1,630 1,630
		ing Adjusted Base	General Fund State Special Fund	6,228,788 480,823 5,353,125 394,840 1,880 1,880 (125,281)	6,243,144 481,263 5,365,036 396,845 1,630 1,630 (125,677)
		Adjusted Base NP6101 - Fixed Cost Workers Comp Mgmt Program Allocation	General Fund State Special Fund General Fund Federal Fund General Fund	6,228,788 480,823 5,353,125 394,840 1,880 1,880 (125,281) (6,278) (107,683)	6,243,144 481,263 5,365,036 396,845 1,630 (125,677) (6,299) (108,022)
		Adjusted Base NP6101 - Fixed Cost Workers Comp Mgmt Program Allocation	General Fund State Special Fund General Fund Federal Fund	6,228,788 480,823 5,353,125 394,840 1,880 1,880 (125,281) (6,278)	6,243,144 481,263 5,365,036 396,845 1,630 (125,677) (6,299)
		Adjusted Base NP6101 - Fixed Cost Workers Comp Mgmt Program Allocation	General Fund State Special Fund General Fund Federal Fund General Fund	6,228,788 480,823 5,353,125 394,840 1,880 1,880 (125,281) (6,278) (107,683)	6,243,144 481,263 5,365,036 396,845 1,630 (125,677) (6,299) (108,022)
		Adjusted Base NP6101 - Fixed Cost Workers Comp Mgmt Program Allocation NP8101 - Increasing 4% Vacancy Savings to 7%	General Fund State Special Fund General Fund General Fund General Fund State Special Fund Federal Fund	6,228,788 480,823 5,353,125 394,840 1,880 1,880 (125,281) (6,278) (107,683) (11,320) 6,000 1,500	6,243,144 481,263 5,365,036 396,845 1,630 1,630 (125,677) (6,299) (108,022) (11,356) 6,000 1,500
		Adjusted Base NP6101 - Fixed Cost Workers Comp Mgmt Program Allocation NP8101 - Increasing 4% Vacancy Savings to 7%	General Fund General Fund Federal Fund General Fund General Fund State Special Fund	6,228,788 480,823 5,353,125 394,840 1,880 1,880 (125,281) (6,278) (107,683) (11,320) 6,000	6,243,144 481,263 5,365,036 396,845 1,630 1,630 (125,677) (6,299) (108,022) (11,356) 6,000
		Adjusted Base NP6101 - Fixed Cost Workers Comp Mgmt Program Allocation NP8101 - Increasing 4% Vacancy Savings to 7%	General Fund State Special Fund General Fund General Fund General Fund State Special Fund Federal Fund	6,228,788 480,823 5,353,125 394,840 1,880 1,880 (125,281) (6,278) (107,683) (11,320) 6,000 1,500	6,243,144 481,263 5,365,036 396,845 1,630 1,630 (125,677) (6,299) (108,022) (11,356) 6,000 1,500
		Adjusted Base NP6101 - Fixed Cost Workers Comp Mgmt Program Allocation NP8101 - Increasing 4% Vacancy Savings to 7% PL103 - Vehicle Lease for Child Protection Unit	General Fund State Special Fund General Fund General Fund General Fund State Special Fund Federal Fund	6,228,788 480,823 5,353,125 394,840 1,880 1,880 (125,281) (6,278) (107,683) (11,320) 6,000 1,500 4,500	6,243,144 481,263 5,365,036 396,845 1,630 1,630 (125,677) (6,299) (108,022) (11,356) 6,000 1,500 4,500
		Adjusted Base NP6101 - Fixed Cost Workers Comp Mgmt Program Allocation NP8101 - Increasing 4% Vacancy Savings to 7% PL103 - Vehicle Lease for Child Protection Unit	General Fund State Special Fund General Fund General Fund General Fund State Special Fund Federal Fund General Fund	6,228,788 480,823 5,353,125 394,840 1,880 1,880 (125,281) (6,278) (107,683) (11,320) 6,000 1,500 4,500 2,500	6,243,144 481,263 5,365,036 396,845 1,630 1,630 (125,677) (6,299) (108,022) (11,356) 6,000 1,500 4,500 2,500

			HB 2 Detailed Agency Budgets			
Section	Agency Pro	gram OTO	DP Name	Fund Type	FY 2010	FY 2011
			PL7101 - Fuel Inflation Reduction		(67)	(77)
			r E7101 - 1 dei illiation Reduction	General Fund	(67)	(77)
					, ,	
	MOT	OR VEHICLE Ongoi			15,424,906 15,103,656	15,025,549 15,025,549
		Oligon	Adjusted Base		13,372,245	13,388,755
			·	General Fund	7,314,605	7,324,383
				Proprietary	444,270	444,426
				State Special Fund	5,613,370	5,619,946
			NP6101 - Fixed Cost WC Management Program Allocation		5,055	4,383
				General Fund	3,033	2,631
				State Special Fund	2,022	1,752
			NP8101 - Increasing 4% Vacancy Savings to 7%		(198,662)	(199,119)
				General Fund	(119,197)	(119,477)
				State Special Fund	(79,465)	(79,642)
			PL1201 - Base Adjustments MVD Field Operations Bureau		189,948	210,017
			, , , , , , , , , , , , , , , , , , , ,	General Fund	113,969	126,010
				State Special Fund	75,979	84,007
			PL1202 - Base Adjustments MVD Title and Registration Bureau		30,382	33,440
			- E-1202 Dado Aujudinionio med Title and Registration Duleau	General Fund	18,229	20,064
				State Special Fund	12,153	13,376
			DI 4004 Adjust Page for UD 577 UD 004 G UD 00 Date Date		4.040.070	004 407
			PL1204 - Adjust Base for HB 577, HB 261, & HB 90 Debt Pmts	State Special Fund	1,046,873 1,046,873	931,425 931,425
				State Special Fullu	1,040,673	931,423
			PL1205 - New Driver's License Prodution Costs		279,020	279,020
				General Fund	167,412	167,412
				State Special Fund	111,608	111,608
			PL1207 - Point of Sale Title and Registration Forms		202,845	202,845
				General Fund	121,707	121,707
				State Special Fund	81,138	81,138
			PL1212 - MV Proprietary Account spending Authority		25,000	25,000
				Proprietary	25,000	25,000
			PLACACI LID 074 Provides and Assessed Constitution Application		450.050	450.050
			PL1213 - HB 671 Proprietary Account Spending Authority	Proprietary	158,852 158,852	158,852 158,852
				rophictary	130,032	130,032
			PL7101 - Fuel Inflation Reduction		(7,902)	(9,069)
				General Fund	(4,742)	(5,441)
				State Special Fund	(3,160)	(3,628)
		ото			321,250	0
			PL1208 - License Plate Reissue - OTO	0 15 1	321,250	0
				General Fund	321,250	0
	OFF	ICE OF CONS	UMER PROTECTION		1,728,684	1,724,016
		Ongoi	•		1,728,684	1,724,016
			Adjusted Base	Otata Canadal Fund	639,863	640,372
				State Special Fund	639,863	640,372
			NP201 - Distribute Settlement Funds to Injured Parties		1,000,000	1,000,000
				State Special Fund	1,000,000	1,000,000
			NP202 - Ag Anti-Trust Attorney		102,485	97,369
				State Special Fund	102,485	97,369
			NP6101 - Fixed Cost Workers Comp Mgmt Program Allocation	Chata Carriel Free!	278	241
				State Special Fund	278	241
			NP8101 - Increasing 4% Vacancy Savings to 7%		(13,908)	(13,927)
				State Special Fund	(13,908)	(13,927)
			PL7101 - Fuel Inflation Reduction		(34)	(39)
				State Special Fund	(34)	(39)
				_		
	Judiciary	ARDS AND CO	MMISSIONS		37,407,233 367,112	37,327,250 345,38 1
	ВОР	Ongoi			367,112 367,112	345,381
		2119011	Adjusted Base		302,143	303,193
				General Fund	276,899	277,938
				State Special Fund	25,244	25,255
			NP8101 - Apply 2% Vacancy Savings Rate to Court		(3,787)	(3,806)
				General Fund	(3,787)	(3,806)
I						

ection Agency	Program OTO				
		DP Name	Fund Type	FY 2010	FY 2011
		PL2001 - Judicial Standards Restricted/Biennial	General Fund	22,762 22,762	0 0
			General i unu	22,702	Ü
		PL2002 - State Spec Spending Authority for Judges Training		45,994	45,994
			State Special Fund	45,994	45,994
	CLERK OF COURT	•		471,815	472,001
	Ongoir			471,815	472,001
		Adjusted Base		478,258	478,446
			General Fund	478,258	478,446
		NP8101 - Apply 2% Vacancy Savings Rate to Court		(6,443)	(6,445)
		The state of the s	General Fund	(6,443)	(6,445)
	DISTRICT COURT			24,589,908	24,562,989
	Ongoir	ng Adjusted Base		24,589,908 24,500,372	24,562,989 24,546,293
			General Fund	24,247,580	24,293,381
			State Special Fund	252,792	252,912
		ND4004 Minimum Staffing for District Court Judges		100 102	179,752
		NP4001 - Minimum Staffing for District Court Judges	General Fund	190,103 190,103	179,752
			General i unu	190,103	179,732
		NP8101 - Apply 2% Vacancy Savings Rate to Court		(302,880)	(307,698)
			General Fund	(302,880)	(307,698)
		Pl 4003 - Vouth Prohation Food Spanding Authority Increase		75 600	100.000
		PL4003 - Youth Probation Fees Spending Authority Increase	State Special Fund	75,600 75,600	100,000 100,000
			State Special Fullu	75,000	100,000
		PL4004 - State Special Authority for Accrued Leave Payouts		53,903	53,903
			State Special Fund	53,903	53,903
		PI 4005 Call in Patirod Judges (Pastriated/Pionnial)		90 979	0
		PL4005 - Call in Retired Judges (Restricted/Biennial)	General Fund	80,878 80,878	0
			General i una	00,070	· ·
		PL7101 - Fuel Inflation Reduction		(8,068)	(9,261)
			General Fund	(7,953)	(9,129)
			State Special Fund	(115)	(132)
	LAW LIBRARY			901,258	908,896
	Ongoir	ng		901,258	908,896
		Adjusted Base		909,110	916,774
			General Fund	909,110	916,774
		NP8101 - Apply 2% Vacancy Savings Rate to Court		(7,852)	(7,878)
		······································		(-,/	
			General Fund	(7,852)	
			General Fund	(7,852)	(7,878)
	SUPREME COURT		General Fund	9,500,462	(7,878) 9,452,668
	SUPREME COURT Ongoir	ng	General Fund	9,500,462 9,500,462	(7,878) 9,452,668 9,452,668
				9,500,462 9,500,462 9,126,891	(7,878) 9,452,668 9,452,668 9,085,476
		ng	Federal Fund General Fund	9,500,462 9,500,462	(7,878) 9,452,668 9,452,668 9,085,476 125,884 8,849,550
		ng	Federal Fund	9,500,462 9,500,462 9,126,891 125,871	9,452,668 9,452,668 9,085,476 125,884
		ng Adjusted Base	Federal Fund General Fund	9,500,462 9,500,462 9,126,891 125,871 8,890,978 110,042	(7,878) 9,452,668 9,452,668 9,085,476 125,884 8,849,550 110,042
		ng	Federal Fund General Fund State Special Fund	9,500,462 9,500,462 9,126,891 125,871 8,890,978 110,042 123,782	(7,878) 9,452,668 9,452,668 9,085,476 125,884 8,849,550 110,042 117,934
		ng Adjusted Base	Federal Fund General Fund	9,500,462 9,500,462 9,126,891 125,871 8,890,978 110,042	(7,878) 9,452,668 9,452,668 9,085,476 125,884 8,849,550 110,042 117,934
		ng Adjusted Base	Federal Fund General Fund State Special Fund General Fund	9,500,462 9,500,462 9,126,891 125,871 8,890,978 110,042 123,782 123,782 252,500	(7,878) 9,452,668 9,452,668 9,085,476 125,884 8,849,550 110,042 117,934 117,934 252,500
		Adjusted Base NP1001 - Appellate Mediator	Federal Fund General Fund State Special Fund	9,500,462 9,500,462 9,126,891 125,871 8,890,978 110,042 123,782 123,782	(7,878) 9,452,668 9,452,668 9,085,476 125,884 8,849,550 110,042 117,934
		NP1001 - Appellate Mediator NP1006 - Self-Help Law/Stwd. Pro Bono Coor Rest/Bien	Federal Fund General Fund State Special Fund General Fund	9,500,462 9,500,462 9,126,891 125,871 8,890,978 110,042 123,782 123,782 252,500 252,500	(7,878) 9,452,668 9,452,668 9,085,476 125,884 8,849,550 110,042 117,934 117,934 252,500
		Adjusted Base NP1001 - Appellate Mediator	Federal Fund General Fund State Special Fund General Fund	9,500,462 9,500,462 9,126,891 125,871 8,890,978 110,042 123,782 123,782 252,500	(7,878) 9,452,668 9,452,668 9,085,476 125,884 8,849,550 110,042 117,934 117,934 252,500
		NP1001 - Appellate Mediator NP1006 - Self-Help Law/Stwd. Pro Bono Coor Rest/Bien NP6101 - Fixed Cost Work Comp Mgmt Prog Alloc	Federal Fund General Fund State Special Fund General Fund General Fund	9,500,462 9,500,462 9,126,891 125,871 8,890,978 110,042 123,782 123,782 252,500 252,500 13,987 13,987	(7,878) 9,452,668 9,452,668 9,085,476 125,884 8,849,550 110,042 117,934 117,934 252,500 252,500 12,127
		NP1001 - Appellate Mediator NP1006 - Self-Help Law/Stwd. Pro Bono Coor Rest/Bien	Federal Fund General Fund State Special Fund General Fund General Fund General Fund	9,500,462 9,500,462 9,126,891 125,871 8,890,978 110,042 123,782 123,782 252,500 252,500 13,987 13,987 (80,744)	(7,878) 9,452,668 9,452,668 9,085,476 125,884 8,849,550 110,042 117,934 117,934 252,500 252,500 12,127 12,127 (81,764)
		NP1001 - Appellate Mediator NP1006 - Self-Help Law/Stwd. Pro Bono Coor Rest/Bien NP6101 - Fixed Cost Work Comp Mgmt Prog Alloc	Federal Fund General Fund State Special Fund General Fund General Fund General Fund Federal Fund	9,500,462 9,500,462 9,126,891 125,871 8,890,978 110,042 123,782 123,782 252,500 252,500 13,987 13,987 (80,744) (956)	(7,878) 9,452,668 9,452,668 9,085,476 125,884 8,849,550 110,042 117,934 117,934 252,500 252,500 12,127 12,127 (81,764) (955)
		NP1001 - Appellate Mediator NP1006 - Self-Help Law/Stwd. Pro Bono Coor Rest/Bien NP6101 - Fixed Cost Work Comp Mgmt Prog Alloc	Federal Fund General Fund State Special Fund General Fund General Fund General Fund	9,500,462 9,500,462 9,126,891 125,871 8,890,978 110,042 123,782 123,782 252,500 252,500 13,987 13,987 (80,744)	(7,878) 9,452,668 9,452,668 9,085,476 125,884 8,849,550 110,042 117,934 117,934 252,500 252,500 12,127 12,127 (81,764)
		NP1001 - Appellate Mediator NP1006 - Self-Help Law/Stwd. Pro Bono Coor Rest/Bien NP6101 - Fixed Cost Work Comp Mgmt Prog Alloc	Federal Fund General Fund State Special Fund General Fund General Fund General Fund Federal Fund General Fund	9,500,462 9,500,462 9,126,891 125,871 8,890,978 110,042 123,782 123,782 252,500 252,500 13,987 13,987 (80,744) (956)	(7,878) 9,452,668 9,452,668 9,085,476 125,884 8,849,550 110,042 117,934 117,934 252,500 252,500 12,127 12,127 (81,764) (955)
		Adjusted Base NP1001 - Appellate Mediator NP1006 - Self-Help Law/Stwd. Pro Bono Coor Rest/Bien NP6101 - Fixed Cost Work Comp Mgmt Prog Alloc NP8101 - Apply 2% Vacancy Savings Rate to Court	Federal Fund General Fund State Special Fund General Fund General Fund General Fund Federal Fund	9,500,462 9,500,462 9,126,891 125,871 8,890,978 110,042 123,782 123,782 252,500 252,500 13,987 13,987 (80,744) (956) (79,788)	(7,878) 9,452,668 9,452,668 9,085,476 125,884 8,849,550 110,042 117,934 117,934 252,500 252,500 12,127 (81,764) (955) (80,809)
		NP1001 - Appellate Mediator NP1006 - Self-Help Law/Stwd. Pro Bono Coor Rest/Bien NP6101 - Fixed Cost Work Comp Mgmt Prog Alloc NP8101 - Apply 2% Vacancy Savings Rate to Court PL1005 - Indigent Victims of Domestic Violence	Federal Fund General Fund State Special Fund General Fund General Fund General Fund Federal Fund General Fund	9,500,462 9,500,462 9,126,891 125,871 8,890,978 110,042 123,782 123,782 252,500 252,500 13,987 13,987 (80,744) (956) (79,788) 38,194 38,194	(7,878) 9,452,668 9,452,668 9,085,476 125,884 8,849,550 110,042 117,934 117,934 252,500 252,500 12,127 12,127 (81,764) (955) (80,809) 38,194
		Adjusted Base NP1001 - Appellate Mediator NP1006 - Self-Help Law/Stwd. Pro Bono Coor Rest/Bien NP6101 - Fixed Cost Work Comp Mgmt Prog Alloc NP8101 - Apply 2% Vacancy Savings Rate to Court	Federal Fund General Fund State Special Fund General Fund General Fund General Fund Federal Fund General Fund State Special Fund	9,500,462 9,500,462 9,126,891 125,871 8,890,978 110,042 123,782 123,782 252,500 252,500 13,987 13,987 (80,744) (956) (79,788) 38,194 38,194 4,631	(7,878) 9,452,668 9,452,668 9,085,476 125,884 8,849,550 110,042 117,934 117,934 252,500 252,500 12,127 12,127 (81,764) (955) (80,809) 38,194 7,022
		NP1001 - Appellate Mediator NP1006 - Self-Help Law/Stwd. Pro Bono Coor Rest/Bien NP6101 - Fixed Cost Work Comp Mgmt Prog Alloc NP8101 - Apply 2% Vacancy Savings Rate to Court PL1005 - Indigent Victims of Domestic Violence	Federal Fund General Fund State Special Fund General Fund General Fund General Fund Federal Fund General Fund	9,500,462 9,500,462 9,126,891 125,871 8,890,978 110,042 123,782 123,782 252,500 252,500 13,987 13,987 (80,744) (956) (79,788) 38,194 38,194	(7,878) 9,452,668 9,452,668 9,085,476 125,884 8,849,550 110,042 117,934 117,934 252,500 252,500 12,127 12,127 (81,764) (955) (80,809) 38,194
		NP1001 - Appellate Mediator NP1006 - Self-Help Law/Stwd. Pro Bono Coor Rest/Bien NP6101 - Fixed Cost Work Comp Mgmt Prog Alloc NP8101 - Apply 2% Vacancy Savings Rate to Court PL1005 - Indigent Victims of Domestic Violence	Federal Fund General Fund State Special Fund General Fund General Fund General Fund Federal Fund General Fund State Special Fund General Fund	9,500,462 9,500,462 9,500,462 9,126,891 125,871 8,890,978 110,042 123,782 123,782 252,500 252,500 13,987 13,987 (80,744) (956) (79,788) 38,194 38,194 4,631 4,631 21,504	(7,878) 9,452,668 9,452,668 9,085,476 125,884 8,849,550 110,042 117,934 117,934 252,500 252,500 12,127 (81,764) (955) (80,809) 38,194 38,194 7,022 7,022 21,504
		Adjusted Base NP1001 - Appellate Mediator NP1006 - Self-Help Law/Stwd. Pro Bono Coor Rest/Bien NP6101 - Fixed Cost Work Comp Mgmt Prog Alloc NP8101 - Apply 2% Vacancy Savings Rate to Court PL1005 - Indigent Victims of Domestic Violence PL1008 - Rent Park Avenue Building	Federal Fund General Fund State Special Fund General Fund General Fund General Fund Federal Fund General Fund State Special Fund	9,500,462 9,500,462 9,500,462 9,126,891 125,871 8,890,978 110,042 123,782 123,782 252,500 252,500 13,987 13,987 (80,744) (956) (79,788) 38,194 4,631 4,631	(7,878) 9,452,668 9,452,668 9,085,476 125,884 8,849,550 110,042 117,934 117,934 252,500 252,500 12,127 (81,764) (955) (80,809) 38,194 38,194 7,022 7,022
		NP1001 - Appellate Mediator NP1006 - Self-Help Law/Stwd. Pro Bono Coor Rest/Bien NP6101 - Fixed Cost Work Comp Mgmt Prog Alloc NP8101 - Apply 2% Vacancy Savings Rate to Court PL1005 - Indigent Victims of Domestic Violence PL1008 - Rent Park Avenue Building PL1010 - ITSD Fixed Cost PL Adjustment	Federal Fund General Fund State Special Fund General Fund General Fund General Fund Federal Fund General Fund State Special Fund General Fund	9,500,462 9,500,462 9,126,891 125,871 8,890,978 110,042 123,782 123,782 252,500 252,500 13,987 13,987 (80,744) (956) (79,788) 38,194 38,194 4,631 4,631 21,504	(7,878) 9,452,668 9,452,668 9,452,668 125,884 8,849,550 110,042 117,934 117,934 252,500 252,500 12,127 12,127 (81,764) (955) (80,809) 38,194 7,022 7,022 21,504
		Adjusted Base NP1001 - Appellate Mediator NP1006 - Self-Help Law/Stwd. Pro Bono Coor Rest/Bien NP6101 - Fixed Cost Work Comp Mgmt Prog Alloc NP8101 - Apply 2% Vacancy Savings Rate to Court PL1005 - Indigent Victims of Domestic Violence PL1008 - Rent Park Avenue Building	Federal Fund General Fund State Special Fund General Fund General Fund General Fund Federal Fund General Fund General Fund General Fund General Fund	9,500,462 9,500,462 9,126,891 125,871 8,890,978 110,042 123,782 123,782 252,500 252,500 13,987 13,987 (80,744) (956) (79,788) 38,194 4,631 4,631 21,504 (283)	(7,878) 9,452,668 9,452,668 9,085,476 125,884 8,849,550 110,042 117,934 117,934 252,500 252,500 12,127 12,127 (81,764) (955) (80,809) 38,194 7,022 7,022 21,504 (325)
		NP1001 - Appellate Mediator NP1006 - Self-Help Law/Stwd. Pro Bono Coor Rest/Bien NP6101 - Fixed Cost Work Comp Mgmt Prog Alloc NP8101 - Apply 2% Vacancy Savings Rate to Court PL1005 - Indigent Victims of Domestic Violence PL1008 - Rent Park Avenue Building PL1010 - ITSD Fixed Cost PL Adjustment	Federal Fund General Fund State Special Fund General Fund General Fund General Fund Federal Fund General Fund State Special Fund General Fund	9,500,462 9,500,462 9,126,891 125,871 8,890,978 110,042 123,782 123,782 252,500 252,500 13,987 13,987 (80,744) (956) (79,788) 38,194 38,194 4,631 4,631 21,504	(7,878) 9,452,668 9,452,668 9,452,668 125,884 8,849,550 110,042 117,934 117,934 252,500 252,500 12,127 12,127 (81,764) (955) (80,809) 38,194 7,022 7,022 21,504
		Adjusted Base NP1001 - Appellate Mediator NP1006 - Self-Help Law/Stwd. Pro Bono Coor Rest/Bien NP6101 - Fixed Cost Work Comp Mgmt Prog Alloc NP8101 - Apply 2% Vacancy Savings Rate to Court PL1005 - Indigent Victims of Domestic Violence PL1008 - Rent Park Avenue Building PL1010 - ITSD Fixed Cost PL Adjustment PL7101 - Fuel Inflation Reduction	Federal Fund General Fund State Special Fund General Fund General Fund General Fund Federal Fund General Fund General Fund General Fund General Fund	9,500,462 9,500,462 9,126,891 125,871 8,890,978 110,042 123,782 123,782 252,500 252,500 13,987 13,987 (80,744) (956) (79,788) 38,194 4,631 4,631 21,504 (283)	(7,878) 9,452,668 9,452,668 9,085,476 125,884 8,849,550 110,042 117,934 117,934 252,500 252,500 12,127 12,127 (81,764) (955) (80,809) 38,194 7,022 7,022 21,504 (325)

NP8101 - Apply 2% Vacancy Savings Rate to Court			HB 2 Detailed Agency Budgets			
N98101 - Apply 2"6 Vacancy Sevings Rate to Court	Section	Agency Program OTO	DP Name	Fund Type	FY 2010	FY 2011
NP8101 - Apply 2% Vacancy Savings Rate to Court Citation Cit	I					1,589.450
PL5001 - Water Court Rent Increase	I				,,	.,225,.00
PL5001 - Water Court Rent Increase	I		NP8101 - Apply 2% Vacancy Savings Rate to Court		(26.816)	(26.920)
PL5001 - Water Court Rent Increase	I		The same of th	State Special Fund		
PL5002 - Water Court Office Expansion	I			State Special Fund	(20,810)	(20,920)
PL5002 - Water Court Office Expansion	I		PI 5001 - Water Court Pent Incress		A E 42	6.047
PL5002 - Water Court Office Expansion Some Special Fund 15,076 115,076 115,076 115,076 115,076 115,076 115,076 115,076 115,076 115,076 115,076 115,076 115,076 115,076 115,076 115,076 115,076 115,076 115,076 115,076 115,076 115,076 115,076 115,076 115,076 115,077 115,077 115,077 115,077 115,077 115,077 115,077 115,077 115,077 115,077 115,077 115,077 115,077 115,077 115,077 115,077 115,077 115,077 115,077 115,077 115,077 115,077 115,077 115,077 115,077 115,077 115,077 115,077 115,077 115,077 115,077 115,077 115,077 115,077 115,077 115,077 115,077 115,077 115,077 115,077 115,077 115,077 115,077 115,077 115,077 115,077 115,077 115,077 115,077 115,077 115,077 115,077 115,077 115,077 115,077 115,077 115,077 115,077 115,077 115,077 115,077 115,077 115,077 115,077 115,077 115,077 115,077 115,077 115,077 115,077 115,077 115,077 115,077 115,077 115,077 115,077 115,077 115,077 115,077 115,077 115,077 115,077 115,077 115,077 115,077 115,077 115,077 115,077 115,077 115,077 115,077 115,077 115,077 115,077 115,077 115,077 115,077 115,077 115,077 115,077 115,077 115,077 115,077 115,077 115,077 115,077 115,077 115,077 115,077 115,077 115,077 115,077 115,077 115,077 115,077 115,077 115,077 115,077 115,077 115,077 115,077 115,077 115,077 115,077 115,077 115,077 115,077 115,077 115,077 115,077 115,077 115,077 115,077 115,077 115,077 115,077 115,077 115,077 115,077 115,077 115,077 115,077 115,077 115,077 115,077 115,077 115,077 115,077 115,077 115,077 115,077 115,077 115,077 115,077 115,077 115,077 115,077 115,077 115,077 115,077 115,077 115,077 115,077 115,077 115,077 115,077 115,077 115,077 115,077 115,077 115,077 115,077 115,077 115,0	I		FESOUT - Water Court Kent Increase	01-1-0		
PLT01 - Fuel Inflation Reduction				State Special Fund	4,543	6,917
PLT01 - Fuel Inflation Reduction						
PL7101 - Fuel Initiation Reduction			PL5002 - Water Court Office Expansion		15,876	16,349
State Special Fund				State Special Fund	15,876	16,349
State Special Fund						
State Special Fund			PL7101 - Fuel Inflation Reduction		(419)	(481)
Public Defender				State Special Fund	(419)	(481)
### 1976 CASE PRELATE DEFENDER ### Adjusted Base				Ciaio Opociai i ana	(110)	(.0.)
### 1976 CASE PRELATE DEFENDER ### Adjusted Base		Bublic Defender			20 259 270	20 110 229
Adjusted Base			I ATE DEFENDED			
Adjusted Base General Fund R17,264 814,185						
NP8101 - Increasing 4% Vacancy Savings to 7% Ceneral Fund 15,566 15,666 15,666 15,666 15,666 15,666 15,666 15,666 15,666 15,666 15,666 15,666 15,666 15,666 15,666 15,666 15,666 15,666 15,666 15,666 15,666 15,666 15,666 15,666 15,666 15,666 15,666 15,666 15,666 15,666 15,666 15,666 15,666 15,666 15,666 15,666 15,666 15,666 15,666 15,666 15,666 15,666 15,666 15,666 15,666 15,666 15,666 15,666 15,666 15,666 15,666 15,666 15,666 15,666 15,666 15,666 15,666 15,666 15,666 15,666 15,666 15,666 15,666 15,666 15,666 15,666 15,666 15,666 15,666 15,666 15,666 15,666 15,666 15,666 15,666 15,666 15,666 15,666 15,666 15,666 15,666 15,666 15,666 15,666 15,666 15,666 15,666 15,666 15,666 15,666 15,666 15,666 15,666 15,666 15,666 15,666 15,666 15,666 15,666 15,666 15,666 15,666 15,666 15,666 15,666 15,666 15,666 15,666 15,666 15,666 15,666 15,666 15,666 15,666 15,666 15,666 15,666 15,666 15,666 15,666 15,666 15,666 15,666 15,666 15,666 15,666 15,666 15,666 15,666 15,666 15,666 15,666 15,666 15,666 15,666 15,666 15,666 15,666 15,666 15,666 15,666 15,666 15,666 15,666 15,666 15,666 15,666 15,666 15,666 15,666 15,666 15,666 15,666 15,666 15,666 15,666 15,666 15,666 15,666 15,666 15,666 15,666 15,666 15,666 15,666 15,666 15,666 15,666 15,666 15,666 15,666 15,666 15,666 15,666 15,666 15,666 15,666 15,666 15,666 15,666 15,666 15,666 15,666 15,666 15,666 15,666 15,666 15,666 15,666 15,666 15,666 15,666 15,666 15,666 15,666 15,666 15,666 15,666 15,666 15,666 15,666 15,666 15,666 15,666 15,666 15,666 15,666 15,666 15,666 15,666 15,666 15,666 15,666 15,666 15,666 15,666 15,666 15,666 15,666 15,666 15		Ongoir				
NP8101 - Increasing 4% Vacancy Savings to 7% General Fund 15,869 (15,869 (15,869 (15,869 (15,869 (15,869 (15,869 (15,869 (15,869 (15,869 (15,869 (15,869 (15,869 (15,869 (15,869 (15,869 (15,869 (15,869 (15,869 (15,869 (15,869 (15,869 (15,869 (15,869 (15,869 (15,869 (15,869 (15,869 (15,869 (15,869 (15,869 (15,869 (15,869 (15,869 (15,869 (15,869 (15,869 (15,869 (15,869 (15,869 (15,869 (15,869 (15,869 (15,869 (15,869 (15,869 (15,869 (15,869 (15,869 (15,869 (15,869 (15,869 (15,869 (15,869 (15,869 (15,869 (15,869 (15,869 (15,869 (15,869 (15,869 (15,869 (15,869 (15,869 (15,869 (15,869 (15,869 (15,869 (15,869 (15,869 (15,869 (15,869 (15,869 (15,869 (15,869 (15,869 (15,869 (15,869 (15,869 (15,869 (15,869 (15,869 (15,869 (15,869 (15,869 (15,869 (15,869 (15,869 (15,869 (15,869 (15,869 (15,869 (15,869 (15,869 (15,869 (15,869 (15,869 (15,869 (15,869 (15,869 (15,869 (15,869 (15,869 (15,869 (15,869 (15,869 (15,869 (15,869 (15,869 (15,869 (15,869 (15,869 (15,869 (15,869 (15,869 (15,869 (15,869 (15,869 (15,869 (15,869 (15,869 (15,869 (15,869 (15,869 (15,869 (15,869 (15,869 (15,869 (15,869 (15,869 (15,869 (15,869 (15,869 (15,869 (15,869 (15,869 (15,869 (15,869 (15,869 (15,869 (15,869 (15,869 (15,869 (15,869 (15,869 (15,869 (15,869 (15,869 (15,869 (15,869 (15,869 (15,869 (15,869 (15,869 (15,869 (15,869 (15,869 (15,869 (15,869 (15,869 (15,869 (15,869 (15,869 (15,869 (15,869 (15,869 (15,869 (15,869 (15,869 (15,869 (15,869 (15,869 (15,869 (15,869 (15,869 (15,869 (15,869 (15,869 (15,869 (15,869 (15,869 (15,869 (15,869 (15,869 (15,869 (15,869 (15,869 (15,869 (15,869 (15,869 (15,869 (15,869 (15,869 (15,869 (15,869 (15,869 (15,869 (15,869 (15			Adjusted Base			
PL2 - Support Increase in Caseload-Appellate				General Fund	817,284	814,158
PL2 - Support Increase in Caseload-Appellate						
PL2 - Support Increase in Caseload-Appellate 72,688 71,910 72,688 71,910 72,688 71,910 72,688 71,910 72,688 71,910 72,688 71,910 72,688 71,910 72,688 71,910 72,688 71,910 72,688 71,910 72,688 71,910 72,688 71,910 72,688 71,910 72,688 71,910 72,688 72,688 72,688 72,688 72,688 72,688 72,688 72,688 72,688 72,688 72,688 72,688 72,688 72,688 72,688 72,688 72,688 72,688 72,688 72,688 72,688 72,688 72,688 72,688 72,688 72,688 72,688 72,688 72,688 72,688 72,688 72,688 72,688 72,688 72,688 72,688 72,688 72,688 72,688 72,688 72,688 72,688 72,688 72,688 72,688 72,688 72,688 72,688 72,688 72,688 72,688 72,688 72,688 72,688 72,688 72,688 72,688 72,688 72,688 72,688 72,688 72,688 72,688 72,688 72,688 72,688 72,688 72,688 72,688 72,688 72,688 72,688 72,688 72,688 72,688 72,688 72,688 72,688 72,688 72,688 72,688 72,688 72,688 72,688 72,688 72,688 72,688 72,688 72,688 72,688 72,688 72,688 72,688 72,688 72,688 72,688 72,688 72,688 72,688 72,688 72,688 72,688 72,688 72,688 72,688 72,688 72,688 72,688 72,688 72,688 72,688 72,688 72,688 72,688 72,688 72,688 72,688 72,688 72,688 72,688 72,688 72,688 72,688 72,688 72,688 72,688 72,688 72,688 72,688 72,688 72,688 72,688 72,688 72,688 72,688 72,688 72,688 72,688 72,688 72,688 72,688 72,688 72,688 72,688 72,688 72,688 72,688 72,688 72,688 72,688 72,688 72,688 72,688 72,688 72,688 72,688 72,688 72,688 72,688 72,688 72,688 72,688 72,688 72,688 72,688 72,688 72,688 72,688 72,688 72,688 72,688 72,688 72,688 72,688 72,688 72,688 72,688 72,688 72,688 72,688 72,688 72,688 72,688 72,688 72,688 72,688 72,688 72,688 72,688 72,688 72,688 72,688 72,688 72,688			NP8101 - Increasing 4% Vacancy Savings to 7%		(15,966)	(15,869)
PL2 - Support Increase in Caseload-Appellate 72,688 71,910 72,688 71,910 72,688 71,910 72,688 71,910 72,688 71,910 72,688 71,910 72,688 71,910 72,688 71,910 72,688 71,910 72,688 71,910 72,688 71,910 72,688 71,910 72,688 71,910 72,688 71,910 72,688 72,688 72,688 72,688 72,688 72,688 72,688 72,688 72,688 72,688 72,688 72,688 72,688 72,688 72,688 72,688 72,688 72,688 72,688 72,688 72,688 72,688 72,688 72,688 72,688 72,688 72,688 72,688 72,688 72,688 72,688 72,688 72,688 72,688 72,688 72,688 72,688 72,688 72,688 72,688 72,688 72,688 72,688 72,688 72,688 72,688 72,688 72,688 72,688 72,688 72,688 72,688 72,688 72,688 72,688 72,688 72,688 72,688 72,688 72,688 72,688 72,688 72,688 72,688 72,688 72,688 72,688 72,688 72,688 72,688 72,688 72,688 72,688 72,688 72,688 72,688 72,688 72,688 72,688 72,688 72,688 72,688 72,688 72,688 72,688 72,688 72,688 72,688 72,688 72,688 72,688 72,688 72,688 72,688 72,688 72,688 72,688 72,688 72,688 72,688 72,688 72,688 72,688 72,688 72,688 72,688 72,688 72,688 72,688 72,688 72,688 72,688 72,688 72,688 72,688 72,688 72,688 72,688 72,688 72,688 72,688 72,688 72,688 72,688 72,688 72,688 72,688 72,688 72,688 72,688 72,688 72,688 72,688 72,688 72,688 72,688 72,688 72,688 72,688 72,688 72,688 72,688 72,688 72,688 72,688 72,688 72,688 72,688 72,688 72,688 72,688 72,688 72,688 72,688 72,688 72,688 72,688 72,688 72,688 72,688 72,688 72,688 72,688 72,688 72,688 72,688 72,688 72,688 72,688 72,688 72,688 72,688 72,688 72,688 72,688 72,688 72,688 72,688 72,688 72,688 72,688 72,688 72,688 72,688 72,688 72,688 72,688 72,688 72,688 72,688 72,688 72,688 72,688 72,688				General Fund	(15.966)	(15.869)
OFFICE OF PUBLIC DEFENDER					(-,,	(-,,
OFFICE OF PUBLIC DEFENDER			PL2 - Support Increase in Caseload-Appellate		72,658	71.910
19,384,303 19,240,139 19,240,139 19,240,139 19,240,139 19,240,139 19,240,139 19,240,139 19,240,139 19,240,139 19,240,139 19,240,139 19,240,139 19,240,139 19,240,139 19,240,139 19,240,139 19,240,139 19,240,139 19,240,139 19,240,139 19,240,139 19,240,139 19,240,139 19,240,139 19,240,139 19,240,139 19,240,139 19,240,139 19,240,139 19,240,139 19,240,139 19,240,139 19,240,139 19,240,139 19,240,139 19,240,139 19,240,139 19,240,139 19,240,139 19,240,139 19,240,139 19,240,139 19,240,139 19,240,139 19,240,139 19,240,139 19,240,139 19,240,139 19,240,139 19,240,139 19,240,139 19,240,139 19,240,139 19,240,139 19,240,139 19,240,139 19,240,139 19,240,139 19,240,139 19,240,139 19,240,139 19,240,139 19,240,139 19,240,139 19,240,139 19,240,139 19,240,139 19,240,139 19,240,139 19,240,139 19,240,139 19,240,139 19,240,139 19,240,139 19,240,139 19,240,139 19,240,139 19,240,139 19,240,139 19,240,139 19,240,139 19,240,139 19,240,139 19,240,139 19,240,139 19,240,139 19,240,139 19,240,139 19,240,139 19,240,139 19,240,139 19,240,139 19,240,139 19,240,139 19,240,139 19,240,139 19,240,139 19,240,139 19,240,139 19,240,139 19,240,139 19,240,139 19,240,139 19,240,139 19,240,139 19,240,139 19,240,139 19,240,139 19,240,139 19,240,139 19,240,139 19,240,139 19,240,139 19,240,139 19,240,139 19,240,139 19,240,139 19,240,139 19,240,139 19,240,139 19,240,139 19,240,139 19,240,139 19,240,139 19,240,139 19,240,139 19,240,139 19,240,139 19,240,139 19,240,139 19,240,139 19,240,139 19,240,139 19,240,139 19,240,139 19,240,139 19,240,139 19,240,139 19,240,139 19,240,139 19,240,139 19,240,139 19,240,139 19,240,139 19,240,139 19,240,139 19,240,139 19,240,139 19,240,139 19,240,139 19,240,139 19,240,139 19,240,139 19,240,139 19,240,139 19,240,139 19,			· == Cupper more custom custom vipponato	Conoral Fund		
1,334-303 1,324-013 1,420-13 1,420-13 1,420-13 1,420-13 1,420-13 1,420-13 1,420-13 1,420-13 1,420-13 1,420-13 1,420-13 1,420-13 1,420-13 1,420-13 1,420-13 1,420-13 1,420-13 1,420-13 1,420-13 1,420-13 1,420-13 1,420-13 1,420-13 1,420-13 1,420-13 1,420-13 1,420-13 1,420-13 1,420-13 1,420-13 1,420-13 1,420-13 1,420-13 1,420-13 1,420-13 1,420-13 1,420-13 1,420-13 1,420-13 1,420-13 1,420-13 1,420-13 1,420-13 1,420-13 1,420-13 1,420-13 1,420-13 1,420-13 1,420-13 1,420-13 1,420-13 1,420-13 1,420-13 1,420-13 1,420-13 1,420-13 1,420-13 1,420-13 1,420-13 1,420-13 1,420-13 1,420-13 1,420-13 1,420-13 1,420-13 1,420-13 1,420-13 1,420-13 1,420-13 1,420-13 1,420-13 1,420-13 1,420-13 1,420-13 1,420-13 1,420-13 1,420-13 1,420-13 1,420-13 1,420-13 1,420-13 1,420-13 1,420-13 1,420-13 1,420-13 1,420-13 1,420-13 1,420-13 1,420-13 1,420-13 1,420-13 1,420-13 1,420-13 1,420-13 1,420-13 1,420-13 1,420-13 1,420-13 1,420-13 1,420-13 1,420-13 1,420-13 1,420-13 1,420-13 1,420-13 1,420-13 1,420-13 1,420-13 1,420-13 1,420-13 1,420-13 1,420-13 1,420-13 1,420-13 1,420-13 1,420-13 1,420-13 1,420-13 1,420-13 1,420-13 1,420-13 1,420-13 1,420-13 1,420-13 1,420-13 1,420-13 1,420-13 1,420-13 1,420-13 1,420-13 1,420-13 1,420-13 1,420-13 1,420-13 1,420-13 1,420-13 1,420-13 1,420-13 1,420-13 1,420-13 1,420-13 1,420-13 1,420-13 1,420-13 1,420-13 1,420-13 1,420-13 1,420-13 1,420-13 1,420-13 1,420-13 1,420-13 1,420-13 1,420-13 1,420-13 1,420-13 1,420-13 1,420-13 1,420-13 1,420-13 1,420-13 1,420-13 1,420-13 1,420-13 1,420-13 1,420-13 1,420-13 1,420-13 1,420-13 1,420-13 1,420-13 1,420-13 1,420-13 1,420-13 1,420-13 1,420-13 1,420-13 1,420-13 1,420-13 1,420-13 1,420-13 1,420-13 1,420-13 1,420-1				General Fullu	12,000	11,910
1,334-303 1,324-013 1,420-13 1,420-13 1,420-13 1,420-13 1,420-13 1,420-13 1,420-13 1,420-13 1,420-13 1,420-13 1,420-13 1,420-13 1,420-13 1,420-13 1,420-13 1,420-13 1,420-13 1,420-13 1,420-13 1,420-13 1,420-13 1,420-13 1,420-13 1,420-13 1,420-13 1,420-13 1,420-13 1,420-13 1,420-13 1,420-13 1,420-13 1,420-13 1,420-13 1,420-13 1,420-13 1,420-13 1,420-13 1,420-13 1,420-13 1,420-13 1,420-13 1,420-13 1,420-13 1,420-13 1,420-13 1,420-13 1,420-13 1,420-13 1,420-13 1,420-13 1,420-13 1,420-13 1,420-13 1,420-13 1,420-13 1,420-13 1,420-13 1,420-13 1,420-13 1,420-13 1,420-13 1,420-13 1,420-13 1,420-13 1,420-13 1,420-13 1,420-13 1,420-13 1,420-13 1,420-13 1,420-13 1,420-13 1,420-13 1,420-13 1,420-13 1,420-13 1,420-13 1,420-13 1,420-13 1,420-13 1,420-13 1,420-13 1,420-13 1,420-13 1,420-13 1,420-13 1,420-13 1,420-13 1,420-13 1,420-13 1,420-13 1,420-13 1,420-13 1,420-13 1,420-13 1,420-13 1,420-13 1,420-13 1,420-13 1,420-13 1,420-13 1,420-13 1,420-13 1,420-13 1,420-13 1,420-13 1,420-13 1,420-13 1,420-13 1,420-13 1,420-13 1,420-13 1,420-13 1,420-13 1,420-13 1,420-13 1,420-13 1,420-13 1,420-13 1,420-13 1,420-13 1,420-13 1,420-13 1,420-13 1,420-13 1,420-13 1,420-13 1,420-13 1,420-13 1,420-13 1,420-13 1,420-13 1,420-13 1,420-13 1,420-13 1,420-13 1,420-13 1,420-13 1,420-13 1,420-13 1,420-13 1,420-13 1,420-13 1,420-13 1,420-13 1,420-13 1,420-13 1,420-13 1,420-13 1,420-13 1,420-13 1,420-13 1,420-13 1,420-13 1,420-13 1,420-13 1,420-13 1,420-13 1,420-13 1,420-13 1,420-13 1,420-13 1,420-13 1,420-13 1,420-13 1,420-13 1,420-13 1,420-13 1,420-13 1,420-13 1,420-13 1,420-13 1,420-13 1,420-13 1,420-13 1,420-13 1,420-13 1,420-13 1,420-13 1,420-13 1,420-13 1,420-13 1,420-13 1,420-1	I	OFFICE OF BUTT	C DECEMBED		40.004.000	40.040.400
Adjusted Base						
18,793,5270 18,793,516 18,793,5270 18,793,516 43,466 43,466 43,466 43,466 43,466 43,466 43,466 43,466 43,466 43,466 43,466 43,466 43,466 43,466 43,466 43,466 43,466 43,466 43,466 43,466 43,466 43,466 43,466 43,466 43,466 43,466 43,466 43,466 43,466 43,466 43,466 43,466 43,466 43,466 43,466 43,466 43,466 43,466 43,466 43,466 43,466 43,466 43,466 43,466 43,466 43,466 43,466 43,466 43,466 43,466 43,466 43,466 43,466 43,466 43,466 43,466 43,466 43,466 43,466 43,466 43,466 43,466 43,466 43,466 43,466 43,466 43,466 43,466 43,466 43,466 43,466 43,466 43,466 43,466 43,466 43,466 43,466 43,466 43,466 43,466 43,466 43,466 43,466 43,466 43,466 43,466 43,466 43,466 43,466 43,466 43,466 43,466 43,466 43,466 43,466 43,466 43,466 43,466 43,466 43,466 43,466 43,466 43,466 43,466 43,466 43,466 43,466 43,466 43,466 43,466 43,466 43,466 43,466 43,466 43,466 43,466 43,466 43,466 43,466 43,466 43,466 43,466 43,466 43,466 43,466 43,466 43,466 43,466 43,466 43,466 43,466 43,466 43,466 43,466 43,466 43,466 43,466 43,466 43,466 43,466 43,466 43,466 43,466 43,466 43,466 43,466 43,466 43,466 43,466 43,466 43,466 43,466 43,466 43,466 43,466 43,466 43,466 43,466 43,466 43,466 43,466 43,466 43,466 43,466 43,466 43,466 43,466 43,466 43,466 43,466 43,466 43,466 43,466 43,466 43,466 43,466 43,466 43,466 43,466 43,466 43,466 43,466 43,466 43,466 43,466 43,466 43,466 43,466 43,466 43,466 43,466 43,466 43,466 43,466 43,466 43,466 43,466 43,466 43,466 43,466 43,466 43,466 43,466 43,466 43,466 43,466 43,466 43,466 43,466 43,466 43,466 43,466 43,466 43,466 43,466 43,466 43,466 43,466 43,466 43,466 43,466 4		Ongoir				
State Special Fund			Adjusted Base		18,978,726	18,837,372
NP6101 - Fixed Cost Workers Comp Management Program Alloc General Fund G.737 S.841				General Fund	18,935,270	18,793,916
NP6101 - Fixed Cost Workers Comp Management Program Alloc General Fund 6,737 5,841				State Special Fund	43,456	43,456
NP8101 - Increasing 4% Vacancy Savings to 7%					-,	,
NP8101 - Increasing 4% Vacancy Savings to 7%			NP6101 - Fixed Cost Workers Comp Management Program Alloc		6.737	5.841
NP8101 - Increasing 4% Vacancy Savings to 7% General Fund G340,477 G338,191 PL1 - Support of Increased Caseload F07,290 T03,230 PL7101 - Fuel Inflation Reduction General Fund G945 (1,085) PL9 - ITSD Fixed Cost PL Adjust General Fund G945 (1,085) PL9 - ITSD Fixed Cost PL Adjust General Fund G945 (1,085) PUBLIC SERVICE REGULATION PROG 3,768,013 3,483,032 PUBLIC SERVICE REGULATION PROG 3,768,013 3,483,032 PUBLIC SERVICE REGULATION PROG 3,768,013 3,483,032 PUBLIC SERVICE REGULATION PROG 3,783,016 3,483,032 PUBLIC SERVICE REGULATION PROG 3,768,013 3,483,032 PUBLIC SERVICE REGULATION PROG 3,783,016 3,483,032 PUBLIC SERVICE REGULATION PROG 3,483,032 PUBLIC SERVICE REGULATION PROG 3,783,013 3,483,032 PUBLIC SERVICE REGULATION PROG			14 of the Fixed Cost Workers Comp management Frogram Ands	Congred Fund		
PL1 - Support of Increased Caseload				General Fund	0,737	5,641
PL1 - Support of Increased Caseload			NP0404 1 1 40/14 0 1 4 70/		(0.40.4==)	(000 101)
PL1 - Support of Increased Caseload General Fund 707,290 703,230			NP8101 - Increasing 4% Vacancy Savings to 7%		(340,477)	(338,191)
PL7101 - Fuel Inflation Reduction (945) (1,085) (1,085)				General Fund	(340,477)	(338,191)
PL7101 - Fuel Inflation Reduction (945) (1,085) (1,085)						ĺ
PL7101 - Fuel Inflation Reduction (945) (1,085) (1,085)			PL1 - Support of Increased Caseload		707,290	703,230
PL7101 - Fuel Inflation Reduction General Fund				General Fund	707 290	
PL9-ITSD Fixed Cost PL Adjust 32,972 32,972 32,972 32,972 32,972 32,972 32,972 32,972 32,972 32,972 32,972 32,972 32,972 32,972 32,972 32,972 32,972 32,972 32,972 32,972 32,972 32,972 32,972 32,972 32,972 32,972 32,972 32,972 32,972 32,972 32,972 32,972 32,973 32,483,032 32,973 32,483,032 32,973 32,972 32,973 32,973 32,973 32,973 32,973 32,973 32,973 32,973 32,973 32,973 32,973 32,973 32,973 32,973 32,973 32,973 32,973 32,973 32,973 32,973 32,973 32,973 32,973 32,973 32,973 32,973 32,973 32,973 32,973 32,973 32,973 32,973 32,973 32,973 32,973 32,973 32,973 32,973 32,973 32,973 32,973 32,973 32,973 32,973 32,973 32,973 32,973 32,973 32,973 32,973 32,973 32,973 32,973 32,973 32,973 32,973 32,973 32,973 32,973 32,973 32,973 32,973 32,973 32,973 32,973 32,973 32,973 32,973 32,973 32,973 32,973 32,973 32,973 32,973 32,973 32,973 32,973 32,973 32,973 32,973 32,973 32,973 32,973 32,973 32,973 32,973 32,973 32,973 32,973 32,973 32,973 32,973 32,973 32,973 32,973 32,973 32,973 32,973 32,973 32,973 32,973 32,973 32,973 32,973 32,973 32,973 32,973 32,973 32,973 32,973 32,973 32,973 32,973 32,973 32,973 32,973 32,973 32,973 32,973 32,973 32,973 32,973 32,973 32,973 32,973 32,973 32,973 32,973 32,973 32,973 32,973 32,973 32,973 32,973 32,973 32,973 32,973 32,973 32,973 32,973 32,973 32,973 32,973 32,973 32,973 32,973 32,973 32,973 32,973 32,973 32,973 32,973 32,973 32,973 32,973 32,973 32,973 32,973 32,973 32,973 32,973 32,973 32,973 32,973 32,973 32,973 32,973 32,973 32,973 32,973 32,973 32,973 32,973 32,973 32,973 32,973 32,973 32,973 32,973 32,973 32,973 32,973 32,973 32,973 32,973				Contorair una	101,200	100,200
PL9-ITSD Fixed Cost PL Adjust 32,972 32,972 32,972 32,972 32,972 32,972 32,972 32,972 32,972 32,972 32,972 32,972 32,972 32,972 32,972 32,972 32,972 32,972 32,972 32,972 32,972 32,972 32,972 32,972 32,972 32,972 32,972 32,972 32,972 32,972 32,972 32,972 32,973 32,483,032 32,973 32,483,032 32,973 32,972 32,973 32,973 32,973 32,973 32,973 32,973 32,973 32,973 32,973 32,973 32,973 32,973 32,973 32,973 32,973 32,973 32,973 32,973 32,973 32,973 32,973 32,973 32,973 32,973 32,973 32,973 32,973 32,973 32,973 32,973 32,973 32,973 32,973 32,973 32,973 32,973 32,973 32,973 32,973 32,973 32,973 32,973 32,973 32,973 32,973 32,973 32,973 32,973 32,973 32,973 32,973 32,973 32,973 32,973 32,973 32,973 32,973 32,973 32,973 32,973 32,973 32,973 32,973 32,973 32,973 32,973 32,973 32,973 32,973 32,973 32,973 32,973 32,973 32,973 32,973 32,973 32,973 32,973 32,973 32,973 32,973 32,973 32,973 32,973 32,973 32,973 32,973 32,973 32,973 32,973 32,973 32,973 32,973 32,973 32,973 32,973 32,973 32,973 32,973 32,973 32,973 32,973 32,973 32,973 32,973 32,973 32,973 32,973 32,973 32,973 32,973 32,973 32,973 32,973 32,973 32,973 32,973 32,973 32,973 32,973 32,973 32,973 32,973 32,973 32,973 32,973 32,973 32,973 32,973 32,973 32,973 32,973 32,973 32,973 32,973 32,973 32,973 32,973 32,973 32,973 32,973 32,973 32,973 32,973 32,973 32,973 32,973 32,973 32,973 32,973 32,973 32,973 32,973 32,973 32,973 32,973 32,973 32,973 32,973 32,973 32,973 32,973 32,973 32,973 32,973 32,973 32,973 32,973 32,973 32,973 32,973 32,973 32,973 32,973 32,973 32,973 32,973 32,973 32,973 32,973 32,973 32,973 32,973 32,973 32,973			DI 7101 Eucl Inflation Poduction		(045)	(4.095)
PL9 - ITSD Fixed Cost PL Adjust 32,972 32,972 32,972 32,972 32,972 32,972 32,972 32,972 32,972 32,972 32,972 32,972 32,972 32,972 32,972 32,972 32,972 32,972 32,972 32,972 32,972 32,972 32,972 32,972 32,972 32,972 32,972 32,972 32,972 32,972 32,972 32,972 32,972 32,972 32,972 32,972 32,972 32,972 32,972 32,972 32,972 32,972 32,972 32,972 32,972 32,972 32,972 32,972 32,972 32,972 32,972 32,972 32,972 32,972 32,972 32,972 32,972 32,972 32,972 32,972 32,972 32,972 32,972 32,972 32,972 32,972 32,972 32,972 32,972 32,972 32,972 32,972 32,972 32,972 32,972 32,972 32,972 32,972 32,972 32,972 32,972 32,972 32,972 32,972 32,972 32,972 32,972 32,972 32,972 32,972 32,972 32,972 32,972 32,972 32,972 32,972 32,972 32,972 32,972 32,972 32,972 32,972 32,972 32,972 32,972 32,972 32,972 32,972 32,972 32,972 32,972 32,972 32,972 32,972 32,972 32,972 32,972 32,972 32,972 32,972 32,972 32,972 32,972 32,972 32,972 32,972 32,972 32,972 32,972 32,972 32,972 32,972 32,972 32,972 32,972 32,972 32,972 32,972 32,972 32,972 32,972 32,972 32,972 32,972 32,972 32,972 32,972 32,972 32,972 32,972 32,972 32,972 32,972 32,972 32,972 32,972 32,972 32,972 32,972 32,972 32,972 32,972 32,972 32,972 32,972 32,972 32,972 32,972 32,972 32,972 32,972 32,972 32,972 32,972 32,972 32,972 32,972 32,972 32,972 32,972 32,972 32,972 32,972 32,972 32,972 32,972 32,972 32,972 32,972 32,972 32,972 32,972 32,972 32,972 32,972 32,972 32,972 32,972 32,972 32,972 32,972 32,972 32,972 32,972 32,972 32,972 32,972 32,972 32,972 32,972 32,972 32,972 32,972 32,972 32,972 32,972 32,972 32,972 32,972 32,972 32,972 32,972 32,972 32,			FL/101 - Fuel Illiation Reduction			
Public Service Commission 32,972 32,972 32,972 32,972 32,972 32,972 32,873 3483,032 3768,013 3483,032 3768,013 3483,032 3768,013 3483,032 3768,013 3483,032 3768,013 3483,032 3768,013 3483,032 3768,013 3483,032 3768,013 3483,032 3768,013 3483,032 3768,013 3483,032 3768,013 3483,032 3768,013 3483,032 3768,013 3483,032 3768,013 3483,032 3768,013 3483,032 3768,013 3483,032 3768,013 3483,032 3768,013 3483,032 3768,013 3768,013 3483,032 3768,013 3483,032 3768,013 3483,032 3768,013 3483,032 3768,013 3483,032 3768,013 3483,032 3768,013 3483,032 3768,013 3768,013 3768,013 3768,013 3768,013 3768,013 3768,013 3768,013 3768,013 3768,013 3768,013 3768,013 3768,013 3768,013 3768,013 3768,013 3768,013 3768,013 3768,013 3768,013 3768,013 3768,013 3768,013 3768,013 3768,013 3768,013 3768,013 3768,013 3768,013 3768,013 3768,013 3768,013 3768,013 3768,013 3768,013 3768,013 3768,013 3768,013 3768,013 3768,013 3768,013 3768,013 3768,013 3768,013 3768,013 3768,013 3768,013 3768,013 3768,013 3768,013 3768,013 3768,013 3768,013 3768,013 3768,013 3768,013 3768,013 3768,013 3768,013 3768,013 3768,013 3768,013 3768,013 3768,013 3768,013 3768,013 3768,013 3768,013 3768,013 3768,013 3768,013 3768,013 3768,013 3768,013 3768,013 3768,013 3768,013 3768,013 3768,013 3768,013 3768,013 3768,013 3768,013 3768,013 3768,013 3768,013 3768,013 3768,013 3768,013 3768,013 3768,013 3768,013 3768,013 3768,013 3768,013 3768,013 3768,013 3768,013 3768,013 3768,013 3768,013 3768,013 3768,013 3768,013 3768,013 3768,013 3768,013 3768,013 3768,013 3768,013 3768,013 3768,013 3768,013 3768,013 3768,013 3768,013 3768,013 3768,013 3768,013 3768,013 3768,013 3768,013 3768,013 3768,013 3768,013 3768,0				General Fund	(945)	(1,085)
Public Service Commission 32,972 32,972 32,972 32,972 32,972 32,972 32,873 3483,032 3768,013 3483,032 3768,013 3483,032 3768,013 3483,032 3768,013 3483,032 3768,013 3483,032 3768,013 3483,032 3768,013 3483,032 3768,013 3483,032 3768,013 3483,032 3768,013 3483,032 3768,013 3483,032 3768,013 3483,032 3768,013 3483,032 3768,013 3483,032 3768,013 3483,032 3768,013 3483,032 3768,013 3483,032 3768,013 3483,032 3768,013 3768,013 3483,032 3768,013 3483,032 3768,013 3483,032 3768,013 3483,032 3768,013 3483,032 3768,013 3483,032 3768,013 3483,032 3768,013 3768,013 3768,013 3768,013 3768,013 3768,013 3768,013 3768,013 3768,013 3768,013 3768,013 3768,013 3768,013 3768,013 3768,013 3768,013 3768,013 3768,013 3768,013 3768,013 3768,013 3768,013 3768,013 3768,013 3768,013 3768,013 3768,013 3768,013 3768,013 3768,013 3768,013 3768,013 3768,013 3768,013 3768,013 3768,013 3768,013 3768,013 3768,013 3768,013 3768,013 3768,013 3768,013 3768,013 3768,013 3768,013 3768,013 3768,013 3768,013 3768,013 3768,013 3768,013 3768,013 3768,013 3768,013 3768,013 3768,013 3768,013 3768,013 3768,013 3768,013 3768,013 3768,013 3768,013 3768,013 3768,013 3768,013 3768,013 3768,013 3768,013 3768,013 3768,013 3768,013 3768,013 3768,013 3768,013 3768,013 3768,013 3768,013 3768,013 3768,013 3768,013 3768,013 3768,013 3768,013 3768,013 3768,013 3768,013 3768,013 3768,013 3768,013 3768,013 3768,013 3768,013 3768,013 3768,013 3768,013 3768,013 3768,013 3768,013 3768,013 3768,013 3768,013 3768,013 3768,013 3768,013 3768,013 3768,013 3768,013 3768,013 3768,013 3768,013 3768,013 3768,013 3768,013 3768,013 3768,013 3768,013 3768,013 3768,013 3768,013 3768,013 3768,013 3768,013 3768,013 3768,0						
Public Service Commission 3,768.013 3,483.032 3,738.013 3,483.032 3,738.013 3,483.032 3,738.013 3,483.032 3,738.013 3,483.032 3,738.016 3,337.676 3,339,830 5,327.076 3,339,830 5,327.076 3,339,830 5,327.076 5,329,830 5,327.077 3,319,425 5,327.077 3,337.271 3,319,425 5,327.077 3,337.271 3,319,425 5,327.077 3,337.271 3,319,425 5,327.077 3,337.271 3,319,425 5,327.077 3,337.271 3,319,425 5,327.077 3,337.271 3,319,425 5,327.077 3,337.271 3,319,425 5,327.077 3,327.271 3,329.271 3,329.271 3,329.271 3,329.271 3,329.271 3,329.271 3,329.271 3,329.271 3,329.271 3,329.271 3,329.271 3,329.271 3,329.271 3,329.271 3,329.271 3,329.271 3,329.271 3,329.271 3,329.271 3,329.271 3,329.271 3,329.271 3,329.271 3,329.271 3,329.271 3,329.271 3,329.271 3,329.271 3,329.271 3,329.271 3,329.271 3,329.271 3,329.271 3,329.271 3,329.271 3,329.271 3,329.271 3,329.271 3,329.271 3,329.271 3,329.271 3,329.271 3,329.271 3,329.271 3,329.271 3,329.271 3,329.271 3,329.271 3,329.271 3,329.271 3,329.271 3,329.271 3,329.271 3,329.271 3,329.271 3,329.271 3,329.271 3,329.271 3,329.271 3,329.271 3,329.271 3,329.271 3,329.271 3,329.271 3,329.271 3,329.271 3,329.271 3,329.271 3,329.271 3,329.271 3,329.271 3,329.271 3,329.271 3,329.271 3,329.271 3,329.271 3,329.271 3,329.271 3,329.271 3,329.271 3,329.271 3,329.271 3,329.271 3,329.271 3,329.271 3,329.271 3,329.271 3,329.271 3,329.271 3,329.271 3,329.271 3,329.271 3,329.271 3,329.271 3,329.271 3,329.271 3,329.271 3,329.271 3,329.271 3,329.271 3,329.271 3,329.271 3,329.271 3,229.271 3,229.271 3,229.271 3,229.271 3,229.271 3,229.271 3,229.271 3,229.271 3,229.271 3,229.271 3,229.271 3,229.271 3,229.271 3,229.271 3,229.271 3,229.271 3,229.271 3,229.271 3,229.271 3,229.271 3,229.271			PL9 - ITSD Fixed Cost PL Adjust		32,972	32,972
Public Service Commission 3,768.013 3,483.032 3,738.013 3,483.032 3,738.013 3,483.032 3,738.013 3,483.032 3,738.013 3,483.032 3,738.016 3,337.676 3,339,830 5,325.676 3,339,830 5,325.676 3,339,830 5,325.676 3,339,830 5,325.676 3,339,830 5,325.676 3,339,830 5,325.676 3,337,271 3,319,425 5,325.676 3,337,271 3,319,425 5,325.676 3,337,271 3,319,425 5,325.676 3,337,271 3,319,425 5,325.676 3,337,271 3,319,425 5,325.676 3,337,271 3,319,425 5,325.676 3,337,271 3,319,425 5,325.676 3,337,271 3,319,425 5,325.676 3,337,271 3,319,425 5,325.676 3,337,271 3,319,425 5,325.676 3,337,271 3,319,425 5,325.676 3,337,271 3,319,425 4,325.676 3,337,271 3,319,425 4,325.676 3,337,271 3,319,425 4,325.676 3,337,271 3,319,425 4,325.676 3,337,271 3,319,425 4,325.676 3,337,271 3,319,425 4,325.676 3,337,271 3,319,425 4,325.676 3,337,271 3,319,425 4,325.676 3,337,271 3,319,425 4,325.676 3,337,271 3,319,425 4,325.676 3,337,271 3,319,425 4,325.676 3,337,271 3,319,425 4,325.676 3,337,271 3,319,425 4,325.676 3,337,271 3,319,425 4,325.676 3,337,271 3,319,425 4,325.676 3,337,271 3,319,425 4,325.676 3,337,271 3,319,425 4,325.676 3,337,271 3,319,425 4,325.676 3,337,271 3,319,425 4,325.676 3,337,271 3,319,425 4,325.676 3,337,271 3,319,425 4,325.676 3,425.676 3,425.676 3,425.676 3,425.676 3,425.676 3,425.676 3,425.676 3,425.676 3,425.676 3,425.676 3,425.676 3,425.676 3,425.676 3,425.676 3,425.676 3,425.676 3,425.676 3,425.676 3,425.676 3,425.676 3,425.676 3,425.676 3,425.676 3,425.676 3,425.676 3,425.676 3,425.676 3,425.676 3,425.676 3,425.676 3,425.676 3,425.676 3,425.676 3,425.676 3,425.676 3,425.676 3,425.676 3,425.676 3,425.676 3,425.676 3,425.676 3,425.676 3,425.676 3,425.676 3,425.676 3,425.676 3,425.676 3,425.676				General Fund	32,972	32,972
PUBLIC SERVICE REGULATION PROG 3,788,013 3,483,032 3,483,032 3,483,032 3,483,032 3,483,032 3,483,032 3,483,032 3,483,032 3,483,032 3,483,032 3,483,032 3,483,032 3,483,032 3,483,032 3,483,032 3,483,032 3,483,032 3,483,032 3,483,032 3,483,032 3,483,032 3,483,032 3,483,032 3,483,032 3,483,032 3,483,032 3,483,032 3,483,032 3,483,032 3,483,032 3,483,032 3,483,032 3,483,032 3,483,032 3,483,032 3,483,032 3,483,032 3,483,032 3,483,032 3,483,032 3,483,032 3,483,032 3,483,032 3,483,032 3,483,032 3,483,032 3,483,032 3,483,032 3,483,032 3,483,032 3,483,032 3,483,032 3,483,032 3,483,032 3,483,032 3,483,032 3,483,032 3,483,032 3,483,032 3,483,032 3,483,032 3,483,032 3,483,032 3,483,032 3,483,032 3,483,032 3,483,032 3,483,032 3,483,032 3,483,032 3,483,032 3,483,032 3,483,032 3,483,032 3,483,032 3,483,032 3,483,032 3,483,032 3,483,032 3,483,032 3,483,032 3,483,032 3,483,032 3,483,032 3,483,032 3,483,032 3,483,032 3,483,032 3,483,032 3,483,032 3,483,032 3,483,032 3,483,032 3,483,032 3,483,032 3,483,032 3,483,032 3,483,032 3,483,032 3,483,032 3,483,032 3,483,032 3,483,032 3,483,032 3,483,032 3,483,032 3,483,032 3,483,032 3,483,032 3,483,032 3,483,032 3,483,032 3,483,032 3,483,032 3,483,032 3,483,032 3,483,032 3,483,032 3,483,032 3,483,032 3,483,032 3,483,032 3,483,032 3,483,032 3,483,032 3,483,032 3,483,032 3,483,032 3,483,032 3,483,032 3,483,032 3,483,032 3,483,032 3,483,032 3,483,032 3,483,032 3,483,032 3,483,032 3,483,032 3,483,032 3,483,032 3,483,032 3,483,032 3,483,032 3,483,032 3,483,032 3,483,032 3,483,032 3,485,032 3,485,032 3,485,032 3,485,032 3,485,032 3,485,032 3,485,032 3,485,032 3,485,032 3,485,032 3,485,032 3,485,032 3,485,032 3,485,032 3,485,032 3,485,032 3,485,032 3,485,032 3,485,0						
PUBLIC SERVICE REGULATION PROG 3,788,013 3,483,032 3,483,032 3,483,032 3,483,032 3,483,032 3,483,032 3,483,032 3,483,032 3,483,032 3,483,032 3,483,032 3,483,032 3,483,032 3,483,032 3,483,032 3,483,032 3,483,032 3,483,032 3,483,032 3,483,032 3,483,032 3,483,032 3,483,032 3,483,032 3,483,032 3,483,032 3,483,032 3,483,032 3,483,032 3,483,032 3,483,032 3,483,032 3,483,032 3,483,032 3,483,032 3,483,032 3,483,032 3,483,032 3,483,032 3,483,032 3,483,032 3,483,032 3,483,032 3,483,032 3,483,032 3,483,032 3,483,032 3,483,032 3,483,032 3,483,032 3,483,032 3,483,032 3,483,032 3,483,032 3,483,032 3,483,032 3,483,032 3,483,032 3,483,032 3,483,032 3,483,032 3,483,032 3,483,032 3,483,032 3,483,032 3,483,032 3,483,032 3,483,032 3,483,032 3,483,032 3,483,032 3,483,032 3,483,032 3,483,032 3,483,032 3,483,032 3,483,032 3,483,032 3,483,032 3,483,032 3,483,032 3,483,032 3,483,032 3,483,032 3,483,032 3,483,032 3,483,032 3,483,032 3,483,032 3,483,032 3,483,032 3,483,032 3,483,032 3,483,032 3,483,032 3,483,032 3,483,032 3,483,032 3,483,032 3,483,032 3,483,032 3,483,032 3,483,032 3,483,032 3,483,032 3,483,032 3,483,032 3,483,032 3,483,032 3,483,032 3,483,032 3,483,032 3,483,032 3,483,032 3,483,032 3,483,032 3,483,032 3,483,032 3,483,032 3,483,032 3,483,032 3,483,032 3,483,032 3,483,032 3,483,032 3,483,032 3,483,032 3,483,032 3,483,032 3,483,032 3,483,032 3,483,032 3,483,032 3,483,032 3,483,032 3,483,032 3,483,032 3,483,032 3,483,032 3,483,032 3,483,032 3,483,032 3,483,032 3,483,032 3,483,032 3,483,032 3,483,032 3,483,032 3,485,032 3,485,032 3,485,032 3,485,032 3,485,032 3,485,032 3,485,032 3,485,032 3,485,032 3,485,032 3,485,032 3,485,032 3,485,032 3,485,032 3,485,032 3,485,032 3,485,032 3,485,032 3,485,0		Public Service Commission			3.768.013	3,483,032
Adjusted Base			REGULATION PROG			
Adjusted Base						
Federal Fund State Special Fund 1,274 1,104 1,274 1,104 1,274 1,104 1,274 1,104 1,274 1,104 1,274 1,104 1,274 1,104 1,274 1,104 1,274 1,104 1,274 1,104 1,274 1,104 1,274 1,104 1,274 1,104 1,274 1,104 1,274 1,104 1,274 1,104 1,274 1,104 1,274 1,104 1,274 1,104 1,274 1,104 1,274 1,104 1,274 1,104 1,274 1,104 1,274 1,104 1,274 1,104 1,274 1,104 1,274 1,104 1,274 1,104 1,274 1,104 1,274 1,104 1,274 1,104 1,274 1,274 1,104 1,274 1,274 1,104 1,274 1,274 1,274 1,274 1,274 1,274 1,274 1,274 1,274 1,274 1,274 1,274 1,274 1,274 1,274 1,274 1,274 1,274 1,274 1,274 1,274 1,274 1,274 1,274 1,274 1,274 1,274 1,274 1,274 1,274 1,274 1,274 1,274 1,274 1,274 1,274 1,274 1,274 1,274 1,274 1,274 1,274 1,274 1,274 1,274 1,274 1,274 1,274 1,274 1,274 1,274 1,274 1,274 1,274 1,274 1,274 1,274 1,274 1,274 1,274 1,274 1,274 1,274 1,274 1,274 1,274 1,274 1,274 1,274 1,274 1,274 1,274 1,274 1,274 1,274 1,274 1,274 1,274 1,274 1,274 1,274 1,274 1,274 1,274 1,274 1,274 1,274 1,274 1,274 1,274 1,274 1,274 1,274 1,274 1,274 1,274 1,274 1,274 1,274 1,274 1,274 1,274 1,274 1,274 1,274 1,274 1,274 1,274 1,274 1,274 1,274 1,274 1,274 1,274 1,274 1,274 1,274 1,274 1,274 1,274 1,274 1,274 1,274 1,274 1,274 1,274 1,274 1,274 1,274 1,274 1,274 1,274 1,274 1,274 1,274 1,274 1,274 1,274 1,274 1,274 1,274 1,274 1,274 1,274 1,274 1,274 1,274 1,274 1,274 1,274 1,274 1,274 1,274 1,274 1,274 1,274 1,274 1,274 1,274 1,274 1,274 1,274 1,274 1,274 1,274 1,274 1,274 1,274 1,274 1,274 1,274 1,274 1,274 1,274 1,274 1,274 1,274 1,274 1,274 1,274 1,274 1,274 1,274 1,274 1,274 1,274 1,274 1,274 1,274 1,274 1,274 1,274 1,274 1,274 1,274 1,274 1,274 1,274 1,274 1,274 1,274 1,274 1,274 1,274 1,274 1,274 1,274 1,274 1,274 1,274 1,274 1,274 1,274 1,274 1,274 1,274 1,274 1,274 1,274 1,274 1,274 1,274 1,274 1,274 1,274 1,274 1,274 1,274 1,274 1,274 1,274 1,274 1,274 1,274 1,274 1,274 1,274 1,274 1,274 1,274 1,274 1,274 1,274 1,274 1,274 1,274 1,274 1,274 1,		Oligon				
State Special Fund 3,337,271 3,319,425			Aujusteu base	- · · · - ·		
NP6101 - Fixed Cost Workers Comp Mgmt Program Allocation						
NP8101 - Increasing 4% Vacancy Savings to 7%	I			State Special Fund	3,337,271	3,319,425
NP8101 - Increasing 4% Vacancy Savings to 7%						
NP8101 - Increasing 4% Vacancy Savings to 7% (69,776) (69,996)			NP6101 - Fixed Cost Workers Comp Mgmt Program Allocation		1,274	1,104
NP8101 - Increasing 4% Vacancy Savings to 7% (69,776) (69,996)				State Special Fund	1.274	1.104
Federal Fund State Special Fund 205,883 0					•	
Federal Fund State Special Fund 205,883 0			NP8101 - Increasing 4% Vacancy Savings to 7%		(69.776)	(69.996)
State Special Fund (69,314) (69,499)	I			Federal Fund		
PL1 - Pay Retirement Benefits - Bien 205,883 0 State Special Fund 205,883 0 PL4 - Request for Two FTE 170,322 170,353 State Special Fund 170,322 170,353 PL5 - Match Pipeline Safety Federal Award 12,500 12,500 Federal Fund 5,000 5,000 State Special Fund 7,500 7,500 PL6 - Building Rent/Maintain NRRI Membership 13,714 19,776 PL7 - Computer Replacement 31,955 0 PL9 - Travel 9,465 9,465 State Special Fund 9,465 9,465 OTO 35,000 0						
PL4 - Request for Two FTE				State Special Fund	(09,314)	(69,499)
PL4 - Request for Two FTE			DI 4 Per Petinement Denefite Die		005.000	_
PL4 - Request for Two FTE 170,322 170,353 State Special Fund 170,322 170,353 PL5 - Match Pipeline Safety Federal Award 12,500 12,500 5,000 5,000 5,000 5,000 7,500 7,500 7,500 7,500 7,500 7,500 7,500 7,500 7,500 7,500 7,500 7,500 7,500 7,500 7,500 7,500 7,500 7,500 7,500 7,500 7,500 7,500 7,500 7,500 7,500 7,500 7,500 7,500 7,500 7,500 7,500 7,500 7,500 7,500 7,500 7,500 7,500 7,500 7,500 7,500 7,500 7,500 7,500 7,500 7,500 7,500 7,500 7,500 7,500 7,500 7,500 7,500 7,500 7,500 7,500 7,500 7,500 7,500 7,500 7,500 7,500 7,500 7,500 7,500 7,500 7,500 7,500 7,500	I		rui - ray ketirement benefits - Bien	_		
State Special Fund 170,322 170,353				State Special Fund	205,883	0
State Special Fund 170,322 170,353						
PL5 - Match Pipeline Safety Federal Award 12,500 12,500 5,000 5,000 5,000 5,000 7,500 7,500 7,500 7,500 7,500 7,500 7,500 7,500 7,500 7,500 7,500 13,714 19,776 19,776 13,714 19,776 19,776 13,714 19,776 19,776 19,776 10,776 10,776 10,776 10,776 10,776 10,776 10,776 10,776 10,776 10,776 10,776 10,776 10,776 10,776 10,776 10,776 10,776 10,776 10,776 10,776 10,776 10,776 10,776 10,776 10,776 10,776 10,776 10,776 10,776 10,776 10,776 10,776 10,776 10,776 10,776 10,776 10,776 10,776 10,776 10,776 10,776 10,776 10,776 10,776 10,776 10,776 10,776 10,776 10,776 10,776 10,776 10,776 10,776 10,776 10,776 <th< td=""><td></td><td></td><td>PL4 - Request for Two FTE</td><td></td><td>170,322</td><td>170,353</td></th<>			PL4 - Request for Two FTE		170,322	170,353
PL5 - Match Pipeline Safety Federal Award 12,500 12,500 5,000 5,000 5,000 5,000 7,500 7,500 7,500 7,500 7,500 7,500 7,500 7,500 7,500 7,500 7,500 13,714 19,776 19,776 13,714 19,776 19,776 13,714 19,776 19,776 19,776 10,776 10,776 10,776 10,776 10,776 10,776 10,776 10,776 10,776 10,776 10,776 10,776 10,776 10,776 10,776 10,776 10,776 10,776 10,776 10,776 10,776 10,776 10,776 10,776 10,776 10,776 10,776 10,776 10,776 10,776 10,776 10,776 10,776 10,776 10,776 10,776 10,776 10,776 10,776 10,776 10,776 10,776 10,776 10,776 10,776 10,776 10,776 10,776 10,776 10,776 10,776 10,776 10,776 10,776 10,776 <th< td=""><td>I</td><td></td><td></td><td>State Special Fund</td><td>170,322</td><td>170,353</td></th<>	I			State Special Fund	170,322	170,353
Federal Fund 5,000 5,000 5,000 5tate Special Fund 7,500 7,500 7,500 7,500 7,500 7,500 7,500 7,500 13,714 19,776 13,714 19,776 13,714 19,776 13,714 19,776 13,714 19,776 13,714 19,776 13,714 19,776 13,714 19,776 13,714 19,776 13,714 19,776 13,714 19,776 13,714 19,776 13,714 19,776 13,714 19,776 13,714 19,776 13,714 19,776 13,714 19,776 13,714 19,776 13,714 19,776 13,714 19,776 13,714 19,776 13,714 19,776 13,714 19,776 13,714 19,776 13,714 19,776 13,714 19,776 13,714 19,776 13,714 19,776 13,714 19,776 13,714 19,776 13,714 19,776 13,714 19,776 13,714 19,776 13,714 19,776 13,714 19,776 13,714 19,776 13,714 19,776 13,714 19,776 13,714 19,776 13,714 19,776 13,714 19,776 13,714 19,776 13,714 19,776 13,714 19,776 13,714 19,776 13,714 19,776 13,714 19,776 13,714 19,776 13,714 19,776 13,714 19,776 13,714 19,776 13,714 19,776 13,714 19,776 13,714 19,776 13,714 19,776 13,714 19,776 13,714 19,776 13,714 19,776 13,714 19,776 13,714 19,776 13,714 19,776 13,714 19,776 13,714 19,776 13,714 19,776 13,714 19,776 13,714 19,776 13,714 19,776 13,714 19,776 13,714 19,776 13,714 19,776 13,714 19,776 13,714 19,776 13,714 19,776 13,714 19,776 13,714 19,776 13,714 19,776 13,714 19,776 13,714 19,776 13,714 19,776 13,714 19,776 13,714 19,776 13,714 19,776 13,714 19,776 13,714 19,776 13,714 19,776 13,714 19,776 13,714 19,776 13,714 19,776 13,714 19,776 13,714 19,776 13,714 19,776 13,714 19,776 13,714 13,714 19,776 13,714 13,714 13,714 13,714 13,714 13,714 13,714 13,714 13,714 13,714 13,714 13,714 13,714 13,714 13,714 13,714 13,714 13,714 13,714 13,714 13,714 13,714 13,714 13,714 13,714 13,714 13,	I				*-	-,
Federal Fund 5,000 5,000 5,000 5tate Special Fund 7,500 7,500 7,500 7,500 7,500 7,500 7,500 7,500 13,714 19,776 13,714 19,776 13,714 19,776 13,714 19,776 13,714 19,776 13,714 19,776 13,714 19,776 13,714 19,776 13,714 19,776 13,714 19,776 13,714 19,776 13,714 19,776 13,714 19,776 13,714 19,776 13,714 19,776 13,714 19,776 13,714 19,776 13,714 19,776 13,714 19,776 13,714 19,776 13,714 19,776 13,714 19,776 13,714 19,776 13,714 19,776 13,714 19,776 13,714 19,776 13,714 19,776 13,714 19,776 13,714 19,776 13,714 19,776 13,714 19,776 13,714 19,776 13,714 19,776 13,714 19,776 13,714 19,776 13,714 19,776 13,714 19,776 13,714 19,776 13,714 19,776 13,714 19,776 13,714 19,776 13,714 19,776 13,714 19,776 13,714 19,776 13,714 19,776 13,714 19,776 13,714 19,776 13,714 19,776 13,714 19,776 13,714 19,776 13,714 19,776 13,714 19,776 13,714 19,776 13,714 19,776 13,714 19,776 13,714 19,776 13,714 19,776 13,714 19,776 13,714 19,776 13,714 19,776 13,714 19,776 13,714 19,776 13,714 19,776 13,714 19,776 13,714 19,776 13,714 19,776 13,714 19,776 13,714 19,776 13,714 19,776 13,714 19,776 13,714 19,776 13,714 19,776 13,714 19,776 13,714 19,776 13,714 19,776 13,714 19,776 13,714 19,776 13,714 19,776 13,714 19,776 13,714 19,776 13,714 19,776 13,714 19,776 13,714 19,776 13,714 19,776 13,714 19,776 13,714 19,776 13,714 19,776 13,714 19,776 13,714 19,776 13,714 19,776 13,714 19,776 13,714 19,776 13,714 13,714 19,776 13,714 13,714 13,714 13,714 13,714 13,714 13,714 13,714 13,714 13,714 13,714 13,714 13,714 13,714 13,714 13,714 13,714 13,714 13,714 13,714 13,714 13,714 13,714 13,714 13,714 13,714 13,	I		PL5 - Match Pipeline Safety Federal Award		12.500	12.500
State Special Fund 7,500 7,500				Federal Fund		
PL6 - Building Rent/Maintain NRRI Membership 13,714 19,776 State Special Fund 13,714 19,776 PL7 - Computer Replacement 31,955 0 State Special Fund 31,955 0 PL9 - Travel 9,465 9,465 State Special Fund 9,465 9,465 OTO 35,000 0						
State Special Fund 13,714 19,776 PL7 - Computer Replacement 31,955 0 State Special Fund 31,955 0 PL9 - Travel 9,465 9,465 State Special Fund 9,465 9,465 OTO 35,000 0	I			State Special Fund	1,500	7,500
State Special Fund 13,714 19,776 PL7 - Computer Replacement 31,955 0 State Special Fund 31,955 0 PL9 - Travel 9,465 9,465 State Special Fund 9,465 9,465 OTO 35,000 0	I		DLC Building Book/Maintain NDDI Month and the		40.744	40 770
PL7 - Computer Replacement 31,955 0 State Special Fund 31,955 0 PL9 - Travel 9,465 9,465 State Special Fund 9,465 9,465 OTO 35,000 0			rLo - Building Kent/Maintain NKKI Membership			
State Special Fund 31,955 0 PL9 - Travel 9,465 9,465 9,465 9,465 9,465 9,465 9,465 9,465 9,465 9,465 9,465 9,465 9,465 9,465 9,465 9,465 9,465 9,465 9,465 9,465 9,465 9,465 9,465 9,465 9,465 9,465 9,465 9,465 9,465 9,465 9,465 9,465 9,465 9,465 9,465 9,465 9,465 9,465 9,465 9,465 9,465 9,465 9,465 9,465 9,465 9,465 9,465 9,465 9,465 9,465 9,465 9,465 9,465 9,465 9,465 9,465 9,465 9,465 9,465 9,465 9,465 9,465 9,465 9,465 9,465 9,465 9,465 9,465 9,465 9,465 9,465 9,465 9,465 9,465 9,465 9,465 9,465 9,465 9,465 9,465 9,465 9,465 <				State Special Fund	13,714	19,776
State Special Fund 31,955 0 PL9 - Travel 9,465 9,465 9,465 9,465 9,465 9,465 9,465 9,465 9,465 9,465 9,465 9,465 9,465 9,465 9,465 9,465 9,465 9,465 9,465 9,465 9,465 9,465 9,465 9,465 9,465 9,465 9,465 9,465 9,465 9,465 9,465 9,465 9,465 9,465 9,465 9,465 9,465 9,465 9,465 9,465 9,465 9,465 9,465 9,465 9,465 9,465 9,465 9,465 9,465 9,465 9,465 9,465 9,465 9,465 9,465 9,465 9,465 9,465 9,465 9,465 9,465 9,465 9,465 9,465 9,465 9,465 9,465 9,465 9,465 9,465 9,465 9,465 9,465 9,465 9,465 9,465 9,465 9,465 9,465 9,465 9,465 9,465 <	I					
State Special Fund 31,955 0 PL9 - Travel 9,465 9,465 9,465 9,465 9,465 9,465 9,465 9,465 9,465 9,465 9,465 9,465 9,465 9,465 9,465 9,465 9,465 9,465 9,465 9,465 9,465 9,465 9,465 9,465 9,465 9,465 9,465 9,465 9,465 9,465 9,465 9,465 9,465 9,465 9,465 9,465 9,465 9,465 9,465 9,465 9,465 9,465 9,465 9,465 9,465 9,465 9,465 9,465 9,465 9,465 9,465 9,465 9,465 9,465 9,465 9,465 9,465 9,465 9,465 9,465 9,465 9,465 9,465 9,465 9,465 9,465 9,465 9,465 9,465 9,465 9,465 9,465 9,465 9,465 9,465 9,465 9,465 9,465 9,465 9,465 9,465 9,465 <	I		PL7 - Computer Replacement		31.955	0
PL9 - Travel 9,465 9,465 State Special Fund 9,465 9,465 OTO 35,000 0	I			State Special Fund		
State Special Fund 9,465 9,465 OTO 35,000 0	I			Ciaio Opcolar i unu	01,000	U
State Special Fund 9,465 9,465 OTO 35,000 0	I		DI 0. Traval		0.465	0.405
OTO 35,000 0	I		FL3 - ITAVEI			
	I			State Special Fund	9,465	9,465
				_		
PL10 - Broadcast PSC hearings - OTO 35,000 0	I	<u>о</u> то				
· · · · · · · · · · · · · · · · · · ·	I		PL10 - Broadcast PSC hearings - OTO			

		HB 2 Detailed Agency Budgets			
Section	Agency Program OTO	DP Name	Fund Type	FY 2010	FY 2011
			State Special Fund	35,000	0
E - Education	on			1,101,764,586	1,125,369,531
<u> </u>	Board of Public Education			411,759	413,889
	ADMINISTRATION Ongoir	ng .		411,759 411,759	413,889 413,889
	Oligon	Adjusted Base		401,529	401,838
			General Fund	218,977	219,703
			State Special Fund	182,552	182,135
		NP1 - In-State Travel		1,799	3,638
			General Fund	1,799	3,638
		ND 1700 N 0 1			
		NP3 - ITSD New Services	General Fund	6,994 3,497	6,994 3,497
			State Special Fund	3,497	3,497
			·		
		NP6101 - Fixed Cost Workers Comp Mgmt Pgm	Cananal Front	137	119
			General Fund	137	119
		PL2 - Per Diem		1,300	1,300
			General Fund	1,300	1,300
	Commissioner of Illahar E.	reation	1	256 252 002	260 476 040
I -	Commissioner of Higher Edu ADMINISTRATION			256,353,983 2,878,501	260,176,948 2,838,796
	Ongoir			2,878,501	2,838,796
		Adjusted Base		2,704,468	2,663,371
			Federal Fund	272,441 2,341,213	267,491
			General Fund Proprietary	2,341,213 90,814	2,306,717 89,163
			.,,		
		NP102 - Information Resources, Planning, and Communication		125,000	125,000
			General Fund	125,000	125,000
		NP8101 - Increasing 4% Vacancy Savings to 7%		(62,898)	(62,944)
			General Fund	(62,898)	(62,944)
		DI 402 Pout Insurance		E4 400	EC 052
		PL103 - Rent Increase	General Fund	54,420 54,420	56,053 56,053
			Ochiciai i ana	04,420	30,033
		PL104 - Distance Learning Assistance		58,014	57,893
			Canada Fund	58,014	
			General Fund	36,014	57,893
		PL7101 - Fuel Inflation Reduction	General Fund		
		PL7101 - Fuel Inflation Reduction	Federal Fund	(503) (58)	57,893 (577) (67)
		PL7101 - Fuel Inflation Reduction	Federal Fund General Fund	(503) (58) (426)	(577) (67) (488)
		PL7101 - Fuel Inflation Reduction	Federal Fund	(503) (58)	(577) (67)
	APPROPRIATION		Federal Fund General Fund	(503) (58) (426)	(577) (67) (488)
	APPROPRIATION Ongoir	DISTRIBUTION ag	Federal Fund General Fund	(503) (58) (426) (19) 177,241,959 177,241,959	(577) (67) (488) (22) 177,748,240 177,748,240
		DISTRIBUTION	Federal Fund General Fund Proprietary	(503) (58) (426) (19) 177,241,959 177,241,959 165,546,241	(577) (67) (488) (22) 177,748,240 177,748,240 165,546,241
		DISTRIBUTION ag	Federal Fund General Fund Proprietary General Fund	(503) (58) (426) (19) 177,241,959 177,241,959 165,546,241 147,491,080	(577) (67) (488) (22) 177,748,240 177,748,240 165,546,241 147,491,080
		DISTRIBUTION ag	Federal Fund General Fund Proprietary	(503) (58) (426) (19) 177,241,959 177,241,959 165,546,241	(577) (67) (488) (22) 177,748,240 177,748,240 165,546,241
		DISTRIBUTION ag	Federal Fund General Fund Proprietary General Fund State Special Fund	(503) (58) (426) (19) 177,241,959 177,241,959 165,546,241 147,491,080 18,055,161 (1,947,315)	(577) (67) (488) (22) 177,748,240 177,748,240 165,546,241 147,491,080 18,055,161 (1,949,395)
		DISTRIBUTION ng Adjusted Base	Federal Fund General Fund Proprietary General Fund	(503) (58) (426) (19) 177,241,959 177,241,959 165,546,241 147,491,080 18,055,161	(577) (67) (488) (22) 177,748,240 177,748,240 165,546,241 147,491,080 18,055,161
		DISTRIBUTION ng Adjusted Base	Federal Fund General Fund Proprietary General Fund State Special Fund	(503) (58) (426) (19) 177,241,959 177,241,959 165,546,241 147,491,080 18,055,161 (1,947,315) (1,947,315)	(577) (67) (488) (22) 177,748,240 177,748,240 165,546,241 147,491,080 18,055,161 (1,949,395)
		DISTRIBUTION 19 Adjusted Base NP8101 - Increasing 4% Vacancy Savings to 7%	Federal Fund General Fund Proprietary General Fund State Special Fund	(503) (58) (426) (19) 177,241,959 177,241,959 165,546,241 147,491,080 18,055,161 (1,947,315)	(577) (67) (488) (22) 177,748,240 177,748,240 165,546,241 147,491,080 18,055,161 (1,949,395) (1,949,395)
		DISTRIBUTION 19 Adjusted Base NP8101 - Increasing 4% Vacancy Savings to 7% NP950 - Reduce State Funding - Educational Units	Federal Fund General Fund Proprietary General Fund State Special Fund General Fund	(503) (58) (426) (19) 177,241,959 177,241,959 165,546,241 147,491,080 18,055,161 (1,947,315) (1,947,315) (2,278,514) (2,278,514)	(577) (67) (488) (22) 177,748,240 177,748,240 165,546,241 147,491,080 18,055,161 (1,949,395) (1,949,395) (3,056,093) (3,056,093)
		DISTRIBUTION 19 Adjusted Base NP8101 - Increasing 4% Vacancy Savings to 7%	Federal Fund General Fund Proprietary General Fund State Special Fund General Fund	(503) (58) (426) (19) 177,241,959 177,241,959 165,546,241 147,491,080 18,055,161 (1,947,315) (1,947,315) (2,278,514) (2,278,514) (237,342)	(577) (67) (488) (22) 177,748,240 177,748,240 165,546,241 147,491,080 18,055,161 (1,949,395) (1,949,395) (3,056,093) (3,056,093)
		DISTRIBUTION 19 Adjusted Base NP8101 - Increasing 4% Vacancy Savings to 7% NP950 - Reduce State Funding - Educational Units	Federal Fund General Fund Proprietary General Fund State Special Fund General Fund	(503) (58) (426) (19) 177,241,959 177,241,959 165,546,241 147,491,080 18,055,161 (1,947,315) (1,947,315) (2,278,514) (2,278,514)	(577) (67) (488) (22) 177,748,240 177,748,240 165,546,241 147,491,080 18,055,161 (1,949,395) (1,949,395) (3,056,093) (3,056,093)
		DISTRIBUTION 19 Adjusted Base NP8101 - Increasing 4% Vacancy Savings to 7% NP950 - Reduce State Funding - Educational Units	Federal Fund General Fund Proprietary General Fund State Special Fund General Fund General Fund General Fund	(503) (58) (426) (19) 177,241,959 177,241,959 165,546,241 147,491,080 18,055,161 (1,947,315) (1,947,315) (2,278,514) (2,278,514) (237,342)	(577) (67) (488) (22) 177,748,240 165,546,241 147,491,080 18,055,161 (1,949,395) (1,949,395) (3,056,093) (3,056,093) (309,823) (816,039)
		DISTRIBUTION 19 Adjusted Base NP8101 - Increasing 4% Vacancy Savings to 7% NP950 - Reduce State Funding - Educational Units NP960 - Eliminate increase for Administrative Assessments	Federal Fund General Fund Proprietary General Fund State Special Fund General Fund	(503) (58) (426) (19) 177,241,959 177,241,959 165,546,241 147,491,080 18,055,161 (1,947,315) (1,947,315) (2,278,514) (2,278,514) (2,278,514)	(577) (67) (488) (22) 177,748,240 165,546,241 147,491,080 18,055,161 (1,949,395) (1,949,395) (3,056,093) (3,056,093) (309,823)
		DISTRIBUTION 19 Adjusted Base NP8101 - Increasing 4% Vacancy Savings to 7% NP950 - Reduce State Funding - Educational Units NP960 - Eliminate increase for Administrative Assessments NP970 - Remove Present Law Pay Increases	Federal Fund General Fund Proprietary General Fund State Special Fund General Fund General Fund General Fund	(503) (58) (426) (19) 177,241,959 177,241,959 165,546,241 147,491,080 18,055,161 (1,947,315) (1,947,315) (2,278,514) (2,278,514) (237,342) (237,342) (441,755)	(577) (67) (488) (22) 177,748,240 177,748,241 147,491,080 18,055,161 (1,949,395) (1,949,395) (3,056,093) (3,056,093) (309,823) (309,823) (816,039) (816,039)
		DISTRIBUTION 19 Adjusted Base NP8101 - Increasing 4% Vacancy Savings to 7% NP950 - Reduce State Funding - Educational Units NP960 - Eliminate increase for Administrative Assessments	Federal Fund General Fund Proprietary General Fund State Special Fund General Fund General Fund General Fund	(503) (58) (426) (19) 177,241,959 177,241,959 165,546,241 147,491,080 18,055,161 (1,947,315) (1,947,315) (2,278,514) (2,278,514) (237,342) (237,342) (441,755)	(577) (67) (488) (22) 177,748,240 165,546,241 147,491,080 18,055,161 (1,949,395) (1,949,395) (3,056,093) (3,056,093) (309,823) (816,039)
		DISTRIBUTION 19 Adjusted Base NP8101 - Increasing 4% Vacancy Savings to 7% NP950 - Reduce State Funding - Educational Units NP960 - Eliminate increase for Administrative Assessments NP970 - Remove Present Law Pay Increases PL7101 - Fuel Inflation Reduction	Federal Fund General Fund Proprietary General Fund State Special Fund General Fund General Fund General Fund	(503) (58) (426) (19) 177,241,959 177,241,959 165,546,241 147,491,080 18,055,161 (1,947,315) (2,278,514) (2,278,514) (237,342) (237,342) (441,755) (441,755) (15,886)	(577) (67) (488) (22) 177,748,240 177,748,240 165,546,241 147,491,080 18,055,161 (1,949,395) (3,056,093) (3,056,093) (309,823) (309,823) (816,039) (816,039) (37,263)
		DISTRIBUTION 19 Adjusted Base NP8101 - Increasing 4% Vacancy Savings to 7% NP950 - Reduce State Funding - Educational Units NP960 - Eliminate increase for Administrative Assessments NP970 - Remove Present Law Pay Increases	Federal Fund General Fund Proprietary General Fund State Special Fund General Fund General Fund General Fund General Fund	(503) (58) (426) (19) 177,241,959 177,241,959 165,546,241 147,491,080 18,055,161 (1,947,315) (1,947,315) (2,278,514) (2,278,514) (237,342) (237,342) (441,755) (441,755) (15,886) (15,886)	(577) (67) (488) (22) 177,748,240 177,748,240 165,546,241 147,491,080 18,055,161 (1,949,395) (3,056,093) (3,056,093) (309,823) (309,823) (816,039) (816,039) (37,263) (37,263)
		DISTRIBUTION 19 Adjusted Base NP8101 - Increasing 4% Vacancy Savings to 7% NP950 - Reduce State Funding - Educational Units NP960 - Eliminate increase for Administrative Assessments NP970 - Remove Present Law Pay Increases PL7101 - Fuel Inflation Reduction	Federal Fund General Fund Proprietary General Fund State Special Fund General Fund General Fund General Fund	(503) (58) (426) (19) 177,241,959 177,241,959 165,546,241 147,491,080 18,055,161 (1,947,315) (2,278,514) (2,278,514) (237,342) (237,342) (441,755) (441,755) (15,886)	(577) (67) (488) (22) 177,748,240 177,748,240 165,546,241 147,491,080 18,055,161 (1,949,395) (3,056,093) (3,056,093) (309,823) (309,823) (816,039) (816,039) (37,263)
		DISTRIBUTION 19 Adjusted Base NP8101 - Increasing 4% Vacancy Savings to 7% NP950 - Reduce State Funding - Educational Units NP960 - Eliminate increase for Administrative Assessments NP970 - Remove Present Law Pay Increases PL7101 - Fuel Inflation Reduction	Federal Fund General Fund Proprietary General Fund State Special Fund General Fund General Fund General Fund General Fund	(503) (58) (426) (19) 177,241,959 177,241,959 165,546,241 147,491,080 18,055,161 (1,947,315) (1,947,315) (2,278,514) (2,278,514) (237,342) (237,342) (441,755) (441,755) (15,886) (15,886)	(577) (67) (488) (22) 177,748,240 177,748,240 165,546,241 147,491,080 18,055,161 (1,949,395) (3,056,093) (3,056,093) (309,823) (309,823) (816,039) (816,039) (37,263) (37,263)
		DISTRIBUTION 19 Adjusted Base NP8101 - Increasing 4% Vacancy Savings to 7% NP950 - Reduce State Funding - Educational Units NP960 - Eliminate increase for Administrative Assessments NP970 - Remove Present Law Pay Increases PL7101 - Fuel Inflation Reduction PL9015 - Motorcycle Safety (Northern)	Federal Fund General Fund Proprietary General Fund State Special Fund General Fund	(503) (58) (426) (19) 177,241,959 177,241,959 165,546,241 147,491,080 18,055,161 (1,947,315) (2,278,514) (2,278,514) (2,37,342) (237,342) (441,755) (441,755) (15,886) (15,886) 55,000 55,000 11,696,883 11,624,835	(577) (677) (488) (22) 177,748,240 177,748,240 165,546,241 147,491,080 18,055,161 (1,949,395) (3,056,093) (3,056,093) (309,823) (309,823) (816,039) (37,263) (37,263) 55,000 11,696,883 11,624,835
		DISTRIBUTION 19 Adjusted Base NP8101 - Increasing 4% Vacancy Savings to 7% NP950 - Reduce State Funding - Educational Units NP960 - Eliminate increase for Administrative Assessments NP970 - Remove Present Law Pay Increases PL7101 - Fuel Inflation Reduction PL9015 - Motorcycle Safety (Northern)	General Fund General Fund Proprietary General Fund State Special Fund General Fund General Fund General Fund General Fund State Special Fund	(503) (58) (58) (426) (19) 177,241,959 177,241,959 165,546,241 147,491,080 18,055,161 (1,947,315) (1,947,315) (2,278,514) (2,278,514) (237,342) (237,342) (441,755) (441,755) (15,886) (15,886) 55,000 55,000 11,696,883	(577) (677) (488) (22) 177,748,240 177,748,240 165,546,241 147,491,080 18,055,161 (1,949,395) (3,056,093) (3,056,093) (309,823) (309,823) (816,039) (816,039) (37,263) (37,263) (55,000 55,000
		DISTRIBUTION 19 Adjusted Base NP8101 - Increasing 4% Vacancy Savings to 7% NP950 - Reduce State Funding - Educational Units NP960 - Eliminate increase for Administrative Assessments NP970 - Remove Present Law Pay Increases PL7101 - Fuel Inflation Reduction PL9015 - Motorcycle Safety (Northern) PL902 - Adjust Funding to the 2009 Level of State Support	Federal Fund General Fund Proprietary General Fund State Special Fund General Fund	(503) (58) (58) (426) (19) 177,241,959 177,241,959 165,546,241 147,491,080 18,055,161 (1,947,315) (1,947,315) (2,278,514) (2,278,514) (237,342) (237,342) (441,755) (441,755) (15,886) (15,886) 55,000 55,000 11,696,883 11,624,835 72,048	(577) (677) (677) (488) (22) 177,748,240 177,748,240 165,546,241 147,491,080 18,055,161 (1,949,395) (3,056,093) (3,056,093) (309,823) (309,823) (816,039) (37,263) (37,263) (37,263) 55,000 55,000 11,696,883 11,624,835 72,048
		DISTRIBUTION 19 Adjusted Base NP8101 - Increasing 4% Vacancy Savings to 7% NP950 - Reduce State Funding - Educational Units NP960 - Eliminate increase for Administrative Assessments NP970 - Remove Present Law Pay Increases PL7101 - Fuel Inflation Reduction PL9015 - Motorcycle Safety (Northern)	Federal Fund General Fund Proprietary General Fund State Special Fund General Fund	(503) (58) (426) (19) 177,241,959 177,241,959 165,546,241 147,491,080 18,055,161 (1,947,315) (2,278,514) (2,278,514) (2,37,342) (237,342) (441,755) (441,755) (15,886) (15,886) 55,000 55,000 11,696,883 11,624,835	(577) (677) (488) (22) 177,748,240 177,748,240 165,546,241 147,491,080 18,055,161 (1,949,395) (3,056,093) (3,056,093) (309,823) (309,823) (816,039) (37,263) (37,263) 55,000 11,696,883 11,624,835
		DISTRIBUTION 19 Adjusted Base NP8101 - Increasing 4% Vacancy Savings to 7% NP950 - Reduce State Funding - Educational Units NP960 - Eliminate increase for Administrative Assessments NP970 - Remove Present Law Pay Increases PL7101 - Fuel Inflation Reduction PL9015 - Motorcycle Safety (Northern) PL902 - Adjust Funding to the 2009 Level of State Support	General Fund General Fund State Special Fund General Fund State Special Fund	(503) (58) (426) (19) 177,241,959 177,241,959 165,546,241 147,491,080 18,055,161 (1,947,315) (2,278,514) (2,278,514) (2,278,514) (237,342) (441,755) (441,755) (15,886) (15,886) (15,886) 11,696,883 11,624,835 72,048 4,864,647 4,864,647	(577) (677) (677) (488) (22) 1777,748,240 165,546,241 147,491,080 18,055,161 (1,949,395) (3,056,093) (3,056,093) (309,823) (309,823) (816,039) (816,039) (37,263) (55,000 55,000 11,696,883 11,624,835 72,048 6,618,729
		DISTRIBUTION 19 Adjusted Base NP8101 - Increasing 4% Vacancy Savings to 7% NP950 - Reduce State Funding - Educational Units NP960 - Eliminate increase for Administrative Assessments NP970 - Remove Present Law Pay Increases PL7101 - Fuel Inflation Reduction PL9015 - Motorcycle Safety (Northern) PL902 - Adjust Funding to the 2009 Level of State Support	General Fund General Fund State Special Fund General Fund State Special Fund General Fund General Fund	(503) (58) (426) (19) 177,241,959 177,241,959 165,546,241 147,491,080 18,055,161 (1,947,315) (2,278,514) (2,278,514) (2,278,514) (237,342) (237,342) (441,755) (417,755) (15,886) (15,886) 55,000 11,696,883 11,624,835 72,048 4,864,647 4,864,647	(577) (677) (677) (488) (22) 1777,748,240 165,546,241 147,491,080 18,055,161 (1,949,395) (3,056,093) (309,823) (309,823) (309,823) (816,039) (816,039) (37,263) 55,000 55,000 11,696,883 11,624,835 72,048 6,618,729 6,618,729
		DISTRIBUTION 19 Adjusted Base NP8101 - Increasing 4% Vacancy Savings to 7% NP950 - Reduce State Funding - Educational Units NP960 - Eliminate increase for Administrative Assessments NP970 - Remove Present Law Pay Increases PL7101 - Fuel Inflation Reduction PL9015 - Motorcycle Safety (Northern) PL902 - Adjust Funding to the 2009 Level of State Support	General Fund General Fund State Special Fund General Fund State Special Fund	(503) (58) (426) (19) 177,241,959 177,241,959 165,546,241 147,491,080 18,055,161 (1,947,315) (2,278,514) (2,278,514) (2,278,514) (237,342) (441,755) (441,755) (15,886) (15,886) (15,886) 11,696,883 11,624,835 72,048 4,864,647 4,864,647	(577) (677) (677) (488) (22) 1777,748,240 165,546,241 147,491,080 18,055,161 (1,949,395) (3,056,093) (3,056,093) (309,823) (309,823) (816,039) (816,039) (37,263) (55,000 55,000 11,696,883 11,624,835 72,048 6,618,729

Section	Agency	Program OTO	DP Name	Fund Type	FY 2010	FY 2011
		BOARD OF REGE	NTS-ADMIN		48,894	51,367
		Ongoi			48,894	51,367
			Adjusted Base	General Fund	40,553 40,553	40,596 40,596
				General Fund	40,000	
			PL1301 - Board of Regents Per Diem	Conoral Fund	6,300	6,300
				General Fund	6,300	6,300
			PL1302 - Board of Regents Mileage		2,041	4,471
				General Fund	2,041	4,471
		COMMUNITY COL	LEGE ASSISTANCE		9,357,033	9,381,679
		Ongoi			9,357,033	9,381,679
			Adjusted Base	General Fund	8,710,093 8,710,093	8,710,093 8,710,093
				Contrain and		
			NP405 - Reduce State Funding - Community Colleges	Consel Fred	(68,609)	(134,005)
				General Fund	(68,609)	(134,005)
			PL401 - Audit Costs		40,751	0
				General Fund	40,751	0
			PL403 - Increase Funding to Cover the Costs of Present Law		674,798	805,591
				General Fund	674,798	805,591
		GUARANTEED ST	UDENT LOAN PGM		39,331,257	43,248,516
		Ongoi			39,331,257	43,248,516
			Adjusted Base	F. J. 15 1	31,858,785	31,846,316
				Federal Fund	31,858,785	31,846,316
			NP8101 - Increasing 4% Vacancy Savings to 7%		(90,011)	(90,254)
				Federal Fund	(90,011)	(90,254)
			PL1201 - Loan Servicing Costs Increase		524,019	618,697
			<u> </u>	Federal Fund	524,019	618,697
			PL1202 - Increased Collection Costs		2,655,516	3,637,816
			r E1202 - Increased Conection Costs	Federal Fund	2,655,516	3,637,816
			PL1203 - Increased Claims Payments	Federal Fund	4,383,000 4,383,000	7,236,000 7,236,000
				r cacrair and	4,303,000	7,230,000
			PL7101 - Fuel Inflation Reduction		(52)	(59)
				Federal Fund	(52)	(59)
		IMPROVING TEAC	HER QUALITY		223,789	223,795
		Ongoi	ng Adjusted Base		223,789 223,789	223,795 223,795
			Aujusteu base	Federal Fund	223,789	223,795
		STUDENT ASSIST Ongoin			13,437,122 13,437,122	13,964,048 13,964,048
		Oligon	Adjusted Base		11,233,905	11,233,931
				Federal Fund	193,306	193,306
				General Fund State Special Fund	10,948,877 91,722	10,948,880 91,745
			NP8101 - Increasing 4% Vacancy Savings to 7%	General Fund	(2,639) (953)	(2,639) (953)
				State Special Fund	(1,686)	(1,686)
			DI 200 Pant Ingress	•		
			PL200 - Rent Increase	State Special Fund	884 884	910 910
				State openial i unu		
			PL201 - WICHE/WWAMI/MN Dental	Concret From 1	577,252	806,126
				General Fund	577,252	806,126
			PL202 - GSL Reimbursement		32,000	32,000
				General Fund	32,000	32,000
			PL203 - Governor's Postsecondary Scholarship Program		993,000	993,000
				General Fund	993,000	993,000
			PL204 - Quality Educator Loan Assistance Program		592,720	892,720
				General Fund	592,720	892,720
			DI 206 Montana Family Education Soviesa Blan		40.000	0.000
			PL206 - Montana Family Education Savings Plan	State Special Fund	10,000 10,000	8,000 8,000
				State openial i unu		
		TALENT SEARCH	24		6,963,429	5,847,485
I		Ongoi	ng		6,963,429	5,847,485

Section	Agency	Program	OTO	DP Name	Fund Type	FY 2010	FY 2011
Section	Agency	Fiogram	010	Adjusted Base	runa Type	3,778,157	3,781,303
				Adjusted Buod	Federal Fund	3,704,836	3,707,937
					General Fund	73,321	73,366
				NP8101 - Increasing 4% Vacancy Savings to 7%		(31,691)	(31,703)
					Federal Fund General Fund	(29,661)	(29,672) (2,031)
					General Fund	(2,030)	(2,031)
				PL600 - Rent Increase		13,195	13,591
					Federal Fund	13,195	13,591
				DI COA - A LIVI I En Javel Australia (na OEAD LID		0.000.000	0.004.450
				PL601 - Additional Federal Authority for GEAR UP	Federal Fund	3,203,906 3,203,906	2,084,453
					rederal rulid	3,203,900	2,084,453
				PL7101 - Fuel Inflation Reduction		(138)	(159)
					Federal Fund	(124)	(142)
					General Fund	(14)	(17)
		TDIDAL CO	OLL EGE	ASSISTANCE PGM		450,002	450,002
		TRIBAL CO	Ongoir			450,002	450,002
				Adjusted Base		450,002	450,002
					General Fund	450,002	450,002
1							
		WORK FO		VELOPMENT PGM		6,421,997	6,423,020
1			Ongoir	Adjusted Base		6,421,997 5,545,811	6,423,020 5,546,625
				rajuotou Buot	Federal Fund	5,455,746	5,456,563
					General Fund	90,065	90,062
				NP8101 - Increasing 4% Vacancy Savings to 7%		(12,583)	(12,607)
					Federal Fund	(12,583)	(12,607)
				PL800 - Rent Increase		7,758	7,991
				- I and the state of the state	Federal Fund	7,758	7,991
						1,122	.,
				PL801 - Increased Federal Authority for Perkins		881,011	881,011
					Federal Fund	881,011	881,011
	Historica	I Society				4,503,205	4,470,089
	1110101100						
		ADMINIST	RATION	PROGRAM		1,834,818	1,803,538
		ADMINIST	RATION Ongoir			1,834,818 1,834,818	1,803,538 1,803,538
		ADMINIST				1,834,818 1,903,857	1,803,538 1,872,933
		ADMINIST		ng	Federal Fund	1,834,818 1,903,857 148,712	1,803,538 1,872,933 144,238
		ADMINIST		ng	General Fund	1,834,818 1,903,857 148,712 1,274,282	1,803,538 1,872,933 144,238 1,253,583
		ADMINIST		ng	General Fund Proprietary	1,834,818 1,903,857 148,712 1,274,282 367,641	1,803,538 1,872,933 144,238 1,253,583 361,670
		ADMINIST		ng	General Fund	1,834,818 1,903,857 148,712 1,274,282	1,803,538 1,872,933 144,238 1,253,583
		ADMINIST		ng	General Fund Proprietary State Special Fund	1,834,818 1,903,857 148,712 1,274,282 367,641 113,222 0	1,803,538 1,872,933 144,238 1,253,583 361,670 113,442
		ADMINIST		ng Adjusted Base	General Fund Proprietary State Special Fund Federal Fund	1,834,818 1,903,857 148,712 1,274,282 367,641 113,222 0 (64,197)	1,803,538 1,872,933 144,238 1,253,583 361,670 113,442 0 (59,723)
		ADMINIST		ng Adjusted Base	General Fund Proprietary State Special Fund Federal Fund General Fund	1,834,818 1,903,857 148,712 1,274,282 367,641 113,222 0 (64,197) (6,950)	1,803,538 1,872,933 144,238 1,253,583 361,670 113,442 0 (59,723) (8,695)
		ADMINIST		ng Adjusted Base	General Fund Proprietary State Special Fund Federal Fund General Fund Proprietary	1,834,818 1,903,857 148,712 1,274,282 367,641 113,222 0 (64,197) (6,950) 68,898	1,803,538 1,872,933 144,238 1,253,583 361,670 113,442 0 (59,723) (8,695) 66,160
		ADMINIST		ng Adjusted Base	General Fund Proprietary State Special Fund Federal Fund General Fund	1,834,818 1,903,857 148,712 1,274,282 367,641 113,222 0 (64,197) (6,950)	1,803,538 1,872,933 144,238 1,253,583 361,670 113,442 0 (59,723) (8,695)
		ADMINIST		ng Adjusted Base	General Fund Proprietary State Special Fund Federal Fund General Fund Proprietary State Special Fund	1,834,818 1,903,857 148,712 1,274,282 367,641 113,222 0 (64,197) (6,950) 68,898	1,803,538 1,872,933 144,238 1,253,583 361,670 113,442 0 (59,723) (8,695) 66,160 2,258 1,899
		ADMINIST		Adjusted Base NP20 - Pgm 01 Align Funding	General Fund Proprietary State Special Fund Federal Fund General Fund Proprietary	1,834,818 1,903,857 148,712 1,274,282 367,641 113,222 0 (64,197) (6,950) 68,898 2,249	1,803,538 1,872,933 144,238 1,253,583 361,670 113,442 0 (59,723) (8,695) 66,160 2,258
		ADMINIST		Adjusted Base NP20 - Pgm 01 Align Funding NP6101 - Fixed Cost Workers Comp Mgmt Pgm	General Fund Proprietary State Special Fund Federal Fund General Fund Proprietary State Special Fund	1,834,818 1,903,857 148,712 1,274,282 367,641 113,222 0 (64,197) (6,950) 68,898 2,249 2,190 2,190	1,803,538 1,872,933 144,238 1,253,583 361,670 113,442 0 (59,723) (8,695) 66,160 2,258 1,899
		ADMINIST		Adjusted Base NP20 - Pgm 01 Align Funding	General Fund Proprietary State Special Fund Federal Fund General Fund Proprietary State Special Fund General Fund	1,834,818 1,903,857 148,712 1,274,282 367,641 113,222 0 (64,197) (6,950) 68,898 2,249 2,190 2,190 (30,617)	1,803,538 1,872,933 144,238 1,253,583 361,670 113,442 0 (59,723) (8,695) 66,160 2,258 1,899 1,899 (30,677)
		ADMINIST		Adjusted Base NP20 - Pgm 01 Align Funding NP6101 - Fixed Cost Workers Comp Mgmt Pgm	General Fund Proprietary State Special Fund Federal Fund General Fund Proprietary State Special Fund	1,834,818 1,903,857 148,712 1,274,282 367,641 113,222 0 (64,197) (6,950) 68,898 2,249 2,190 2,190 (30,617) (25,104)	1,803,538 1,872,933 144,238 1,253,583 361,670 113,442 0 (59,723) (8,695) 66,160 2,258 1,899 1,899 (30,677) (25,154)
		ADMINIST		Adjusted Base NP20 - Pgm 01 Align Funding NP6101 - Fixed Cost Workers Comp Mgmt Pgm	General Fund Proprietary State Special Fund Federal Fund General Fund Proprietary State Special Fund General Fund General Fund	1,834,818 1,903,857 148,712 1,274,282 367,641 113,222 0 (64,197) (6,950) 68,898 2,249 2,190 2,190 (30,617)	1,803,538 1,872,933 144,238 1,253,583 361,670 113,442 0 (59,723) (8,695) 66,160 2,258 1,899 1,899 (30,677)
		ADMINIST		NP20 - Pgm 01 Align Funding NP6101 - Fixed Cost Workers Comp Mgmt Pgm NP8101 - Increasing 4% Vacancy Savings to 7%	General Fund Proprietary State Special Fund Federal Fund General Fund Proprietary State Special Fund General Fund General Fund	1,834,818 1,903,857 148,712 1,274,282 367,641 113,222 0 (64,197) (6,950) 68,898 2,249 2,190 2,190 (30,617) (25,104) (3,215) (2,298)	1,803,538 1,872,933 144,238 1,253,583 361,670 113,442 0 (59,723) (8,695) 66,160 2,258 1,899 1,899 (30,677) (25,154) (3,221) (2,302)
		ADMINIST		Adjusted Base NP20 - Pgm 01 Align Funding NP6101 - Fixed Cost Workers Comp Mgmt Pgm	General Fund Proprietary State Special Fund Federal Fund General Fund Proprietary State Special Fund General Fund General Fund Proprietary State Special Fund	1,834,818 1,903,857 148,712 1,274,282 367,641 113,222 0 (64,197) (6,950) 68,898 2,249 2,190 2,190 (30,617) (25,104) (3,215) (2,298)	1,803,538 1,872,933 144,238 1,253,583 361,670 113,442 0 (59,723) (8,695) 66,160 2,258 1,899 1,899 (30,677) (25,154) (3,221) (2,302) (40,580)
		ADMINIST		NP20 - Pgm 01 Align Funding NP6101 - Fixed Cost Workers Comp Mgmt Pgm NP8101 - Increasing 4% Vacancy Savings to 7%	General Fund Proprietary State Special Fund Federal Fund General Fund Proprietary State Special Fund General Fund General Fund	1,834,818 1,903,857 148,712 1,274,282 367,641 113,222 0 (64,197) (6,950) 68,898 2,249 2,190 2,190 (30,617) (25,104) (3,215) (2,298)	1,803,538 1,872,933 144,238 1,253,583 361,670 113,442 0 (59,723) (8,695) 66,160 2,258 1,899 1,899 (30,677) (25,154) (3,221) (2,302)
		ADMINIST		NP20 - Pgm 01 Align Funding NP6101 - Fixed Cost Workers Comp Mgmt Pgm NP8101 - Increasing 4% Vacancy Savings to 7%	General Fund Proprietary State Special Fund Federal Fund General Fund Proprietary State Special Fund General Fund General Fund Proprietary State Special Fund	1,834,818 1,903,857 148,712 1,274,282 367,641 113,222 0 (64,197) (6,950) 68,898 2,249 2,190 2,190 (30,617) (25,104) (3,215) (2,298)	1,803,538 1,872,933 144,238 1,253,583 361,670 113,442 0 (59,723) (8,695) 66,160 2,258 1,899 1,899 (30,677) (25,154) (3,221) (2,302) (40,580)
		ADMINIST		NP20 - Pgm 01 Align Funding NP6101 - Fixed Cost Workers Comp Mgmt Pgm NP8101 - Increasing 4% Vacancy Savings to 7% PL5 - Pgm 01 Correct Duplicate Budget Entry	General Fund Proprietary State Special Fund Federal Fund General Fund Proprietary State Special Fund General Fund General Fund Proprietary State Special Fund	1,834,818 1,903,857 148,712 1,274,282 367,641 113,222 0 (64,197) (6,950) 68,898 2,249 2,190 2,190 (30,617) (25,104) (3,215) (2,298) (40,580)	1,803,538 1,872,933 144,238 1,253,583 361,670 113,442 0 (59,723) (8,695) 66,160 2,258 1,899 1,899 (30,677) (25,154) (3,221) (2,302) (40,580)
		ADMINIST		NP20 - Pgm 01 Align Funding NP6101 - Fixed Cost Workers Comp Mgmt Pgm NP8101 - Increasing 4% Vacancy Savings to 7% PL5 - Pgm 01 Correct Duplicate Budget Entry	General Fund Proprietary State Special Fund Federal Fund General Fund Proprietary State Special Fund General Fund Proprietary State Special Fund Proprietary State Special Fund Proprietary State Special Fund Federal Fund General Fund General Fund	1,834,818 1,903,857 148,712 1,274,282 367,641 113,222 0 (64,197) (6,950) 68,898 2,249 2,190 2,190 (30,617) (25,104) (3,215) (2,298) (40,580) (40,580) (33) (21)	1,803,538 1,872,933 144,238 1,253,583 361,670 113,442 0 (59,723) (8,695) 66,160 2,258 1,899 1,899 (30,677) (25,154) (3,221) (2,302) (40,580) (40,580) (37) (3) (25)
		ADMINIST		NP20 - Pgm 01 Align Funding NP6101 - Fixed Cost Workers Comp Mgmt Pgm NP8101 - Increasing 4% Vacancy Savings to 7% PL5 - Pgm 01 Correct Duplicate Budget Entry	General Fund Proprietary State Special Fund Federal Fund General Fund Proprietary State Special Fund General Fund Proprietary State Special Fund Proprietary State Special Fund Proprietary Federal Fund General Fund Federal Fund Federal Fund Proprietary	1,834,818 1,903,857 148,712 1,274,282 367,641 113,222 0 (64,197) (6,950) 68,898 2,249 2,190 2,190 (30,617) (25,104) (3,215) (2,298) (40,580) (40,580) (32) (33) (21) (6)	1,803,538 1,872,933 144,238 1,253,583 361,670 113,442 0 (59,723) (8,695) 66,160 2,258 1,899 1,899 (30,677) (25,154) (3,221) (2,302) (40,580) (40,580) (37) (3) (25) (7)
		ADMINIST		NP20 - Pgm 01 Align Funding NP6101 - Fixed Cost Workers Comp Mgmt Pgm NP8101 - Increasing 4% Vacancy Savings to 7% PL5 - Pgm 01 Correct Duplicate Budget Entry	General Fund Proprietary State Special Fund Federal Fund General Fund Proprietary State Special Fund General Fund Proprietary State Special Fund Proprietary State Special Fund Proprietary State Special Fund Federal Fund General Fund General Fund	1,834,818 1,903,857 148,712 1,274,282 367,641 113,222 0 (64,197) (6,950) 68,898 2,249 2,190 2,190 (30,617) (25,104) (3,215) (2,298) (40,580) (40,580) (33) (21)	1,803,538 1,872,933 144,238 1,253,583 361,670 113,442 0 (59,723) (8,695) 66,160 2,258 1,899 1,899 (30,677) (25,154) (3,221) (2,302) (40,580) (40,580) (33) (25)
		EDUCATIO	Ongoir	NP20 - Pgm 01 Align Funding NP6101 - Fixed Cost Workers Comp Mgmt Pgm NP8101 - Increasing 4% Vacancy Savings to 7% PL5 - Pgm 01 Correct Duplicate Budget Entry	General Fund Proprietary State Special Fund Federal Fund General Fund Proprietary State Special Fund General Fund Proprietary State Special Fund Proprietary State Special Fund Proprietary Federal Fund General Fund Federal Fund Federal Fund Proprietary	1,834,818 1,903,857 148,712 1,274,282 367,641 113,222 0 (64,197) (6,950) 68,898 2,249 2,190 2,190 (30,617) (25,104) (3,215) (2,298) (40,580) (40,580) (32) (33) (21) (6)	1,803,538 1,872,933 144,238 1,253,583 361,670 113,442 0 (59,723) (8,695) 66,160 2,258 1,899 1,899 (30,677) (25,154) (3,221) (2,302) (40,580) (40,580) (37) (3) (25) (7)
			Ongoir	Adjusted Base NP20 - Pgm 01 Align Funding NP6101 - Fixed Cost Workers Comp Mgmt Pgm NP8101 - Increasing 4% Vacancy Savings to 7% PL5 - Pgm 01 Correct Duplicate Budget Entry PL7101 - Fuel Inflation Reduction	General Fund Proprietary State Special Fund Federal Fund General Fund Proprietary State Special Fund General Fund Proprietary State Special Fund Proprietary State Special Fund Proprietary Federal Fund General Fund Federal Fund Federal Fund Proprietary	1,834,818 1,903,857 148,712 1,274,282 367,641 113,222 0 (64,197) (6,950) 68,898 2,249 2,190 2,190 (30,617) (25,104) (3,215) (2,298) (40,580) (40,580) (32) (33) (21) (6) (2) 245,375	1,803,538 1,872,933 144,238 1,253,583 361,670 113,442 0 (59,723) (8,695) 66,160 2,258 1,899 1,899 (30,677) (25,154) (3,221) (2,302) (40,580) (40,580) (40,580) (37) (3) (25) (7) (2) 239,625
			Ongoir	NP20 - Pgm 01 Align Funding NP6101 - Fixed Cost Workers Comp Mgmt Pgm NP8101 - Increasing 4% Vacancy Savings to 7% PL5 - Pgm 01 Correct Duplicate Budget Entry PL7101 - Fuel Inflation Reduction	General Fund Proprietary State Special Fund Federal Fund General Fund Proprietary State Special Fund General Fund Proprietary State Special Fund General Fund Proprietary State Special Fund Federal Fund General Fund Froprietary State Special Fund Proprietary State Special Fund Proprietary State Special Fund	1,834,818 1,903,857 148,712 1,274,282 367,641 113,222 0 (64,197) (6,950) 68,898 2,249 2,190 2,190 (30,617) (25,104) (3,215) (2,298) (40,580) (40,580) (40,580) (32) (3) (21) (6) (2) 245,375 245,375 304,046	1,803,538 1,872,933 144,238 1,253,583 361,670 113,442 0 (59,723) (8,695) 66,160 2,258 1,899 1,899 (30,677) (25,154) (3,221) (2,302) (40,580) (40,580) (37) (3) (25) (7) (2) 239,625 306,477
			Ongoir	Adjusted Base NP20 - Pgm 01 Align Funding NP6101 - Fixed Cost Workers Comp Mgmt Pgm NP8101 - Increasing 4% Vacancy Savings to 7% PL5 - Pgm 01 Correct Duplicate Budget Entry PL7101 - Fuel Inflation Reduction	General Fund Proprietary State Special Fund Federal Fund General Fund Proprietary State Special Fund General Fund Proprietary State Special Fund General Fund Federal Fund Federal Fund Federal Fund Federal Fund Federal Fund Federal Fund Froprietary State Special Fund	1,834,818 1,903,857 148,712 1,274,282 367,641 113,222 0 (64,197) (6,950) 68,898 2,249 2,190 2,190 (30,617) (25,104) (3,215) (2,298) (40,580) (40,580) (40,580) (21) (6) (2) 245,375 245,375 304,046 85,298	1,803,538 1,872,933 144,238 1,253,583 361,670 113,442 0 (59,723) (8,695) 66,160 2,258 1,899 1,899 (30,677) (25,154) (3,221) (2,302) (40,580) (40,580) (37) (3) (25) (7) (2) 239,625 239,625 306,477 85,980
			Ongoir	Adjusted Base NP20 - Pgm 01 Align Funding NP6101 - Fixed Cost Workers Comp Mgmt Pgm NP8101 - Increasing 4% Vacancy Savings to 7% PL5 - Pgm 01 Correct Duplicate Budget Entry PL7101 - Fuel Inflation Reduction	General Fund Proprietary State Special Fund General Fund Proprietary State Special Fund General Fund General Fund General Fund Froprietary State Special Fund General Fund General Fund Federal Fund Proprietary State Special Fund Federal Fund General Fund Federal Fund Proprietary State Special Fund	1,834,818 1,903,857 148,712 1,274,282 367,641 113,222 0 (64,197) (6,950) 68,898 2,249 2,190 2,190 (30,617) (25,104) (3,215) (2,298) (40,580) (40,580) (40,580) (32) (3) (21) (6) (2) 245,375 304,046 85,298 183,516	1,803,538 1,872,933 144,238 1,253,583 361,670 113,442 0 (59,723) (8,695) 66,160 2,258 1,899 1,899 (30,677) (25,154) (3,221) (2,302) (40,580) (40,580) (30,677) (25,154) (3,221) (2,302) (40,580) (40,580) (40,580) (40,580) (40,580) (40,580) (40,580) (40,580) (40,580) (40,580) (40,580) (40,580) (40,580) (40,580) (40,580) (40,580) (40,580) (40,580) (40,580) (40,580)
			Ongoir	Adjusted Base NP20 - Pgm 01 Align Funding NP6101 - Fixed Cost Workers Comp Mgmt Pgm NP8101 - Increasing 4% Vacancy Savings to 7% PL5 - Pgm 01 Correct Duplicate Budget Entry PL7101 - Fuel Inflation Reduction	General Fund Proprietary State Special Fund General Fund Proprietary State Special Fund General Fund General Fund General Fund General Fund Froprietary State Special Fund General Fund Federal Fund Proprietary State Special Fund Froprietary State Special Fund Proprietary Federal Fund Proprietary Federal Fund Proprietary Federal Fund	1,834,818 1,903,857 148,712 1,274,282 367,641 113,222 0 (64,197) (6,950) 68,898 2,249 2,190 2,190 (30,617) (25,104) (3,215) (2,298) (40,580) (40,580) (32) (3) (21) (6) (2) 245,375 304,046 85,298 183,516 26,779	1,803,538 1,872,933 144,233 144,233 361,670 113,442 0 (59,723) (8,695) 66,160 2,258 1,899 1,899 (30,677) (25,154) (3,221) (2,302) (40,580) (40,580) (40,580) (37) (3) (25) (7) (2) 239,625 239,625 306,477 85,980 184,983 26,993
			Ongoir	Adjusted Base NP20 - Pgm 01 Align Funding NP6101 - Fixed Cost Workers Comp Mgmt Pgm NP8101 - Increasing 4% Vacancy Savings to 7% PL5 - Pgm 01 Correct Duplicate Budget Entry PL7101 - Fuel Inflation Reduction	General Fund Proprietary State Special Fund General Fund Proprietary State Special Fund General Fund General Fund General Fund Froprietary State Special Fund General Fund General Fund Federal Fund Proprietary State Special Fund Federal Fund General Fund Federal Fund Proprietary State Special Fund	1,834,818 1,903,857 148,712 1,274,282 367,641 113,222 0 (64,197) (6,950) 68,898 2,249 2,190 2,190 (30,617) (25,104) (3,215) (2,298) (40,580) (40,580) (40,580) (32) (3) (21) (6) (2) 245,375 304,046 85,298 183,516	1,803,538 1,872,933 144,238 1,253,583 361,670 113,442 0 (59,723) (8,695) 66,160 2,258 1,899 1,899 (30,677) (25,154) (3,221) (2,302) (40,580) (40,580) (30,677) (25,154) (3,221) (2,302) (40,580) (40,580) (40,580) (40,580) (40,580) (40,580) (40,580) (40,580) (40,580) (40,580) (40,580) (40,580) (40,580) (40,580) (40,580) (40,580) (40,580) (40,580) (40,580) (40,580)
			Ongoir	Adjusted Base NP20 - Pgm 01 Align Funding NP6101 - Fixed Cost Workers Comp Mgmt Pgm NP8101 - Increasing 4% Vacancy Savings to 7% PL5 - Pgm 01 Correct Duplicate Budget Entry PL7101 - Fuel Inflation Reduction	General Fund Proprietary State Special Fund General Fund Proprietary State Special Fund General Fund General Fund Proprietary State Special Fund General Fund General Fund Federal Fund Federal Fund Proprietary State Special Fund Federal Fund Proprietary State Special Fund Federal Fund State Special Fund Federal Fund Federal Fund Federal Fund Federal Fund General Fund Federal Fund	1,834,818 1,903,857 148,712 1,274,282 367,641 113,222 0 (64,197) (6,950) 68,898 2,249 2,190 2,190 (30,617) (25,104) (3,215) (2,298) (40,580) (40,580) (40,580) (32) (33) (21) (6) (2) 245,375 245,375 304,046 85,298 183,516 26,779 8,453 (40,266)	1,803,538 1,872,933 144,238 1,253,583 361,670 113,442 0 (59,723) (8,695) 66,160 2,258 1,899 1,899 (30,677) (25,154) (3,221) (2,302) (40,580) (40,580) (40,580) (37) (3) (25) (7) (2) 239,625 306,477 85,980 184,983 26,993 8,521 (48,372)
			Ongoir	Adjusted Base NP20 - Pgm 01 Align Funding NP6101 - Fixed Cost Workers Comp Mgmt Pgm NP8101 - Increasing 4% Vacancy Savings to 7% PL5 - Pgm 01 Correct Duplicate Budget Entry PL7101 - Fuel Inflation Reduction	General Fund Proprietary State Special Fund General Fund Proprietary State Special Fund General Fund General Fund General Fund Froprietary State Special Fund General Fund Federal Fund Federal Fund Proprietary State Special Fund Federal Fund Proprietary State Special Fund Federal Fund	1,834,818 1,903,857 148,712 1,274,282 367,641 113,222 0 (64,197) (6,950) 68,898 2,249 2,190 2,190 (30,617) (25,104) (3,215) (2,298) (40,580) (40,580) (40,580) (32) (3) (21) (6) (2) 245,375 245,375 304,046 85,298 183,516 26,779 8,453 (40,266) (85,298)	1,803,538 1,872,933 144,238 1,253,583 361,670 113,442 0 (59,723) (8,695) 66,160 2,258 1,899 1,899 (30,677) (25,154) (3,221) (2,302) (40,580) (40,580) (40,580) (377) (3) (25) (77) (2) 239,625 239,625 306,477 85,980 184,983 26,993 8,521 (48,372) (85,980)
			Ongoir	Adjusted Base NP20 - Pgm 01 Align Funding NP6101 - Fixed Cost Workers Comp Mgmt Pgm NP8101 - Increasing 4% Vacancy Savings to 7% PL5 - Pgm 01 Correct Duplicate Budget Entry PL7101 - Fuel Inflation Reduction	General Fund Proprietary State Special Fund General Fund Proprietary State Special Fund General Fund General Fund Proprietary State Special Fund General Fund General Fund Federal Fund Federal Fund Proprietary State Special Fund Federal Fund Proprietary State Special Fund Federal Fund State Special Fund Federal Fund Federal Fund Federal Fund Federal Fund General Fund Federal Fund	1,834,818 1,903,857 148,712 1,274,282 367,641 113,222 0 (64,197) (6,950) 68,898 2,249 2,190 2,190 (30,617) (25,104) (3,215) (2,298) (40,580) (40,580) (40,580) (32) (33) (21) (6) (2) 245,375 245,375 304,046 85,298 183,516 26,779 8,453 (40,266)	1,803,538 1,872,933 144,238 1,253,583 361,670 113,442 0 (59,723) (8,695) 66,160 2,258 1,899 1,899 (30,677) (25,154) (3,221) (2,302) (40,580) (40,580) (40,580) (37) (3) (25) (7) (2) 239,625 239,625 306,477 85,980 184,983 26,993 8,521 (48,372)

Section	Agency	Program	ОТО	DP Name	Fund Type State Special Fund	FY 2010 (8,453)	FY 2011 (8,521
				ND9404 Ingressing 49/ Vecanary Savings to 79/	Oldio Opeolal I und		
				NP8101 - Increasing 4% Vacancy Savings to 7%	General Fund	(8,969) (8,969)	(9,044 (9,044
				PL9 - Pgm 05 Correct Duplicate Budget Entry		(9,436)	(9,436
					General Fund	(9,436)	(9,436
		HISTORIC		RVATION PROGRAM		623,746	625,225
			Ongoir	ng Adjusted Base		623,746 638,662	625,225 640,176
					Federal Fund General Fund	484,115 150,598	485,263 150,955
					Proprietary	3,949	3,958
				NP23 - Pgm 06 Align Funding		0	0
					Federal Fund General Fund	79,581 (79,581)	64,630 (64,630
				ND2101 - Increasing 4%, Vacancy Savings to 7%,			
				NP8101 - Increasing 4% Vacancy Savings to 7%	Federal Fund	(14,916) (13,796)	(14,951 (13,829
					General Fund	(1,120)	(1,122
		MUSEUM				403,302	400,807
			Ongoir	ng Adjusted Base		403,302 452,080	400,807 453,35 9
					General Fund	337,247	338,292
					Proprietary	114,833	115,067
				NP21 - Pgm 03 Align Funding	General Fund	(40,400) 2,482	(44,135 5,682
					Proprietary	(42,882)	(49,817
				NP8101 - Increasing 4% Vacancy Savings to 7%		(13,174)	(13,213
					General Fund	(13,174)	(13,213
				PL3 - Original Gov Mansion Restoration		25,000	25,000
					State Special Fund	25,000	25,000
				PL7 - Pgm 03 Correct Duplicate Budget Entry		(20,204)	(20,204
					General Fund	(20,204)	(20,204
		PUBLICAT	Ongoir			438,098 438,098	439,402 439,402
1			9011	Adjusted Base		470,930	472,249
					General Fund Proprietary	98,830 372,100	99,107 373,142
				NP8101 - Increasing 4% Vacancy Savings to 7%		(6,863)	(6,878
				U. T. Morodoning 470 Fabrancy Carmings to 170	Proprietary	(6,863)	(6,878
				PL8 - Pgm 04 Correct Duplicate Budget Entry		(25,969)	(25,969
					Proprietary	(25,969)	(25,969
		RESEARC	H CENT	ER		957,866	961,492
			Ongoir			957,866	961,492
1				Adjusted Base	General Fund	988,823 886,825	992,54 1 891,540
					Proprietary	101,998	101,001
				NP25 - Pgm 02 Align Funding	Descript	0	C
					Proprietary	0	(
				NP8101 - Increasing 4% Vacancy Savings to 7%	General Fund	(25,619)	(25,71 1
1					General Fuño	(25,619)	(25,711
				PL6 - Pgm 02 Correct Duplicate Budget Entry	General Fund	(5,338) (3,323)	(5,338 (3,323
1					Proprietary	(2,015)	(2,015
	Library C	Commission				5,193,714	4,581,280
1			DE LIBRA	ARY RESOURCES		5,193,714	4,581,280
1			Ongoir	ng Adjusted Base		4,993,714 4,252,806	4,381,280 4,240,76 2
					Federal Fund	628,874	628,977
1					General Fund State Special Fund	2,568,954 1,054,978	2,556,807 1,054,978
1				NP5 - Natural Resources Operations Acct - Funding Switch	-	0	, ,
				Tractara resources operations Acet - Lunding Owner	General Fund	251,401	251,401
1					State Special Fund	(251,401)	(251,401
•							

Product Program OTO OF Name White: Privace Cost Workers Comp Mignal Pgm Contest Fland 1,177 1,972 1,972 1,972 1,972 1,972 1,972 1,972 1,972 1,972 1,972 1,972 1,972 1,972 1,972 1,972 1,972 1,972 1,972 1,972 1,972 1,972 1,972 1,972 1,972 1,972 1,972 1,972 1,972 1,972 1,972 1,972 1,972 1,972 1,972 1,972 1,972 1,972 1,972 1,972 1,972 1,972 1,972 1,972 1,972 1,972 1,972 1,972 1,972 1,972 1,972 1,972 1,972 1,972 1,972 1,972 1,972 1,972 1,972 1,972 1,972 1,972 1,972 1,972 1,972 1,972 1,972 1,972 1,972 1,972 1,972 1,972 1,972 1,972 1,972 1,972 1,972 1,972 1,972 1,972 1,972 1,972 1,972 1,972 1,972 1,972 1,972 1,972 1,972 1,972 1,972 1,972 1,972 1,972 1,972 1,972 1,972 1,972 1,972 1,972 1,972 1,972 1,972 1,972 1,972 1,972 1,972 1,972 1,972 1,972 1,972 1,972 1,972 1,972 1,972 1,972 1,972 1,972 1,972 1,972 1,972 1,972 1,972 1,972 1,972 1,972 1,972 1,972 1,972 1,972 1,972 1,972 1,972 1,972 1,972 1,972 1,972 1,972 1,972 1,972 1,972 1,972 1,972 1,972 1,972 1,972 1,972 1,972 1,972 1,972 1,972 1,972 1,972 1,972 1,972 1,972 1,972 1,972 1,972 1,972 1,972 1,972 1,972 1,972 1,972 1,972 1,972 1,972 1,972 1,972 1,972 1,972 1,972 1,972 1,972 1,972 1,972 1,972 1,972 1,972 1,972 1,972 1,972 1,972 1,972 1,972 1,972 1,972 1,972 1,972 1,972 1,972 1,972 1,972 1,972 1,972 1,972 1,972 1,972 1,972 1,972 1,972 1,972 1,972 1,972 1,972 1,972 1,972 1,972 1,972 1,972 1,972 1,972 1,972 1,972 1,972 1,972 1,972 1,972 1,972 1,972 1,972 1,972 1,972 1,972 1,972 1,972 1,972 1,972 1,972 1,972 1,972 1,972 1,972 1,972 1,972 1,972 1,972 1,972 1,972 1,972 1,972 1,972 1,97					nb 2 Detailed Agency Budgets			
NP8191 - Increasing 4% Vacancy Savings to 7% Februal Find (6.8.196) (6.5.20) (6.5.20) (6.5.20) (6.5.20) (6.5.20) (6.5.20) (6.5.20) (6.5.20) (6.5.20) (6.5.20) (6.5.20) (6.5.20) (6.5.20) (6.5.20) (6.5.20) (6.5.20) (6.5.20) (6.5.20) (6.5.20) (6.5.20) (6.5.20) (6.5.20) (6.5.20) (6.5.20) (6.5.20) (6.5.20) (6.5.20) (6.5.20) (6.5.20) (6.5.20) (6.5.20) (6.5.20) (6.5.20) (6.5.20) (6.5.20) (6.5.20) (6.5.20) (6.5.20) (6.5.20) (6.5.20) (6.5.20) (6.5.20) (6.5.20) (6.5.20) (6.5.20) (6.5.20) (6.5.20) (6.5.20) (6.5.20) (6.5.20) (6.5.20) (6.5.20) (6.5.20) (6.5.20) (6.5.20) (6.5.20) (6.5.20) (6.5.20) (6.5.20) (6.5.20) (6.5.20) (6.5.20) (6.5.20) (6.5.20) (6.5.20) (6.5.20) (6.5.20) (6.5.20) (6.5.20) (6.5.20) (6.5.20) (6.5.20) (6.5.20) (6.5.20) (6.5.20) (6.5.20) (6.5.20) (6.5.20) (6.5.20) (6.5.20) (6.5.20) (6.5.20) (6.5.20) (6.5.20) (6.5.20) (6.5.20) (6.5.20) (6.5.20) (6.5.20) (6.5.20) (6.5.20) (6.5.20) (6.5.20) (6.5.20) (6.5.20) (6.5.20) (6.5.20) (6.5.20) (6.5.20) (6.5.20) (6.5.20) (6.5.20) (6.5.20) (6.5.20) (6.5.20) (6.5.20) (6.5.20) (6.5.20) (6.5.20) (6.5.20) (6.5.20) (6.5.20) (6.5.20) (6.5.20) (6.5.20) (6.5.20) (6.5.20) (6.5.20) (6.5.20) (6.5.20) (6.5.20) (6.5.20) (6.5.20) (6.5.20) (6.5.20) (6.5.20) (6.5.20) (6.5.20) (6.5.20) (6.5.20) (6.5.20) (6.5.20) (6.5.20) (6.5.20) (6.5.20) (6.5.20) (6.5.20) (6.5.20) (6.5.20) (6.5.20) (6.5.20) (6.5.20) (6.5.20) (6.5.20) (6.5.20) (6.5.20) (6.5.20) (6.5.20) (6.5.20) (6.5.20) (6.5.20) (6.5.20) (6.5.20) (6.5.20) (6.5.20) (6.5.20) (6.5.20) (6.5.20) (6.5.20) (6.5.20) (6.5.20) (6.5.20) (6.5.20) (6.5.20) (6.5.20) (6.5.20) (6.5.20) (6.5.20) (6.5.20) (6.5.20) (6.5.20) (6.5.20) (6.5.20) (6.5.20) (6.5.20) (6.5.20) (6.5.20) (6.5.20) (6.5.20) (Section	Agency	Program	ото		Fund Type	FY 2010	FY 2011
NP8191 - Increasing 4% Vacancy Savings to 7% Februal Find (6.8.196) (6.5.20) (6.5.20) (6.5.20) (6.5.20) (6.5.20) (6.5.20) (6.5.20) (6.5.20) (6.5.20) (6.5.20) (6.5.20) (6.5.20) (6.5.20) (6.5.20) (6.5.20) (6.5.20) (6.5.20) (6.5.20) (6.5.20) (6.5.20) (6.5.20) (6.5.20) (6.5.20) (6.5.20) (6.5.20) (6.5.20) (6.5.20) (6.5.20) (6.5.20) (6.5.20) (6.5.20) (6.5.20) (6.5.20) (6.5.20) (6.5.20) (6.5.20) (6.5.20) (6.5.20) (6.5.20) (6.5.20) (6.5.20) (6.5.20) (6.5.20) (6.5.20) (6.5.20) (6.5.20) (6.5.20) (6.5.20) (6.5.20) (6.5.20) (6.5.20) (6.5.20) (6.5.20) (6.5.20) (6.5.20) (6.5.20) (6.5.20) (6.5.20) (6.5.20) (6.5.20) (6.5.20) (6.5.20) (6.5.20) (6.5.20) (6.5.20) (6.5.20) (6.5.20) (6.5.20) (6.5.20) (6.5.20) (6.5.20) (6.5.20) (6.5.20) (6.5.20) (6.5.20) (6.5.20) (6.5.20) (6.5.20) (6.5.20) (6.5.20) (6.5.20) (6.5.20) (6.5.20) (6.5.20) (6.5.20) (6.5.20) (6.5.20) (6.5.20) (6.5.20) (6.5.20) (6.5.20) (6.5.20) (6.5.20) (6.5.20) (6.5.20) (6.5.20) (6.5.20) (6.5.20) (6.5.20) (6.5.20) (6.5.20) (6.5.20) (6.5.20) (6.5.20) (6.5.20) (6.5.20) (6.5.20) (6.5.20) (6.5.20) (6.5.20) (6.5.20) (6.5.20) (6.5.20) (6.5.20) (6.5.20) (6.5.20) (6.5.20) (6.5.20) (6.5.20) (6.5.20) (6.5.20) (6.5.20) (6.5.20) (6.5.20) (6.5.20) (6.5.20) (6.5.20) (6.5.20) (6.5.20) (6.5.20) (6.5.20) (6.5.20) (6.5.20) (6.5.20) (6.5.20) (6.5.20) (6.5.20) (6.5.20) (6.5.20) (6.5.20) (6.5.20) (6.5.20) (6.5.20) (6.5.20) (6.5.20) (6.5.20) (6.5.20) (6.5.20) (6.5.20) (6.5.20) (6.5.20) (6.5.20) (6.5.20) (6.5.20) (6.5.20) (6.5.20) (6.5.20) (6.5.20) (6.5.20) (6.5.20) (6.5.20) (6.5.20) (6.5.20) (6.5.20) (6.5.20) (6.5.20) (6.5.20) (6.5.20) (6.5.20) (6.5.20) (6.5.20) (6.5.20) (6.5.20) (6.5.20) (6.5.20) (6.5.20) (6.5.20) (6.5.20) (6.5.20) (*			NP6101 - Fixed Cost Workers Comp Mgmt Pgm		1,167	1,012
NP8101 - Increasing 4% Vacancy Savings to 7% Federal Find Control Find Co						General Fund		
Fodoral Fund						Concrair and	1,101	1,012
Fodoral Fund					ND9404 Ingressing 49/ Vecency Covings to 79/		(EE 400)	(EE 202)
PL2 - LSTA Grants					NPOTOT - Increasing 4% vacancy Savings to 7%			
PL3 - LSTA Grants								
PL3 - Standard Cost Adjustment						General Fund	(46,893)	(46,998)
PL3 - Standard Cost Adjustment								
PL3 - Standard Cost Adjustment					PL2 - LSTA Grants		790,630	190,529
PL3 - Standard Cost Adjustment						Federal Fund		
PL7:101 - Fuel Inflation Reduction						r oddrai'r drid	100,000	100,020
PL7:101 - Fuel Inflation Reduction					DL2 Standard Cost Adjustment		4 254	4 254
PLT161 - Fuel Inflation Reduction					FES - Standard Cost Adjustment			
Folder Fund Fund General Fun						General Fund	4,354	4,354
Folder Fund Fund General Fun								
Agriculture					PL7101 - Fuel Inflation Reduction		(74)	(85)
OTO						Federal Fund	(7)	(9)
State Special Fund								
Montana Arts Council State Special Fund 200,000 200,000 200,000 200,000 200,000 200,000 200,000 200,000 200,000 200,000 200,000 200,000 200,000 200,000 200,000 200,000 200,000 200,000 200,000 200,000 200,000 200,000 200,000 200,000 200,000 200,000 200,000 200,000 200,000 200,000 200,000 200,000 200,000 200,000 200,000 200,000 200,000 200,000 200,000 200,000 200,000 200,000 200,000 200,000 200,000 200,000 200,000 200,000 200,000 200,000 200,000 200,000 200,000 200,000 200,000 200,000 200,000 200,000 200,000 200,000 200,000 200,000 200,000 200,000 200,000 200,000 200,000 200,000 200,000 200,000 200,000 200,000 200,000 200,000 200,000 200,000 200,000 200,000 200,000 200,000 200,000 200,000 200,000 200,000 200,000 200,000 200,000 200,000 200,000 200,000 200,000 200,000 200,000 200,000 200,000 200,000 200,000 200,000 200,000 200,000 200,000 200,000 200,000 200,000 200,000 200,000 200,000 200,000 200,000 200,000 200,000 200,000 200,000 200,000 200,000 200,000 200,000 200,000 200,000 200,000 200,000 200,000 200,000 200,000 200,000 200,000 200,000 200,000 200,000 200,000 200,000 200,000 200,000 200,000 200,000 200,000 200,000 200,000 200,000 200,000 200,000 200,000 200,000 200,000 200,000 200,000 200,000 200,000 200,000 200,000 200,000 200,000 200,000 200,000 200,000 200,000 200,000 200,000 200,000 200,000 200,000 200,000 200,000 200,000 200,000 200,000 200,000 200,000 200,000 200,000 200,000 200,000 200,000 200,000 200,000 200,000 200,000 200,000 200,000 200,000 200,000 200,000 200,000 200,000 200,000 200,000 200,000 200,000 200,000 200,000 200,000 200,000 200,000 200,000 200,000 200,000 200,000 200,000 200,000 200,000								
PL4 - Library Counter/Delivery Service Pilot - OTO						State Special : and	(20)	()
PL4 - Library Counter/Delivery Service Pilot - OTO				ОТО			200.000	200.000
Montana Arts Council				010	PLA Library Courier/Delivery Service Bilet OTO			
Montana Arts Council 1,290,495 1,274,317 1,290,495 1,274,317 1,290,495 1,274,317 1,290,495 1,274,317 1,290,495 1,274,317 1,290,495 1,274,317 1,290,495 1,274,317 1,290,495 1,274,317 1,290,495 1,274,317 1,290,495 1,274,317 1,290,495 1,274,317 1,290,495 1,274,317 1,290,495 1,274,317 1,290,495 1,274,317 1,290,495 1,290,495 1,274,317 1,290,495 1,290,495 1,290,495 1,290,495 1,290,495 1,290,495 1,290,495 1,290,495 1,290,495 1,290,495 1,290,495 1,290,495 1,290,495 1,290,495 1,290,495 1,290,495 1,290,495 1,290,495 1,290,495 1,290,495 1,290,495 1,290,495 1,290,495 1,290,495 1,290,495 1,290,495 1,290,495 1,290,495 1,290,495 1,290,495 1,290,495 1,290,495 1,290,495 1,290,495 1,290,495 1,290,495 1,290,495 1,290,495 1,290,495 1,290,495 1,290,495 1,290,495 1,290,495 1,290,495 1,290,495 1,290,495 1,290,495 1,290,495 1,290,495 1,290,495 1,290,495 1,290,495 1,290,495 1,290,495 1,290,495 1,290,495 1,290,495 1,290,495 1,290,495 1,290,495 1,290,495 1,290,495 1,290,495 1,290,495 1,290,495 1,290,495 1,290,495 1,290,495 1,290,495 1,290,495 1,290,495 1,290,495 1,290,495 1,290,495 1,290,495 1,290,495 1,290,495 1,290,495 1,290,495 1,290,495 1,290,495 1,290,495 1,290,495 1,290,495 1,290,495 1,290,495 1,290,495 1,290,495 1,290,495 1,290,495 1,290,495 1,290,495 1,290,495 1,290,495 1,290,495 1,290,495 1,290,495 1,290,495 1,290,495 1,290,495 1,290,495 1,290,495 1,290,495 1,290,495 1,290,495 1,290,495 1,290,495 1,290,495 1,290,495 1,290,495 1,290,495 1,290,495 1,290,495 1,290,495 1,290,495 1,290,495 1,290,495 1,290,495 1,290,495 1,290,495 1,290,495 1,290,495 1,290,495 1,290,495 1,290,495 1,290,495 1,290,495 1,290,495 1,290,495 1,290,495 1,290,495 1,290,495 1,290,495 1,290,495 1,290,495 1,290,495 1,290,495 1,290					FL4 - Library Counter/Delivery Service Filot - OTO			
1,290,499 1,274,319 1,290,499 1,274,319 1,290,499 1,274,319 1,290,499 1,274,319 1,290,499 1,274,319 1,290,499 1,274,319 1,290,499 1,274,319 1,290,499 1,274,319 1,290,499 1,274,319 1,280,479 1,280,576 1,280,576 1,280,576 1,280,576 1,280,576 1,280,576 1,280,576 1,280,576 1,280,576 1,280,576 1,280,576 1,280,576 1,280,576 1,280,576 1,280,576 1,280,576 1,280,576 1,280,576 1,280,576 1,280,576 1,280,576 1,280,576 1,280,576 1,280,576 1,280,576 1,280,576 1,280,576 1,280,576 1,280,576 1,280,576 1,280,576 1,280,576 1,280,576 1,280,576 1,280,576 1,280,576 1,280,576 1,280,576 1,280,576 1,280,576 1,280,576 1,280,576 1,280,576 1,280,576 1,280,576 1,280,576 1,280,576 1,280,576 1,280,576 1,280,576 1,280,576 1,280,576 1,280,576 1,280,576 1,280,576 1,280,576 1,280,576 1,280,576 1,280,576 1,280,576 1,280,576 1,280,576 1,280,576 1,280,576 1,280,576 1,280,576 1,280,576 1,280,576 1,280,576 1,280,576 1,280,576 1,280,576 1,280,576 1,280,576 1,280,576 1,280,576 1,280,576 1,280,576 1,280,576 1,280,576 1,280,576 1,280,576 1,280,576 1,280,576 1,280,576 1,280,576 1,280,576 1,280,576 1,280,576 1,280,576 1,280,576 1,280,576 1,280,576 1,280,576 1,280,576 1,280,576 1,280,576 1,280,576 1,280,576 1,280,576 1,280,576 1,280,576 1,280,576 1,280,576 1,280,576 1,280,576 1,280,576 1,280,576 1,280,576 1,280,576 1,280,576 1,280,576 1,280,576 1,280,576 1,280,576 1,280,576 1,280,576 1,280,576 1,280,576 1,280,576 1,280,576 1,280,576 1,280,576 1,280,576 1,280,576 1,280,576 1,280,576 1,280,576 1,280,576 1,280,576 1,280,576 1,280,576 1,280,576 1,280,576 1,280,576 1,280,576 1,280,576 1,280,576 1,280,576 1,280,576 1,280,576 1,280,576 1,280,576 1,280,576 1,280,576 1,280,576 1,280,576 1,280,576 1,280,576 1,280,576 1,280,576 1,28						State Special Fund	200,000	200,000
1,290,499 1,274,319 1,290,499 1,274,319 1,290,499 1,274,319 1,290,499 1,274,319 1,290,499 1,274,319 1,290,499 1,274,319 1,290,499 1,274,319 1,290,499 1,274,319 1,290,499 1,274,319 1,280,479 1,280,576 1,280,576 1,280,576 1,280,576 1,280,576 1,280,576 1,280,576 1,280,576 1,280,576 1,280,576 1,280,576 1,280,576 1,280,576 1,280,576 1,280,576 1,280,576 1,280,576 1,280,576 1,280,576 1,280,576 1,280,576 1,280,576 1,280,576 1,280,576 1,280,576 1,280,576 1,280,576 1,280,576 1,280,576 1,280,576 1,280,576 1,280,576 1,280,576 1,280,576 1,280,576 1,280,576 1,280,576 1,280,576 1,280,576 1,280,576 1,280,576 1,280,576 1,280,576 1,280,576 1,280,576 1,280,576 1,280,576 1,280,576 1,280,576 1,280,576 1,280,576 1,280,576 1,280,576 1,280,576 1,280,576 1,280,576 1,280,576 1,280,576 1,280,576 1,280,576 1,280,576 1,280,576 1,280,576 1,280,576 1,280,576 1,280,576 1,280,576 1,280,576 1,280,576 1,280,576 1,280,576 1,280,576 1,280,576 1,280,576 1,280,576 1,280,576 1,280,576 1,280,576 1,280,576 1,280,576 1,280,576 1,280,576 1,280,576 1,280,576 1,280,576 1,280,576 1,280,576 1,280,576 1,280,576 1,280,576 1,280,576 1,280,576 1,280,576 1,280,576 1,280,576 1,280,576 1,280,576 1,280,576 1,280,576 1,280,576 1,280,576 1,280,576 1,280,576 1,280,576 1,280,576 1,280,576 1,280,576 1,280,576 1,280,576 1,280,576 1,280,576 1,280,576 1,280,576 1,280,576 1,280,576 1,280,576 1,280,576 1,280,576 1,280,576 1,280,576 1,280,576 1,280,576 1,280,576 1,280,576 1,280,576 1,280,576 1,280,576 1,280,576 1,280,576 1,280,576 1,280,576 1,280,576 1,280,576 1,280,576 1,280,576 1,280,576 1,280,576 1,280,576 1,280,576 1,280,576 1,280,576 1,280,576 1,280,576 1,280,576 1,280,576 1,280,576 1,280,576 1,280,576 1,280,576 1,280,576 1,280,576 1,28						_		
1,286,459 1,278,415 1,285,786 1,285,786 1,285,786 1,285,786 1,285,786 1,285,786 1,285,786 1,285,786 1,285,786 1,285,786 1,285,786 1,285,786 1,285,786 1,285,786 1,285,786 1,285,786 1,285,786 1,285,786 1,285,786 1,285,786 1,285,786 1,285,786 1,285,786 1,285,786 1,285,786 1,285,786 1,285,786 1,285,786 1,285,786 1,285,786 1,285,786 1,285,786 1,285,786 1,285,786 1,285,786 1,285,786 1,285,786 1,285,786 1,285,786 1,285,786 1,285,786 1,285,786 1,285,786 1,285,786 1,285,786 1,285,786 1,285,786 1,285,786 1,285,786 1,285,786 1,285,786 1,285,786 1,285,786 1,285,786 1,285,786 1,285,786 1,285,786 1,285,786 1,285,786 1,285,786 1,285,786 1,285,786 1,285,786 1,285,786 1,285,786 1,285,786 1,285,786 1,285,786 1,285,786 1,285,786 1,285,786 1,285,786 1,285,786 1,285,786 1,285,786 1,285,786 1,285,786 1,285,786 1,285,786 1,285,786 1,285,786 1,285,786 1,285,786 1,285,786 1,285,786 1,285,786 1,285,786 1,285,786 1,285,786 1,285,786 1,285,786 1,285,786 1,285,786 1,285,786 1,285,786 1,285,786 1,285,786 1,285,786 1,285,786 1,285,786 1,285,786 1,285,786 1,285,786 1,285,786 1,285,786 1,285,786 1,285,786 1,285,786 1,285,786 1,285,786 1,285,786 1,285,786 1,285,786 1,285,786 1,285,786 1,285,786 1,285,786 1,285,786 1,285,786 1,285,786 1,285,786 1,285,786 1,285,786 1,285,786 1,285,786 1,285,786 1,285,786 1,285,786 1,285,786 1,285,786 1,285,786 1,285,786 1,285,786 1,285,786 1,285,786 1,285,786 1,285,786 1,285,786 1,285,786 1,285,786 1,285,786 1,285,786 1,285,786 1,285,786 1,285,786 1,285,786 1,285,786 1,285,786 1,285,786 1,285,786 1,285,786 1,285,786 1,285,786 1,285,786 1,285,786 1,285,786 1,285,786 1,285,786 1,285,786 1,285,786 1,285,786 1,285,786 1,285,786 1,285,786 1,285,786 1,285,786 1,285,786 1,285,786 1,28		Montana						
Adjusted Base			PROMOTIC	ON OF T	HE ARTS		1,290,459	1,274,319
Adjusted Base				Ongoir	ng		1,290,459	
Federal Fund 695,741 590,880 696,741 690,874 690,874 690,874 690,874 690,874 690,874 690,874 690,874 690,874 690,874 690,874 690,874 690,874 690,874 690,874 690,874 690,874 690,874 690,874 690,874 690,874 690,874 690,874 690,874 690,874 690,874 690,874 690,874 690,874 690,874 690,874 690,874 690,874 690,874 690,874 690,874 690,874 690,874 690,874 690,874 690,874 690,874 690,874 690,874 690,874 690,874 690,874 690,874 690,874 690,874 690,874 690,874 690,874 690,874 690,874 690,874 690,874 690,874 690,874 690,874 690,874 690,874 690,874 690,874 690,874 690,874 690,874 690,874 690,874 690,874 690,874 690,874 690,874 690,874 690,874 690,874 690,874 690,874 690,874 690,874 690,874 690,874 690,874 690,874 690,874 690,874 690,874 690,874 690,874 690,874 690,874 690,874 690,874 690,874 690,874 690,874 690,874 690,874 690,874 690,874 690,874 690,874 690,874 690,874 690,874 690,874 690,874 690,874 690,874 690,874 690,874 690,874 690,874 690,874 690,874 690,874 690,874 690,874 690,874 690,874 690,874 690,874 690,874 690,874 690,874 690,874 690,874 690,874 690,874 690,874 690,874 690,874 690,874 690,874 690,874 690,874 690,874 690,874 690,874 690,874 690,874 690,874 690,874 690,874 690,874 690,874 690,874 690,874 690,874 690,874 690,874 690,874 690,874 690,874 690,874 690,874 690,874 690,874 690,874 690,874 690,874 690,874 690,874 690,874 690,874 690,874 690,874 690,874 690,874 690,874 690,874 690,874 690,874 690,874 690,874 690,874 690,874 690,874 690,874 690,874 690,874 690,874 690,874 690,874 690,874 690,874 690,874 690,874 690,874 690,874 690,874 690,874 690,874 690,874 690,874 690,874 690,874 690,874 690,874 690,874								
NP6101 - Fixed Cost Workers Comp Mgmt Pgm					,	Endoral Fund		
Site Special Fund								
NP6101 - Fixed Cost Workers Comp Mgmt Pgm								
Federal Fund 177 154 125 125 126 126 126 126 126 126 126 126 126 126 126 126 126 126 126 126 126 126 126 126 126 126 126 126 126 126 126 126 126 126 126 126 126 126 126 126 126 126 126 126 126 126 126 126 126 126 126 126 126 126 126 126 126 126 126 126 126 126 126 126 126 126 126 126 126 126 126 126 126 126 126 126 126 126 126 126 126 126 126 126 126 126 126 126 126 126 126 126 126 126 126 126 126 126 126 126 126 126 126 126 126 126 126 126 126 126 126 126 126 126 126 126 126 126 126 126 126 126 126 126 126 126 126 126 126 126 126 126 126 126 126 126 126 126 126 126 126 126 126 126 126 126 126 126 126 126 126 126 126 126 126 126 126 126 126 126 126 126 126 126 126 126 126 126 126 126 126 126 126 126 126 126 126 126 126 126 126 126 126 126 126 126 126 126 126 126 126 126 126 126 126 126 126 126 126 126 126 126 126 126 126 126 126 126 126 126 126 126 126 126 126 126 126 126 126 126 126 126 126 126 126 126 126 126 126 126 126 126 126 126 126 126 126 126 126 126 126 126 126 126 126 126 126 126 126 126 126 126 126 126 126 126 126 126 126 126 126 126 126 126 126 126 126 126 126 126 126 126 126 126 126 126 126 126 126 126 126 126 126 126 126 126 126 126 126 126 126 126 126 126 126 126 126 126 126 126 126 126 126 126 126 126 126 126 126 126 126 126 126 126 126 126 126 126 126 126 126 126 126 126 126 126 126 126 126 126 126 126 126 126 126 126 126 126 1						State Special Fund	211,342	206,588
Federal Fund 177 154 155 152 152 152 152 152 152 152 152 152 152 152 152 152 152 152 152 152 152 152 152 152 152 152 152 152 152 152 152 152 152 152 152 152 152 152 152 152 152 152 152 152 152 152 152 152 152 152 152 152 152 152 152 152 152 152 152 152 152 152 152 152 152 152 152 152 152 152 152 152 152 152 152 152 152 152 152 152 152 152 152 152 152 152 152 152 152 152 152 152 152 152 152 152 152 152 152 152 152 152 152 152 152 152 152 152 152 152 152 152 152 152 152 152 152 152 152 152 152 152 152 152 152 152 152 152 152 152 152 152 152 152 152 152 152 152 152 152 152 152 152 152 152 152 152 152 152 152 152 152 152 152 152 152 152 152 152 152 152 152 152 152 152 152 152 152 152 152 152 152 152 152 152 152 152 152 152 152 152 152 152 152 152 152 152 152 152 152 152 152 152 152 152 152 152 152 152 152 152 152 152 152 152 152 152 152 152 152 152 152 152 152 152 152 152 152 152 152 152 152 152 152 152 152 152 152 152 152 152 152 152 152 152 152 152 152 152 152 152 152 152 152 152 152 152 152 152 152 152 152 152 152 152 152 152 152 152 152 152 152 152 152 152 152 152 152 152 152 152 152 152 152 152 152 152 152 152 152 152 152 152 152 152 152 152 152 152 152 152 152 152 152 152 152 152 152 152 152 152 152 152 152 152 152 152 152 152 152 152 152 152 152 152 152 152 152 152 152 152 152 152 152 152 152 152 152 152 152 152 152 152 152 152 152 152 152 1								
Federal Fund 177 154 125 125 126 126 126 126 126 126 126 126 126 126 126 126 126 126 126 126 126 126 126 126 126 126 126 126 126 126 126 126 126 126 126 126 126 126 126 126 126 126 126 126 126 126 126 126 126 126 126 126 126 126 126 126 126 126 126 126 126 126 126 126 126 126 126 126 126 126 126 126 126 126 126 126 126 126 126 126 126 126 126 126 126 126 126 126 126 126 126 126 126 126 126 126 126 126 126 126 126 126 126 126 126 126 126 126 126 126 126 126 126 126 126 126 126 126 126 126 126 126 126 126 126 126 126 126 126 126 126 126 126 126 126 126 126 126 126 126 126 126 126 126 126 126 126 126 126 126 126 126 126 126 126 126 126 126 126 126 126 126 126 126 126 126 126 126 126 126 126 126 126 126 126 126 126 126 126 126 126 126 126 126 126 126 126 126 126 126 126 126 126 126 126 126 126 126 126 126 126 126 126 126 126 126 126 126 126 126 126 126 126 126 126 126 126 126 126 126 126 126 126 126 126 126 126 126 126 126 126 126 126 126 126 126 126 126 126 126 126 126 126 126 126 126 126 126 126 126 126 126 126 126 126 126 126 126 126 126 126 126 126 126 126 126 126 126 126 126 126 126 126 126 126 126 126 126 126 126 126 126 126 126 126 126 126 126 126 126 126 126 126 126 126 126 126 126 126 126 126 126 126 126 126 126 126 126 126 126 126 126 126 126 126 126 126 126 126 126 126 126 126 126 126 126 126 126 126 126 126 126 126 126 126 126 126 126 1					NP6101 - Fixed Cost Workers Comp Mgmt Pgm		385	334
PL5 - Present Law Adjustments						Federal Fund		
PL5 - Present Law Adjustments								
PL5 - Present Law Adjustments								
Federal Fund 4,920 5,471						State Special Fund	03	55
Federal Fund 4,920 5,471								
PL7 - Remove Telephone Move Charges					PL5 - Present Law Adjustments			
State Special Fund						Federal Fund	4,920	5,471
State Special Fund						General Fund	3,873	4,306
PL7 - Remove Telephone Move Charges General Fund General Fun								
Office of Public Instruction 827,714,348 848,187,150							.,	5,55=
Office of Public Instruction 827,714,348 848,187,150					PL 7 - Pemove Telephone Move Charges		(6.150)	(6.150)
Description Section					FL7 - Remove Telephone Move Charges			
Adjusted Base S02,877,037 S02,997,347						General Fund	(6,150)	(6,150)
Adjusted Base S02,877,037 S02,997,347						_		
New York State S		Office of					827,714,348	
Adjusted Base 759,910,780 759,910,780 759,910,780 125,599,516 125,599,516 125,599,516 125,599,516 125,599,516 633,561,264 633,561,264 750,000 750,000 750,000 750,000 750,000 750,000 750,000 750,000 750,000 750,000 750,000 750,000 750,000 750,000 750,000 750,000 750,000 750,000 750,000 750,000 750,000 750,000 750,000 750,000 750,000 750,000 750,000 750,000 750,000 750,000 750,000 750,000 750,000 750,000 750,000 750,000 750,000 750,000 750,000 750,000 750,000 750,000 750,000 750,000 750,000 750,000 750,000 750,000 750,000 750,000 750,000 750,000 750,000 750,000 750,000 750,000 750,000 750,000 750,000 750,000 750,000 750,000 750,000 750,000 750,000 750,000 750,000 750,000 750,000 750,000 750,000 750,000 750,000 750,000 750,000 750,000 750,000 750,000 750,000 750,000 750,000 750,000 750,000 750,000 750,000 750,000 750,000 750,000 750,000 750,000 750,000 750,000 750,000 750,000 750,000 750,000 750,000 750,000 750,000 750,000 750,000 750,000 750,000 750,000 750,000 750,000 750,000 750,000 750,000 750,000 750,000 750,000 750,000 750,000 750,000 750,000 750,000 750,000 750,000 750,000 750,000 750,000 750,000 750,000 750,000 750,000 750,000 750,000 750,000 750,000 750,000 750,000 750,000 750,000 750,000 750,000 750,000 750,000 750,000 750,000 750,000 750,000 750,000 750,000 750,000 750,000 750,000 750,000 750,000 750,000 750,000 750,000 750,000 750,000 750,000 750,000 750,000 750,000 750,000 750,000 750,000 750,000 750,000 750,000 750,000 750,000 750,000 750,000 750,000 750,000 750,000 750,000 750,000 750,000 750,000 750,000 750,000 750,000 750,000 750,000 750,000 750,000 750,000 750,000 750,000 750,000 750,000 750,000 750,000 750,000 750,000 750,000 750,000 750,000 750,000 750,000 750,000 750,000 750,000 750,000 750,000 750,000 750,000 750,000 750,000 750,000 750,000 750,000 750,000 750,000 750,000 750,000 750,000 750,000 750,000 750,000 750,000 750,000 750,000 750,000 750,000 750,000 750,000 750,000 750,000 750,000 750,000 750,000 750,000 750,000 750,000 750,000 750,000 750,000 750,000 750,000 750,000 750,000 750,000			LOCAL ED	UCATIO	ON ACTIVITIES		802,877,037	822,997,347
Federal Fund 125,599,516 125,599,516 633,561,264 633,561,264 633,561,264 633,561,264 633,561,264 633,561,264 633,561,264 633,561,264 633,561,264 633,561,264 633,561,264 633,561,264 633,561,264 633,561,264 633,561,264 633,561,264 633,561,264 633,561,264 633,561,264 633,561,264 633,561,264 633,561,264 633,561,264 633,561,264 633,561,264 633,561,264 633,561,264 633,561,264 633,561,264 633,561,264 633,561,264 633,561,264 633,561,264 633,561,264 633,561,264 633,561,264 633,561,264 633,561,264 633,561,264 633,561,264 633,561,264 633,561,264 633,561,264 633,561,264 633,561,264 633,561,264 633,561,264 633,561,264 633,561,264 633,561,264 633,561,264 633,561,264 633,561,264 633,561,264 633,561,264 633,561,264 633,561,264 633,561,264 633,561,264 633,561,264 633,561,264 633,561,264 633,561,264 633,561,264 633,561,264 633,561,264 633,561,264 633,561,264 633,561,264 633,561,264 633,561,264 633,561,264 633,561,264 633,561,264 633,561,264 633,561,264 633,561,264 633,561,264 633,561,264 633,561,264 633,561,264 633,561,264 633,561,264 633,561,264 633,561,264 633,561,264 633,561,264 633,561,264 633,561,264 633,561,264 633,561,264 633,561,264 633,561,264 633,561,264 633,561,264 633,561,264 633,561,264 633,561,264 633,561,264 633,561,264 633,561,264 633,561,264 633,561,264 633,561,264 633,561,264 633,561,264 633,561,264 633,561,264 633,561,264 633,561,264 633,561,264 633,561,264 633,561,264 633,561,264 633,561,264 633,561,264 633,561,264 633,561,264 633,561,264 633,561,264 633,561,264 633,561,264 633,561,264 633,561,264 633,561,264 633,561,264 633,561,264 633,561,264 633,561,264 633,561,264 633,561,264 633,561,264 633,561,264 633,561,264 633,561,264 633,561,264 633,561,264 633,561,264 633,561,264 633,561,264 633,561,264 633,561,264 633,561,264				Ongoir	ng		802,877,037	822,997,347
Federal Fund 125,599,516 125,599,516 633,561,264 633,561,264 633,561,264 633,561,264 633,561,264 633,561,264 633,561,264 633,561,264 633,561,264 633,561,264 633,561,264 633,561,264 633,561,264 633,561,264 633,561,264 633,561,264 633,561,264 633,561,264 633,561,264 633,561,264 633,561,264 633,561,264 633,561,264 633,561,264 633,561,264 633,561,264 633,561,264 633,561,264 633,561,264 633,561,264 633,561,264 633,561,264 633,561,264 633,561,264 633,561,264 633,561,264 633,561,264 633,561,264 633,561,264 633,561,264 633,561,264 633,561,264 633,561,264 633,561,264 633,561,264 633,561,264 633,561,264 633,561,264 633,561,264 633,561,264 633,561,264 633,561,264 633,561,264 633,561,264 633,561,264 633,561,264 633,561,264 633,561,264 633,561,264 633,561,264 633,561,264 633,561,264 633,561,264 633,561,264 633,561,264 633,561,264 633,561,264 633,561,264 633,561,264 633,561,264 633,561,264 633,561,264 633,561,264 633,561,264 633,561,264 633,561,264 633,561,264 633,561,264 633,561,264 633,561,264 633,561,264 633,561,264 633,561,264 633,561,264 633,561,264 633,561,264 633,561,264 633,561,264 633,561,264 633,561,264 633,561,264 633,561,264 633,561,264 633,561,264 633,561,264 633,561,264 633,561,264 633,561,264 633,561,264 633,561,264 633,561,264 633,561,264 633,561,264 633,561,264 633,561,264 633,561,264 633,561,264 633,561,264 633,561,264 633,561,264 633,561,264 633,561,264 633,561,264 633,561,264 633,561,264 633,561,264 633,561,264 633,561,264 633,561,264 633,561,264 633,561,264 633,561,264 633,561,264 633,561,264 633,561,264 633,561,264 633,561,264 633,561,264 633,561,264 633,561,264 633,561,264 633,561,264 633,561,264 633,561,264 633,561,264 633,561,264 633,561,264 633,561,264 633,561,264 633,561,264 633,561,264 633,561,264 633,561,264					Adjusted Base		759,910,780	759,910,780
NP5 - Special Education Inflation						Federal Fund		
NP5 - Special Education Inflation							125 599 516	
NP5 - Special Education Inflation 1,500,649 3,044,906								633 561 264
Ceneral Fund 1,500,649 3,044,906						General Fund	633,561,264	
Ceneral Fund 1,500,649 3,044,906						General Fund	633,561,264	
PL1 - K-12 BASE Aid - Present Law						General Fund	633,561,264 750,000	750,000
PL1 - K-12 BASE Aid - Present Law					NP5 - Special Education Inflation	General Fund	633,561,264 750,000	750,000 3,044,906
PL10 - School Block Grants - HB 124 777,830 1,171,185					NP5 - Special Education Inflation	General Fund State Special Fund	633,561,264 750,000 1,500,649	750,000 3,044,906
PL10 - School Block Grants - HB 124 777,830 1,171,185					NP5 - Special Education Inflation	General Fund State Special Fund	633,561,264 750,000 1,500,649	750,000 3,044,906
PL10 - School Block Grants - HB 124 777,830 1,171,185						General Fund State Special Fund	633,561,264 750,000 1,500,649 1,500,649	750,000 3,044,906 3,044,906
Ceneral Fund 777,830 1,171,185						General Fund State Special Fund General Fund	633,561,264 750,000 1,500,649 1,500,649 26,582,635	750,000 3,044,906 3,044,906 41,947,779
Ceneral Fund 777,830 1,171,185						General Fund State Special Fund General Fund	633,561,264 750,000 1,500,649 1,500,649 26,582,635	750,000 3,044,906 3,044,906 41,947,779
PL100 - Guarantee Account Adjustment 2,495,998 1,967,998 General Fund 2,495,998 1,967,998 PL11 - School Facilities Reimbursement 525,000 525,000 General Fund 525,000 525,000 PL18 - Biennial Appropriations - Program 09 319,024 319,024 General Fund 319,024 319,024 PL2 - Special Education-Maintain Fiscal Effort 1,233,764 1,233,764 General Fund 1,233,764 1,233,764 PL20 - Federal Grant Award Adj - Program 09 8,929,928 11,754,928 Federal Fund 8,929,928 11,754,928 PL201 - K-12 BASE Aid - Present Law ANB Adjust 401,429 821,983 General Fund 401,429 821,983 PL4 - Pupil Transportation - PL 200,000 300,000					PL1 - K-12 BASE Aid - Present Law	General Fund State Special Fund General Fund	633,561,264 750,000 1,500,649 1,500,649 26,582,635 26,582,635	750,000 3,044,906 3,044,906 41,947,779 41,947,779
General Fund 2,495,998 1,967,998 1,967,998 1,967,998 1,967,998 1,967,998 1,967,998 1,967,998 1,967,998 1,967,998 1,967,998 1,967,998 1,967,998 1,967,998 1,967,998 1,967,998 1,967,998 1,967,998 1,967,998 1,967,998 1,967,998 1,967,998 1,967,998 1,967,900 1,967,900 1,967,900 1,967,900 1,967,900 1,967,900 1,967,900 1,967,998 1,967,998 1,967,998 1,967,998 1,967,998 1,967,998 1,967,998 1,967,998 1,967,998 1,967,998 1,967,998 1,967,998 1,967,998 1,967,998 1,967,998 1,967,998 1,967,998 1,967,998 1,967,998 1,967,998 1,967,998 1,967,998 1,967,998 1,967,998 1,967,998 1,967,998 1,967,998 1,967,998 1,967,998 1,967,998 1,967,998 1,967,998 1,967,998 1,967,998 1,967,998 1,967,998 1,967,998 1,967,998 1,967,998 1,967,998 1,967,998 1,967,998 1,967,998 1,967,998 1,967,998 1,967,998 1,967,998 1,967,998 1,967,998 1,967,998 1,967,998 1,967,998 1,967,998 1,967,998 1,967,998 1,967,998 1,967,998 1,967,998 1,967,998 1,967,998 1,967,998 1,967,998 1,967,998 1,967,998 1,967,998 1,967,998 1,967,998 1,967,998 1,967,998 1,967,998 1,967,998 1,967,998 1,967,998 1,967,998 1,967,998 1,967,998 1,967,998 1,967,998 1,967,998 1,967,998 1,967,998 1,967,998 1,967,998 1,967,998 1,967,998 1,967,998 1,967,998 1,967,998 1,967,998 1,967,998 1,967,998 1,967,998 1,967,998 1,967,998 1,967,998 1,967,998 1,967,998 1,967,998 1,967,998 1,967,998 1,967,998 1,967,998 1,967,998 1,967,998 1,967,998 1,967,998 1,967,998 1,967,998 1,967,998 1,967,998 1,967,998 1,967,998 1,967,998 1,967,998 1,967,998 1,967,998 1,967,998 1,967,998 1,967,998 1,967,998 1,967,998 1,967,998 1,967,998 1,967,998 1,967,998 1,967,998 1,967,998 1,967,998 1,967,998 1,967,998 1,967,998 1,967,998 1,967,998 1,967,998 1,967,998 1,967,998 1,967,998 1,967,998 1,967,998 1					PL1 - K-12 BASE Aid - Present Law	General Fund State Special Fund General Fund General Fund	633,561,264 750,000 1,500,649 1,500,649 26,582,635 26,582,635 777,830	750,000 3,044,906 3,044,906 41,947,779 41,947,779 1,171,185
General Fund 2,495,998 1,967,998 1,967,998 1,967,998 1,967,998 1,967,998 1,967,998 1,967,998 1,967,998 1,967,998 1,967,998 1,967,998 1,967,998 1,967,998 1,967,998 1,967,998 1,967,998 1,967,998 1,967,998 1,967,998 1,967,998 1,967,998 1,967,998 1,967,900 1,967,900 1,967,900 1,967,900 1,967,900 1,967,900 1,967,900 1,967,998 1,967,998 1,967,998 1,967,998 1,967,998 1,967,998 1,967,998 1,967,998 1,967,998 1,967,998 1,967,998 1,967,998 1,967,998 1,967,998 1,967,998 1,967,998 1,967,998 1,967,998 1,967,998 1,967,998 1,967,998 1,967,998 1,967,998 1,967,998 1,967,998 1,967,998 1,967,998 1,967,998 1,967,998 1,967,998 1,967,998 1,967,998 1,967,998 1,967,998 1,967,998 1,967,998 1,967,998 1,967,998 1,967,998 1,967,998 1,967,998 1,967,998 1,967,998 1,967,998 1,967,998 1,967,998 1,967,998 1,967,998 1,967,998 1,967,998 1,967,998 1,967,998 1,967,998 1,967,998 1,967,998 1,967,998 1,967,998 1,967,998 1,967,998 1,967,998 1,967,998 1,967,998 1,967,998 1,967,998 1,967,998 1,967,998 1,967,998 1,967,998 1,967,998 1,967,998 1,967,998 1,967,998 1,967,998 1,967,998 1,967,998 1,967,998 1,967,998 1,967,998 1,967,998 1,967,998 1,967,998 1,967,998 1,967,998 1,967,998 1,967,998 1,967,998 1,967,998 1,967,998 1,967,998 1,967,998 1,967,998 1,967,998 1,967,998 1,967,998 1,967,998 1,967,998 1,967,998 1,967,998 1,967,998 1,967,998 1,967,998 1,967,998 1,967,998 1,967,998 1,967,998 1,967,998 1,967,998 1,967,998 1,967,998 1,967,998 1,967,998 1,967,998 1,967,998 1,967,998 1,967,998 1,967,998 1,967,998 1,967,998 1,967,998 1,967,998 1,967,998 1,967,998 1,967,998 1,967,998 1,967,998 1,967,998 1,967,998 1,967,998 1,967,998 1,967,998 1,967,998 1,967,998 1,967,998 1,967,998 1,967,998 1,967,998 1,967,998 1,967,998 1,967,998 1					PL1 - K-12 BASE Aid - Present Law	General Fund State Special Fund General Fund General Fund	633,561,264 750,000 1,500,649 1,500,649 26,582,635 26,582,635 777,830	750,000 3,044,906 3,044,906 41,947,779 41,947,779 1,171,185
General Fund 2,495,998 1,967,998 1,967,998 1,967,998 1,967,998 1,967,998 1,967,998 1,967,998 1,967,998 1,967,998 1,967,998 1,967,998 1,967,998 1,967,998 1,967,998 1,967,998 1,967,998 1,967,998 1,967,998 1,967,998 1,967,998 1,967,998 1,967,998 1,967,900 1,967,900 1,967,900 1,967,900 1,967,900 1,967,900 1,967,900 1,967,998 1,967,998 1,967,998 1,967,998 1,967,998 1,967,998 1,967,998 1,967,998 1,967,998 1,967,998 1,967,998 1,967,998 1,967,998 1,967,998 1,967,998 1,967,998 1,967,998 1,967,998 1,967,998 1,967,998 1,967,998 1,967,998 1,967,998 1,967,998 1,967,998 1,967,998 1,967,998 1,967,998 1,967,998 1,967,998 1,967,998 1,967,998 1,967,998 1,967,998 1,967,998 1,967,998 1,967,998 1,967,998 1,967,998 1,967,998 1,967,998 1,967,998 1,967,998 1,967,998 1,967,998 1,967,998 1,967,998 1,967,998 1,967,998 1,967,998 1,967,998 1,967,998 1,967,998 1,967,998 1,967,998 1,967,998 1,967,998 1,967,998 1,967,998 1,967,998 1,967,998 1,967,998 1,967,998 1,967,998 1,967,998 1,967,998 1,967,998 1,967,998 1,967,998 1,967,998 1,967,998 1,967,998 1,967,998 1,967,998 1,967,998 1,967,998 1,967,998 1,967,998 1,967,998 1,967,998 1,967,998 1,967,998 1,967,998 1,967,998 1,967,998 1,967,998 1,967,998 1,967,998 1,967,998 1,967,998 1,967,998 1,967,998 1,967,998 1,967,998 1,967,998 1,967,998 1,967,998 1,967,998 1,967,998 1,967,998 1,967,998 1,967,998 1,967,998 1,967,998 1,967,998 1,967,998 1,967,998 1,967,998 1,967,998 1,967,998 1,967,998 1,967,998 1,967,998 1,967,998 1,967,998 1,967,998 1,967,998 1,967,998 1,967,998 1,967,998 1,967,998 1,967,998 1,967,998 1,967,998 1,967,998 1,967,998 1,967,998 1,967,998 1,967,998 1,967,998 1,967,998 1,967,998 1,967,998 1,967,998 1,967,998 1,967,998 1,967,998 1,967,998 1,967,998 1					PL1 - K-12 BASE Aid - Present Law	General Fund State Special Fund General Fund General Fund	633,561,264 750,000 1,500,649 1,500,649 26,582,635 26,582,635 777,830	750,000 3,044,906 3,044,906 41,947,779 41,947,779 1,171,185 1,171,185
PL11 - School Facilities Reimbursement 525,000 525,000 General Fund 525,000 525,000 PL18 - Biennial Appropriations - Program 09 319,024 319,024 General Fund 319,024 319,024 PL2 - Special Education-Maintain Fiscal Effort 1,233,764 1,233,764 General Fund 1,233,764 1,233,764 PL20 - Federal Grant Award Adj - Program 09 8,929,928 11,754,928 Federal Fund 8,929,928 11,754,928 PL201 - K-12 BASE Aid - Present Law ANB Adjust 401,429 821,983 General Fund 401,429 821,983 PL4 - Pupil Transportation - PL General Fund 200,000 300,000					PL1 - K-12 BASE Aid - Present Law PL10 - School Block Grants - HB 124	General Fund State Special Fund General Fund General Fund	633,561,264 750,000 1,500,649 1,500,649 26,582,635 26,582,635 777,830 777,830	750,000 3,044,906 3,044,906 41,947,779 41,947,779 1,171,185 1,171,185
General Fund 525,000 525,000					PL1 - K-12 BASE Aid - Present Law PL10 - School Block Grants - HB 124	General Fund State Special Fund General Fund General Fund General Fund	633,561,264 750,000 1,500,649 1,500,649 26,582,635 26,582,635 777,830 777,830 2,495,998	750,000 3,044,906 3,044,906 41,947,779 41,947,779 1,171,185 1,171,185 1,967,998
General Fund 525,000 525,000					PL1 - K-12 BASE Aid - Present Law PL10 - School Block Grants - HB 124	General Fund State Special Fund General Fund General Fund General Fund	633,561,264 750,000 1,500,649 1,500,649 26,582,635 26,582,635 777,830 777,830 2,495,998	750,000 3,044,906 3,044,906 41,947,779 41,947,779 1,171,185 1,171,185 1,967,998
PL18 - Biennial Appropriations - Program 09 319,024 319,024 319,024 319,024 319,024 319,024 319,024 319,024 319,024 319,024 319,024 319,024 319,024 319,024 319,024 319,024 319,024 319,024 319,024 319,024 319,024 319,024 319,024 319,024 319,024 319,024 319,024 All 233,764 1,233,764 1,233,764 1,233,764 1,233,764 1,233,764 1,233,764 1,233,764 1,233,764 1,233,764 1,233,764 1,233,764 1,233,764 1,233,764 1,233,764 1,233,764 1,233,764 1,233,764 1,233,764 1,233,764 1,233,764 1,233,764 1,233,764 1,233,764 1,233,764 1,233,764 1,233,764 <t< td=""><td></td><td></td><td></td><td></td><td>PL10 - School Block Grants - HB 124 PL100 - Guarantee Account Adjustment</td><td>General Fund State Special Fund General Fund General Fund General Fund</td><td>633,561,264 750,000 1,500,649 1,500,649 26,582,635 26,582,635 777,830 777,830 2,495,998 2,495,998</td><td>750,000 3,044,906 3,044,906 41,947,779 41,947,779 1,171,185 1,171,185 1,967,998 1,967,998</td></t<>					PL10 - School Block Grants - HB 124 PL100 - Guarantee Account Adjustment	General Fund State Special Fund General Fund General Fund General Fund	633,561,264 750,000 1,500,649 1,500,649 26,582,635 26,582,635 777,830 777,830 2,495,998 2,495,998	750,000 3,044,906 3,044,906 41,947,779 41,947,779 1,171,185 1,171,185 1,967,998 1,967,998
General Fund 319,024 319,024 319,024					PL10 - School Block Grants - HB 124 PL100 - Guarantee Account Adjustment	General Fund General Fund General Fund General Fund General Fund General Fund	633,561,264 750,000 1,500,649 1,500,649 26,582,635 26,582,635 777,830 777,830 2,495,998 2,495,998 525,000	750,000 3,044,906 3,044,906 41,947,779 41,947,779 1,171,185 1,171,185 1,967,998 1,967,998 525,000
General Fund 319,024 319,024 319,024					PL10 - School Block Grants - HB 124 PL100 - Guarantee Account Adjustment	General Fund General Fund General Fund General Fund General Fund General Fund	633,561,264 750,000 1,500,649 1,500,649 26,582,635 26,582,635 777,830 777,830 2,495,998 2,495,998 525,000	750,000 3,044,906 3,044,906 41,947,779 41,947,779 1,171,185 1,171,185 1,967,998 1,967,998 525,000
PL2 - Special Education-Maintain Fiscal Effort 1,233,764 1,233,764 1,233,764 1,233,764 1,233,764 1,233,764 1,233,764 1,233,764 1,233,764 1,233,764 1,233,764 1,233,764 1,233,764 1,233,764 1,233,764 1,233,764 1,233,764 1,233,764 1,233,764 1,233,764 1,233,764 1,233,764 1,233,764 1,233,764 1,233,764 1,233,764 1,233,764 1,233,764 1,233,764 1,233,764 1,233,764 1,233,764 1,233,764 1,233,764 1,233,764 1,233,764 1,233,764 1,233,764 1,233,764 1,233,764 1,233,764 1,233,764 1,233,764 1,233,764 1,233,764 1,233,764 1,233,764 1,233,764 1,233,764 1,233,764 1,233,764 1,233,764 1,233					PL10 - School Block Grants - HB 124 PL100 - Guarantee Account Adjustment PL111 - School Facilities Reimbursement	General Fund General Fund General Fund General Fund General Fund General Fund	633,561,264 750,000 1,500,649 1,500,649 26,582,635 26,582,635 777,830 777,830 2,495,998 2,495,998 525,000 525,000	750,000 3,044,906 3,044,906 41,947,779 41,947,779 1,171,185 1,967,998 1,967,998 525,000 525,000
PL2 - Special Education-Maintain Fiscal Effort 1,233,764 1,233,764 1,233,764 1,233,764 1,233,764 1,233,764 1,233,764 1,233,764 1,233,764 1,233,764 1,233,764 1,233,764 1,233,764 1,233,764 1,233,764 1,233,764 1,233,764 1,233,764 1,233,764 1,233,764 1,233,764 1,233,764 1,233,764 1,233,764 1,233,764 1,233,764 1,233,764 1,233,764 1,233,764 1,233,764 1,233,764 1,233,764 1,233,764 1,233,764 1,233,764 1,233,764 1,233,764 1,233,764 1,233,764 1,233,764 1,233,764 1,233,764 1,233,764 1,233,764 1,233,764 1,233,764 1,233,764 1,233,764 1,233,764 1,233,764 1,233,764 1,233,764 1,233					PL10 - School Block Grants - HB 124 PL100 - Guarantee Account Adjustment PL111 - School Facilities Reimbursement	General Fund General Fund General Fund General Fund General Fund General Fund	633,561,264 750,000 1,500,649 1,500,649 26,582,635 26,582,635 777,830 777,830 2,495,998 2,495,998 525,000 525,000	750,000 3,044,906 3,044,906 41,947,779 41,947,779 1,171,185 1,967,998 1,967,998 525,000 525,000
PL20 - Federal Grant Award Adj - Program 09 8,929,928 11,754,928 Federal Fund 8,929,928 11,754,928 Federal Fund 8,929,928 11,754,928 PL201 - K-12 BASE Aid - Present Law ANB Adjust 401,429 821,983 PL4 - Pupil Transportation - PL 200,000 300,000 General Fund 200,000 300,000					PL10 - School Block Grants - HB 124 PL100 - Guarantee Account Adjustment PL111 - School Facilities Reimbursement	General Fund	633,561,264 750,000 1,500,649 1,500,649 26,582,635 26,582,635 777,830 777,830 2,495,998 2,495,998 525,000 525,000 319,024	750,000 3,044,906 3,044,906 41,947,779 41,947,779 1,171,185 1,967,998 1,967,998 525,000 525,000 319,024
PL20 - Federal Grant Award Adj - Program 09 8,929,928 11,754,928 Federal Fund 8,929,928 11,754,928 Federal Fund 8,929,928 11,754,928 PL201 - K-12 BASE Aid - Present Law ANB Adjust 401,429 821,983 PL4 - Pupil Transportation - PL 200,000 300,000 General Fund 200,000 300,000					PL10 - School Block Grants - HB 124 PL100 - Guarantee Account Adjustment PL111 - School Facilities Reimbursement	General Fund	633,561,264 750,000 1,500,649 1,500,649 26,582,635 26,582,635 777,830 777,830 2,495,998 2,495,998 525,000 525,000 319,024	750,000 3,044,906 3,044,906 41,947,779 41,947,779 1,171,185 1,967,998 1,967,998 525,000 525,000 319,024
PL20 - Federal Grant Award Adj - Program 09 8,929,928 11,754,928 Federal Fund 8,929,928 11,754,928 PL201 - K-12 BASE Aid - Present Law ANB Adjust 401,429 821,983 General Fund 401,429 821,983 PL4 - Pupil Transportation - PL 200,000 300,000 General Fund 200,000 300,000 General Fund 200,000 300,000					PL1 - K-12 BASE Aid - Present Law PL10 - School Block Grants - HB 124 PL100 - Guarantee Account Adjustment PL11 - School Facilities Reimbursement PL18 - Biennial Appropriations - Program 09	General Fund	633,561,264 750,000 1,500,649 1,500,649 26,582,635 26,582,635 777,830 777,830 2,495,998 2,495,998 525,000 525,000 319,024 319,024	750,000 3,044,906 3,044,906 41,947,779 41,947,779 1,171,185 1,171,185 1,967,998 1,967,998 525,000 525,000 319,024 319,024
PL201 - K-12 BASE Aid - Present Law ANB Adjust Federal Fund 8,929,928 11,754,928 General Fund 401,429 821,983 PL4 - Pupil Transportation - PL 200,000 300,000 General Fund 200,000 300,000 General Fund 200,000 300,000					PL1 - K-12 BASE Aid - Present Law PL10 - School Block Grants - HB 124 PL100 - Guarantee Account Adjustment PL11 - School Facilities Reimbursement PL18 - Biennial Appropriations - Program 09	General Fund	633,561,264 750,000 1,500,649 1,500,649 26,582,635 26,582,635 777,830 777,830 2,495,998 2,495,998 525,000 525,000 319,024 319,024 1,233,764	750,000 3,044,906 3,044,906 41,947,779 41,947,779 1,171,185 1,171,185 1,967,998 1,967,998 525,000 525,000 319,024 319,024 1,233,764
PL201 - K-12 BASE Aid - Present Law ANB Adjust Federal Fund 8,929,928 11,754,928 General Fund 401,429 821,983 PL4 - Pupil Transportation - PL 200,000 300,000 General Fund 200,000 300,000 General Fund 200,000 300,000					PL1 - K-12 BASE Aid - Present Law PL10 - School Block Grants - HB 124 PL100 - Guarantee Account Adjustment PL11 - School Facilities Reimbursement PL18 - Biennial Appropriations - Program 09	General Fund	633,561,264 750,000 1,500,649 1,500,649 26,582,635 26,582,635 777,830 777,830 2,495,998 2,495,998 525,000 525,000 319,024 319,024 1,233,764	750,000 3,044,906 3,044,906 41,947,779 41,947,779 1,171,185 1,171,185 1,967,998 1,967,998 525,000 525,000 319,024 319,024 1,233,764
PL201 - K-12 BASE Aid - Present Law ANB Adjust 401,429 821,983 General Fund 401,429 821,983 PL4 - Pupil Transportation - PL 200,000 300,000 General Fund 200,000 300,000					PL10 - School Block Grants - HB 124 PL100 - Guarantee Account Adjustment PL11 - School Facilities Reimbursement PL18 - Biennial Appropriations - Program 09 PL2 - Special Education-Maintain Fiscal Effort	General Fund	633,561,264 750,000 1,500,649 1,500,649 26,582,635 26,582,635 777,830 777,830 2,495,998 2,495,998 525,000 525,000 319,024 319,024 1,233,764 1,233,764	750,000 3,044,906 3,044,906 41,947,779 41,947,779 1,171,185 1,967,998 1,967,998 525,000 525,000 319,024 319,024 1,233,764 1,233,764
PL201 - K-12 BASE Aid - Present Law ANB Adjust 401,429 821,983 General Fund 401,429 821,983 PL4 - Pupil Transportation - PL 200,000 300,000 General Fund 200,000 300,000 General Fund 200,000 300,000					PL10 - School Block Grants - HB 124 PL100 - Guarantee Account Adjustment PL11 - School Facilities Reimbursement PL18 - Biennial Appropriations - Program 09 PL2 - Special Education-Maintain Fiscal Effort	General Fund	633,561,264 750,000 1,500,649 1,500,649 26,582,635 26,582,635 777,830 777,830 2,495,998 2,495,998 525,000 525,000 319,024 319,024 1,233,764 1,233,764	750,000 3,044,906 3,044,906 41,947,779 41,947,779 1,171,185 1,967,998 1,967,998 525,000 525,000 319,024 319,024 1,233,764 1,233,764
General Fund 401,429 821,983 PL4 - Pupil Transportation - PL 200,000 300,000 General Fund 200,000 300,000					PL10 - School Block Grants - HB 124 PL100 - Guarantee Account Adjustment PL11 - School Facilities Reimbursement PL18 - Biennial Appropriations - Program 09 PL2 - Special Education-Maintain Fiscal Effort	General Fund	633,561,264 750,000 1,500,649 1,500,649 26,582,635 26,582,635 777,830 777,830 2,495,998 2,495,998 525,000 525,000 319,024 319,024 1,233,764 1,233,764 8,929,928	750,000 3,044,906 3,044,906 41,947,779 41,947,779 1,171,185 1,967,998 1,967,998 525,000 525,000 319,024 319,024 1,233,764 1,233,764 11,754,928
General Fund 401,429 821,983 PL4 - Pupil Transportation - PL 200,000 300,000 General Fund 200,000 300,000					PL10 - School Block Grants - HB 124 PL100 - Guarantee Account Adjustment PL11 - School Facilities Reimbursement PL18 - Biennial Appropriations - Program 09 PL2 - Special Education-Maintain Fiscal Effort	General Fund	633,561,264 750,000 1,500,649 1,500,649 26,582,635 26,582,635 777,830 777,830 2,495,998 2,495,998 525,000 525,000 319,024 319,024 1,233,764 1,233,764 8,929,928	750,000 3,044,906 3,044,906 41,947,779 41,947,779 1,171,185 1,967,998 1,967,998 525,000 525,000 319,024 319,024 1,233,764 1,233,764 11,754,928
PL4 - Pupil Transportation - PL 200,000 300,000 General Fund 200,000 300,000					PL1 - K-12 BASE Aid - Present Law PL10 - School Block Grants - HB 124 PL100 - Guarantee Account Adjustment PL11 - School Facilities Reimbursement PL18 - Biennial Appropriations - Program 09 PL2 - Special Education-Maintain Fiscal Effort PL20 - Federal Grant Award Adj - Program 09	General Fund	633,561,264 750,000 1,500,649 1,500,649 26,582,635 26,582,635 777,830 777,830 2,495,998 2,495,998 525,000 525,000 319,024 319,024 1,233,764 1,233,764 8,929,928 8,929,928	750,000 3,044,906 3,044,906 41,947,779 41,947,779 1,171,185 1,967,998 1,967,998 525,000 525,000 319,024 319,024 1,233,764 1,233,764 11,754,928
General Fund 200,000 300,000					PL1 - K-12 BASE Aid - Present Law PL10 - School Block Grants - HB 124 PL100 - Guarantee Account Adjustment PL11 - School Facilities Reimbursement PL18 - Biennial Appropriations - Program 09 PL2 - Special Education-Maintain Fiscal Effort PL20 - Federal Grant Award Adj - Program 09	General Fund Feneral Fund Federal Fund	633,561,264 750,000 1,500,649 1,500,649 26,582,635 26,582,635 777,830 777,830 2,495,998 2,495,998 525,000 525,000 319,024 319,024 1,233,764 1,233,764 8,929,928 8,929,928	750,000 3,044,906 3,044,906 41,947,779 41,947,779 1,171,185 1,967,998 1,967,998 525,000 525,000 319,024 319,024 1,233,764 1,233,764 11,754,928 11,754,928 821,983
General Fund 200,000 300,000					PL1 - K-12 BASE Aid - Present Law PL10 - School Block Grants - HB 124 PL100 - Guarantee Account Adjustment PL11 - School Facilities Reimbursement PL18 - Biennial Appropriations - Program 09 PL2 - Special Education-Maintain Fiscal Effort PL20 - Federal Grant Award Adj - Program 09	General Fund Feneral Fund Federal Fund	633,561,264 750,000 1,500,649 1,500,649 26,582,635 26,582,635 777,830 777,830 2,495,998 2,495,998 525,000 525,000 319,024 319,024 1,233,764 1,233,764 8,929,928 8,929,928	750,000 3,044,906 3,044,906 41,947,779 41,947,779 1,171,185 1,967,998 1,967,998 525,000 525,000 319,024 319,024 1,233,764 1,233,764 11,754,928 11,754,928 821,983
					PL10 - School Block Grants - HB 124 PL100 - Guarantee Account Adjustment PL11 - School Facilities Reimbursement PL18 - Biennial Appropriations - Program 09 PL2 - Special Education-Maintain Fiscal Effort PL20 - Federal Grant Award Adj - Program 09 PL201 - K-12 BASE Aid - Present Law ANB Adjust	General Fund Feneral Fund Federal Fund	633,561,264 750,000 1,500,649 1,500,649 26,582,635 26,582,635 777,830 777,830 2,495,998 2,495,998 525,000 525,000 319,024 319,024 1,233,764 1,233,764 8,929,928 8,929,928 401,429 401,429	750,000 3,044,906 3,044,906 41,947,779 41,947,779 1,171,185 1,967,998 1,967,998 525,000 525,000 319,024 319,024 1,233,764 1,233,764 11,754,928 11,754,928 821,983
STATE LEVEL ACTIVITIES 24,837,311 25,189,803					PL10 - School Block Grants - HB 124 PL100 - Guarantee Account Adjustment PL11 - School Facilities Reimbursement PL18 - Biennial Appropriations - Program 09 PL2 - Special Education-Maintain Fiscal Effort PL20 - Federal Grant Award Adj - Program 09 PL201 - K-12 BASE Aid - Present Law ANB Adjust	General Fund	633,561,264 750,000 1,500,649 1,500,649 26,582,635 26,582,635 777,830 777,830 2,495,998 2,495,998 525,000 525,000 319,024 319,024 1,233,764 1,233,764 8,929,928 8,929,928 401,429 401,429 200,000	750,000 3,044,906 3,044,906 41,947,779 41,947,779 1,171,185 1,967,998 1,967,998 525,000 319,024 319,024 1,233,764 11,754,928 11,754,928 821,983 821,983 300,000
STATE LEVEL ACTIVITIES 24,837,311 25,189,803					PL10 - School Block Grants - HB 124 PL100 - Guarantee Account Adjustment PL11 - School Facilities Reimbursement PL18 - Biennial Appropriations - Program 09 PL2 - Special Education-Maintain Fiscal Effort PL20 - Federal Grant Award Adj - Program 09 PL201 - K-12 BASE Aid - Present Law ANB Adjust	General Fund	633,561,264 750,000 1,500,649 1,500,649 26,582,635 26,582,635 777,830 777,830 2,495,998 2,495,998 525,000 525,000 319,024 319,024 1,233,764 1,233,764 8,929,928 8,929,928 401,429 401,429 200,000	750,000 3,044,906 3,044,906 41,947,779 41,947,779 1,171,185 1,967,998 1,967,998 525,000 319,024 319,024 1,233,764 1,233,764 11,754,928 11,754,928 821,983 821,983 300,000
					PL10 - School Block Grants - HB 124 PL100 - Guarantee Account Adjustment PL11 - School Facilities Reimbursement PL18 - Biennial Appropriations - Program 09 PL2 - Special Education-Maintain Fiscal Effort PL20 - Federal Grant Award Adj - Program 09 PL201 - K-12 BASE Aid - Present Law ANB Adjust	General Fund	633,561,264 750,000 1,500,649 1,500,649 26,582,635 26,582,635 777,830 777,830 2,495,998 2,495,998 525,000 525,000 319,024 319,024 1,233,764 1,233,764 8,929,928 8,929,928 401,429 401,429 200,000	750,000 3,044,906 3,044,906 41,947,779 41,947,779 1,171,185 1,967,998 1,967,998 525,000 525,000 319,024 319,024 1,233,764 1,233,764 11,754,928 11,754,928 821,983 821,983 300,000 300,000
			STATE LEV	VEL AC	PL1 - K-12 BASE Aid - Present Law PL10 - School Block Grants - HB 124 PL100 - Guarantee Account Adjustment PL11 - School Facilities Reimbursement PL18 - Biennial Appropriations - Program 09 PL2 - Special Education-Maintain Fiscal Effort PL20 - Federal Grant Award Adj - Program 09 PL201 - K-12 BASE Aid - Present Law ANB Adjust PL4 - Pupil Transportation - PL	General Fund	633,561,264 750,000 1,500,649 1,500,649 26,582,635 26,582,635 777,830 777,830 2,495,998 2,495,998 525,000 525,000 319,024 319,024 1,233,764 1,233,764 8,929,928 8,929,928 401,429 401,429 200,000 200,000	750,000 3,044,906 3,044,906 41,947,779 41,947,779 1,171,185 1,967,998 1,967,998 525,000 525,000 319,024 319,024 1,233,764 1,233,764 1,233,764 11,754,928 821,983 821,983 300,000 300,000

Section Agend	cy Program	ОТО	DP Name	Fund Type	FY 2010	FY 2011
		Ongoir			24,837,311	25,189,803
			Adjusted Base	- · · · ·	24,159,167	24,227,986
				Federal Fund General Fund	14,198,102 9,752,953	14,221,854 9,797,964
				State Special Fund	208,112	208,168
			NIDOS Our land Assessment		(005.000)	(005 000)
			NP26 - Student Assessment	General Fund	(325,000) (325,000)	(325,000) (325,000)
				Ocheran una	(323,000)	(323,000)
			NP6101 - Fixed Cost Workers Comp Management Program Allocat		6,901	5,984
				General Fund	6,901	5,984
			NP8101 - Increasing 4% Vacancy Savings to 7%		(308,209)	(309,141)
				Federal Fund	(165,931)	(166,373)
				General Fund	(137,571)	(138,044)
				State Special Fund	(4,707)	(4,724)
			PL14 - Traffic Education Budget Adjustment		12,000	12,000
				State Special Fund	12,000	12,000
			PL15 - Indirect Cost of Base Adjustments		147,144	156,781
				Federal Fund	68,672	72,014
				General Fund	78,382	84,670
				State Special Fund	90	97
			PL19 - Federal Grant Award Adjustments - Program 06		1,123,377	1,387,784
				Federal Fund	1,123,377	1,387,784
			PL7 - Audiological Services		21 002	22 /95
			PL7 - Audiological Services	General Fund	21,998 21,998	33,485 33,485
					,	
			PL7101 - Fuel Inflation Reduction	Follow 15	(67)	(76)
				Federal Fund General Fund	(7) (60)	(7) (69)
				Ocheran una	(00)	(03)
School	I for the Deaf				6,297,118	6,265,856
	ADMINIST	Ongoir	PROGRAM		489,267 489,267	450,924 450,924
		<u> </u>	Adjusted Base		495,634	457,837
				General Fund	491,883	453,898
				State Special Fund	3,751	3,939
			NP6101 - Fixed Cost Workers Comp Mgmt Program Allocation		3,888	3,371
				General Fund	3,888	3,371
			NP8101 - Increasing 4% Vacancy Savings to 7%		(10.255)	(10,284)
			NFOTOT - Increasing 47% Vacancy Savings to 7 %	General Fund	(10,255) (10,255)	(10,284) (10,284)
				Johnston Turio	(10,200)	(10,201)
	EDUCATIO				3,984,903	3,987,886
		Ongoir	ng Adjusted Base		3,984,903 4,005,219	3,987,886 4,008,127
			Tall pasted Date	Federal Fund	63,813	63,813
				General Fund	3,610,865	3,599,322
				State Special Fund	330,541	344,992
			NP4 - Tuition Authority Increase		67,797	67,797
				State Special Fund	67,797	67,797
			NP8101 - Increasing 4% Vacancy Savings to 7%		(111,809)	(111,849)
			5.51 morodoning 476 radancy durings to 176	General Fund	(111,809)	(111,849)
			PL2 - Extracurricular Compensation	Onner I For t	26,938	26,938
				General Fund	26,938	26,938
			PL3 - Motor Pool Lease Vehicle		8,299	8,425
				General Fund	8,299	8,425
			PL7101 - Fuel Inflation Reduction		(77)	(88)
				General Fund	(73)	(83)
				State Special Fund	(4)	(5)
			PL8 - Pgm 04 Correct Duplicate Budget Entry		(11,464)	(11,464)
			. 25 . g or contour pupiloute pauget Littly	General Fund	(11,464)	(11,464)
		:				
	GENERAL				534,654	534,441 534,441
		Ongoir	ng Adjusted Base		534,654 585,276	534,441 585,231
			•	General Fund	585,276	585,231
			NID0404 Ingressing 49/ Version Continue to 70/		(E 070)	/F 400)
			NP8101 - Increasing 4% Vacancy Savings to 7%	General Fund	(5,072) (5,072)	(5,103) (5,103)
				Jo. Join Land	(0,012)	(5,105)

Section	Agency	Program	ОТО	DP Name	Fund Type	FY 2010	FY 2011
		_		PL1 - Energy Conservation Bonds		(7,000)	(7,000)
					General Fund	(7,000)	(7,000)
				PL2 - Operating Cost Reduction - Lease Vehicle		(1,757)	(1,757)
					General Fund	(1,757)	(1,757)
				PL7101 - Fuel Inflation Reduction		(921)	(1,058)
					General Fund	(921)	(1,058)
				PL8 - Pgm 02 Correct Duplicate Budget Entry		(35,872)	(35,872)
					General Fund	(35,872)	(35,872)
		STUDENT	SERVIC	ES		1,288,294	1,292,605
			Ongoir	ng		1,288,294	1,292,605
				Adjusted Base		1,326,301	1,330,721
					Federal Fund	19,160	19,160
					General Fund	1,307,141	1,311,561
				NP8101 - Increasing 4% Vacancy Savings to 7%		(38,007)	(38,116)
l					General Fund	(38,007)	(38,116)